

Dear Sir\Madam:

I have been directed by His Worship the Mayor to summon you to a Committee of the Whole Meeting of the Corner Brook City Council, to be held on May 1, 2023 2084. City Hall Council Chambers.

		CITY CLERK
Page		
	1	CALL MEETING TO ORDER
	2	APPROVALS
		2.1 Approval of Agenda
3 - 6		2.2 Approval of Minutes- Regular Meeting April 17, 2023
	3	BUSINESS ARISING FROM MINUTES
		3.1 Business Arising From Minutes
	4	CORRESPONDENCE/PROCLAMATIONS/PETITIONS/
7 - 12		4.1 Proclamations and Events
13 - 14		4.2 Council Meeting Schedule
	5	PROTECTIVE SERVICES REPORTS
15 - 17		5.1 Protective Services Statistics for month of March 2023
19 - 20		5.2 ATV Season Begins May 15th, 2023
21 - 22		5.3 CBFD Aerial Replacement – Ladder 9
	6	PUBLIC WORKS, WATER & WASTEWATER REPORTS
23 - 24		6.1 2023 Public Works Winter Summary To April 24, 2023
25 - 27		6.2 Water and Wastewater Work Summary March 21st to April 24th, 2023
	7	DEVELOPMENT PLANNING & COMMUNITY SERVICES REPORT
29 - 33		7.1 Development, Planning and Community Services
	8	CAPITAL WORKS AND ENGINEERING REPORT

Page			
35 - 40		8.1	Capital Project and Engineering Committee Updates
	9	FINA	NCE & ADMINISTRATION REPORT
41 - 77		9.1	Finance & Administration Update - March
	10	RECI	REATION SERVICES REPORT
79 - 84		10.1	Recreation and Tourism Update
	11	COM	MITTEE UPDATES
85 - 86		11.1	Accessibility and Inclusiveness Committee Meeting
	12	COU	NCIL DECISIONS
87 - 91		12.1	FCM-Table Officers Nomination
93 - 99		12.2	Asphalt Patching 2023-09
101 - 102		12.3	Land Acknowledgement
	13	ADJC	DURNMENT

MINUTES OF A REGULAR MEETING OF THE COUNCIL OF THE CITY OF CORNER BROOK COUNCIL CHAMBERS, CITY HALL MONDAY, 17 APRIL, 2023 AT 7:00 PM

PRESENT:

Mayor J. Parsons

Deputy L. Chaisson T. Flynn, Director of Protective Services

Mayor

S. Maistry, Director of Finance and Administration

Councillors: P. Gill D. Burden, Director of Public Works Water and

V. Granter Wastewater

B. Griffin K, Patten, Director of Recreation Services

P. Keeping J. Smith, Acting City Clerk

C. Pender J. Alexander, Sergeant-At-Arms

Absent with regrets: R. Cumby, City Manager and D. Charters, Director of Community Services, Engineering, Development and Planning

23-36 Approval of Agenda

On motion by Councillor V. Granter, seconded by Deputy Mayor L. Chaisson, it is **RESOLVED** to approve the agenda as circulated. **MOTION CARRIED.**

23-37 Approval of Minutes- Committee of the Whole March 27, 2023

On motion by Councillor C. Pender, seconded by Councillor P. Gill, it is **RESOLVED** to approve the Minutes of the Committee of the Whole Meeting of March 27, 2023. **MOTION CARRIED.**

23-38 **Business Arising From Minutes**

No items were brought forward.

23-39 Proclamations and Events

The Mayor announced that the following proclamations were recognized:

April was declared Parkinson's Awareness Month 2023.

23-40 Municipal Awareness Week 2023

The Mayor announced that this year's Municipal Awareness Week will be from May 8th - 12th and staff are working on an a public event on May 10th, 2023 from 10am - 3pm at the Curling Club/Civic Centre Parking lot. More details to come!

23-41 Sale of Trackless Sidewalk Blower

Councillor P. Gill declared a conflict of interest and abstained from discussion and voting on this item.

On motion by Deputy Mayor L. Chaisson, seconded by Councillor B. Griffin, it is **RESOLVED** to approve the attached Purchase & Sale Agreement for Unit 127-16 to Memorial University for a total of \$45,000 plus HST. **MOTION CARRIED**.

23-42 <u>Deep Gulch Brook Culvert Replacement</u>

On motion by Councillor C. Pender, seconded by Councillor P. Gill, it is **RESOLVED** that the Corner Brook City Council accept the proposal from R.V. Anderson Associates Limited in the amount of \$172,542.55 (HST Included) for consulting services related to the Deep Gulch Brook Culvert Replacement. **MOTION CARRIED.**

23-43 Supply of Hanging Flower Baskets 2023-04

On motion by Councillor P. Keeping, seconded by Councillor P. Gill, it is **RESOLVED** that Corner Brook City Council award the three-year contract to K&D Commercial Maintenance Ltd. for the amount of \$6,309.19 per year (HST included) for the supply of hanging flower baskets. **MOTION CARRIED.**

23-44 <u>Standing Offer – Supply of Asphalt, Concrete, and Granular Material</u> 2023-05

Councillor V. Granter identified that he may be in a conflict of interest and requested a vote to determine whether he was in conflict. He stated although he does not work for any of the contractors who submitted a tender, he does work in the industry.

On motion by Deputy Mayor L. Chaisson, seconded by Councillor P. Gill, it is **RESOLVED** that Councillor V. Granter is not in conflict on this item. **MOTION CARRIED.** [Mayor J. Parsons and Councillor B. Griffin voted against the motion).

On motion by Deputy Mayor L. Chaisson, seconded by Councillor P. Gill, it is **RESOLVED** that Corner Brook City Council accept staff's recommendation to accept the quotations for the Supply of Asphalt, Concrete, and Granular Material as stated in the attached table for the period of June 1st, 2023 to May 31st, 2026 on a standing offer basis. **MOTION CARRIED.**

23-45 <u>Electrical Service/Maintenance for Buildings - 2023-02</u>

On motion by Councillor C. Pender, seconded by Councillor V. Granter, it is **RESOLVED** that the City of Corner Brook Council approve the Tender bid from Best Coast Electrical in the amount of \$28,175.00 (HST included) per annum, for the Electrical Service/Maintenance for Buildings, two-year contract. **MOTION CARRIED.**

23-46 Electrical Service/Maintenance for Equipment 2023-03

On motion by Councillor P. Gill, seconded by Councillor V. Granter, it is **RESOLVED** that the City of Corner Brook Council approve the Tender bid from Best Coast Electrical in the amount of \$28,336.00 (HST included) per annum, for the Electrical Service/Maintenance for Equipment 2023-03, two-year contract. **MOTION CARRIED.**

23-47 Fleet Management 2023

On motion by Councillor V. Granter, seconded by Councillor P. Gill, it is **RESOLVED** that Corner Brook City Council accept staff's recommendation to authorize the award of a corporate leased ownership, maintenance, and management program to the Enterprise Fleet Management Leasing Program; and that Council authorize a 5 year transition plan for procurement and disposition of light fleet vehicles; and that Council authorize Staff to proceed with Year 1 procurement of 16 light fleet vehicles. **MOTION CARRIED.**

23-48 CB Recreation Centre - Change Order # 31 Amendment Councillor P. Gill declared a conflict of interest and abstained from discussion and voting on this item.

On motion by Councillor B. Griffin, seconded by Councillor P. Keeping, it is **RESOLVED** that the Council of the City of Corner Brook approve the amended Change Order No. 31 between the City of Corner Brook and Pomerleau Inc. for an increase of \$281,241.09 (HST included) for the Corner Brook Regional Recreation Center.

There was unanimous consent to amend the motion as follows:

On motion by Councillor B. Griffin, seconded by Councillor P. Keeping, it is **RESOLVED** that the Council of the City of Corner Brook approve the amended Change Order No. 31 between the City of Corner Brook and Pomerleau Inc. **to** an increase of \$281,241.09 (HST included) for the Corner Brook Regional Recreation Center. **MOTION CARRIED.**

23-49 Regional Recreation Center - Change Order #34

Councillor P. Gill declared a conflict of interest and abstained from discussion and voting on this item.

On motion by Councillor B. Griffin, seconded by Councillor V. Granter, it is **RESOLVED** that the City of Corner Brook Council approve Change Order No. 34 between the City of Corner Brook and Pomerleau Inc. for the increase of \$121,913.89 (HST included) for the Corner Brook Regional Recreation Center. **MOTION CARRIED.**

23-50 Accounts Receivable Write Off

On motion by Councillor P. Gill, seconded by Deputy Mayor L. Chaisson, it is **RESOLVED** to approve the write off of \$ 71,517.97 for the 24 accounts provided in the attached list. **MOTION CARRIED**.

23-51 <u>Virtual Meeting Attendance for Council</u>

Deputy Mayor L. Chaisson provided an update regarding staff's investigation of options to make virtual attendance available for Council at public Council meetings. It was noted that a proposed Council Meeting Schedule will be coming forward at the next Council Meeting.

23-52 Assisting the Immigration of a Ukrainian Firefighter

On motion by Councillor V. Granter, seconded by Councillor C. Pender, it is **RESOLVED** to provide employment to the Ukrainian Firefighter under the NL Jobs program where the province would contribute 60% of the firefighter's pay and the City pay the balance of 40% for a 28-week term and all other terms as presented.

23-53 New Program for Women Entrepreneurs - Assistance to Women Entrepreneurs of Small or Medium Enterprises (AWESOME)

On motion by Councillor P. Keeping, seconded by Councillor P. Gill, it is **RESOLVED** that the Council of the City of Corner Brook support the implementation of the new business program Assisting Women Entrepreneurs of Small or Medium Enterprises (AWESOME) that will provide targeted assistance to businesses run by Women Entrepreneurs in the City of Corner Brook. **MOTION CARRIED.**

23-54 <u>Discretionary Use - 15 Tudor Street - Hair Salon</u>

On motion by Councillor B. Griffin, seconded by Councillor P. Gill, it is **RESOLVED** that the Council of the City of Corner Brook approve the application to operate a home based business (hair salon) at 15 Tudor Street in accordance with Regulation 11 - Discretionary Powers of Authority. **MOTION CARRIED.**

ADJOURNMENT The meeting adjourned at 8:19 p.m.	
City Clerk	Mayor



Subject: Proclamations and Events

To: Jessica Smith

Meeting: Committee of the Whole - 01 May 2023

Department: City Manager

Staff Contact: Gloria Manning, Administrative Assistant to the City Manager

Topic Overview: The City of Corner Brook routinely receives requests from various

organizations to recognize significant days, weeks, and months.

Attachments: Huntingtons Disease Proclaimation 2023

Heart Failure Awareness Week 2023

MHW 2023 Proclamation

Towns Proclamation MAW 2023

BACKGROUND INFORMATION:

The City of Corner Brook would like to recognize the following proclamations and events in the City of Corner Brook:

- May was declared as Huntington Disease Awareness Month.- Huntington disease (HD) is a hereditary, neurodegenerative illness with physical, cognitive and emotional symptoms affecting 1 in every 7,000 Canadians for which there is no cure. Huntington Society of Canada aims to maximize the quality of life of people living with HD by delivering support services, enabling others to understand the disease, and supporting further breakthroughs in research to find treatments that address the root cause of HD.
- May 1 7 was declared Heart Failure Awareness week Over 750,000 people of all ages in Canada are living
 with heart failure. People with heart failure experience debilitating symptoms such as shortness of breath, swelling
 and exhaustion and people who care for those with heart failure are often overwhelmed and stressed. This is an
 opportunity to raise awareness of the causes of heart failure and the impact it has on individuals living with heart
 failure and on their caregivers.
- May 1 7 was declared Mental Health Week. CMHA Mental Health Week promotes mental health awareness through education campaigns, activities and events held across Newfoundland and Labrador. Increased awareness and understanding of mental health will promote the use of mental health services and supports and ensure Canadians with mental health-related illnesses are afforded the opportunity to recover.
- May 8-12 was declared Municipal Awareness week dedicated mayors, councilors, and staff are essential for the effective governance of their municipalities. Municipal Awareness Week is to recognize the vital role of municipal government and to recognize all the efforts that support it.

Administrative Assistant to the C Manager	ity Approved - 26 Apr 202
City Manager	-



"HUNTINGTON DISEASE AWARENESS MONTH"

WHEREASHuntington disease (HD) is a hereditary, neurodegenerative illness with physical, cognitive and emotional symptoms for which there is no cure; and

WHEREAS one in every 7,000 Canadians has HD and approximately one in every

5,500 is at-risk for developing the disease. Many more are touched by HD as

a caregiver, family member, or friend; and

WHEREAS HD causes cells in specific parts of the brain to die. The disease leads to

incapacitation and, eventually, death. It is likened to experiencing the

symptoms of Alzheimer's disease, Parkinson's disease, and schizophrenia all in one

disease; and

WHEREAS Huntington disease Awareness Month reflects the Huntington Society of Canada's

(HSC) mission, which is to aspire to a world free from HD. HSC celebrates the resilience and hope demonstrated by the HD community. HSC aims to maximize the quality of life of people living with HD by delivering support services; enabling others to understand the disease; and supporting further breakthroughs in research to find treatments that

address the root cause of HD; and

WHEREAS HSC works with health and social services professionals to enable them to better serve

people living with HD; and

WHEREAS HSC is a respected leader in the worldwide effort to end Huntington disease. HSC is the

only national health charity dedicated to providing help and hope for families dealing

with HD across Canada.

NOW, THEREFORE I do hereby proclaim the month of May 2023 as "HUNTINGTON DISEASE

AWARENESS MONTH" in the City of Corner Brook

Signed at City Hall, Corner Brook, NL on this day of May 2023.

Jim Parsons, Mayor City of Corner Brook

20 Erb St. W. ● Suite 801 ● Waterloo, ON N2L 1T2 519-749-7063 ● www.huntingtonsociety.ca ● info@huntingtonsociety.ca



PROCLAMATION, HEART FAILURE AWARENESS WEEK, 2023

WHEREAS, over 750,000 people of all ages in Canada are living with heart failure, and

heart failure is expected to cost the Canadian economy \$2.8 billion per

year by 2030, and

WHEREAS, people with heart failure experience debilitating symptoms such as

shortness of breath, swelling and exhaustion and people who care for those with heart failure are often overwhelmed and stressed, and

WHEREAS, the Canadian Heart Failure Society is an organization of volunteer

cardiovascular professionals and patients who work hard to improve care for patients with heart failure in close collaboration with the Heart & Stroke Foundation of Canada, the Canadian Cardiovascular Society,

the Canadian Council of Cardiovascular Nurses, the Canadian Association of Cardiovascular Prevention and Rehabilitation, the HeartLife Foundation, and the Quebec Heart Failure Society, and

WHEREAS, initiated by the Canadian Heart Failure Society and its partner

organizations, Canadian Heart Failure Awareness Week is now celebrated across Canada to improve awareness of and education on

heart failure, and

WHEREAS, Heart Failure Awareness Week is an opportunity to raise awareness of

the causes of heart failure and the impact it has on individuals living

with heart failure and on their caregivers;

NOW THEREFORE BE IT RESOLVED THAT I, Mayor Jim Parsons, City of Corner Brook, hereby proclaim the week of May 1st – 7th, 2023, as HEART FAILURE AWARENESS WEEK.

Mayor Jim Parsons, City of Corner Brook	
Data	



Association canadienne pour la santé mentale Terre-Neuve et Labrador

PROCLAMATION, MENTAL HEALTH WEEK, 2023

WHEREAS, CMHA Mental Health Week promotes mental health awareness

through education campaigns, activities, and events held across Newfoundland and Labrador and offers practical ways to maintain and improve mental health and support recovery from mental health

problems and illnesses

WHEREAS, the Canadian Mental Health Association encourages everyone to

share their story by using hashtags #MyStory & #MentalHealthWeek to shine a light on your personal journey, a program you offer, and

how your community supports the mental health of others.

WHEREAS, increased awareness and understanding of mental health will

promote the use of mental health services and supports and ensure Canadians with mental health-related illnesses are

afforded the opportunity to recover

WHEREAS, the Canadian Mental Health Association actively supports and

encourages good mental health in all aspects of our lives, during

CMHA Mental Health Week and throughout the year

NOW THEREFORE BE IT RESOLVED THAT I, Mayor Jim Parsons, City of Corner Brook, hereby proclaim the week of May 1st – 7th, 2023, as CMHA MENTAL HEALTH WEEK. I encourage all citizens to join me and share your story by using hashtags #MyStory & #MentalHealthWeek to shine a light on your personal journey, a program you offer, and how your community supports the mental health of others.

Mayor Jim Parsons, City of Corner Brook

Date

#MyStory & #MentalHealthWeek to shine a light on your personal journey, a program you offer, how your community supports the mental health of others

May 2023

Proclamation

Municipal Awareness Week May 8-12, 2023

Whereas municipal government is responsible for the provision of services that

enhance the quality of life of its citizens, and

Whereas dedicated mayors, councillors, and staff are essential for the effective

governance of their municipalities, and

Whereas collaboration, partnerships and citizen involvement are essential for

active, sustainable and vibrant communities; and

Whereas it is fitting and proper to recognize and encourage the contribution of

all who work diligently for the improvement of our municipalities.

Therefore Be It Proclaimed

That May 8-12, 2023, be known as Municipal Awareness Week in municipalities of Newfoundland and Labrador in recognition of the vital role of municipal government and in recognition of all those efforts that

support it.



The Honourable Krista Lynn Howell

MINISTER OF MUNICIPAL AND PROVINCIAL AFFAIRS



Councillor Amy Coady

PRESIDENT OF MUNICIPALITIES NEWFOUNDLAND AND LABRADOR



Mr. Brian Hudson

PRESIDENT OF PROFESSIONAL MUNICIPAL ADMINISTRATORS

I hereby declare May 8-12, 2023, Municipal Awareness Week

in the City/Town of _____

Mayor



Subject: Council Meeting Schedule

To: Rodney Cumby

Meeting: Committee of the Whole - 01 May 2023

Department: City Manager

Staff Contact: Jessica Smith, Legislative Assistant

Topic Overview: The Council Meeting Schedule for July to December 2023 is below.

BACKGROUND INFORMATION:

Section 31 of the City of the Corner Brook Act requires that Council meet at least once a month for the dispatch of general business. Council meetings are in the form of a Regular Meeting and a Committee of the Whole Meeting, both of which are public meetings. A confirmed schedule will allow for improved communication to staff, council, the public and the media. The following is the proposed Council Meeting schedule for the period of July to December 2023, however the schedule is subject to change:

Council Meeting Meeting Type Regular Meeting July 17, 2023 Committee of the Whole August 21, 2023 September 11, 2023 Regular Meeting Committee of the Whole September 25, 2023 Regular Meeting October 16, 2023 Committee of the Whole October 30, 2023 November 20, 2023 Regular Meeting Regular Meeting December 4, 2023 (Budget) Committee of the Whole December 11, 2023

Please note that as discussed at the previous Regular Meeting of April 17th, meetings scheduled for July and August will be held at 4:30 p.m. All other meetings will be held at 7pm.

Meeting cancellation: It has been advised that there are three members of council who are unable to attend the meeting on May 29th, therefore, the Committee of the Whole Meeting scheduled on May 29, 2023 is cancelled.

GOVERNANCE IMPLICATIONS:

Legislation
City of Corner Brook Act
31

Administrative Assistant to the City Approved - 28 Apr 2023 Manager

City Manager



Subject: Protective Services Statistics for month of March 2023

To: Rodney Cumby

Meeting: Committee of the Whole - 01 May 2023

Department: Protective Services

Staff Contact: Todd Flynn, Director of Protective Services

Topic Overview: To inform the residents of Corner Brook of the work that is being done by the

Protective Services Department.

BACKGROUND INFORMATION:

On a monthly basis Protective Services compiles its statistics to report them out to council and residents.

1. MUNICIPAL ENFORCEMENT

Our Municipal Enforcement Officers received 65 calls for services including as follows:

By-law Enforcement:

- 2 Abandoned Vehicle
- 7 Untidy Property
- 4 Illegal Parking
- 3 Uncovered Garbage
- 1 Littering
- 1 Mobile Vending Permit
- 4 Assistance (Assisting Residents with issues where no Regulations exist but we can assist in some way)
- 1 Impeding Snow Clearing
- 3 Document Service
- 1 Rat
- 9 Parking Meter Malfunction
- Various other routine complaints

Taxi Regulation:

- 13 Taxi Driver Permits
- 5 Taxi Vehicle Permits

Animal Control:

Received 9 calls for Service were received that included:

- 7 Roaming Animals
- 1 Injured/Dead Animals
- 1 Dog Bite

Parking Enforcement:

128 Parking related violations were issued that included:

- 115 Expired Parking Meters
- 2 No Parking
- 1 Side walk
- 1 Unattended Vehicle
- 9 Other violations which included No Stopping, Sidewalk etc.

2. CORNER BROOK FIRE DEPARTMENT

The CBFD received 32 calls for service that included:

Incidents	Type of Call
3	Structure Fire Residential
8	Residential Alarm – Smoke Visible
2	Residential Alarm – CO /Odor
11	Commercial Alarms
0	Emergency Medical Call
3	Chimney Fire
3	Vehicle Fire
0	MVC – Injury/Entrapment
0	MVC – No injury/no entrapment/no fuel spill
1	Non-emergency – lift assist
1	Emergency call – wire down

The CBFD Fire Prevention Inspector conducted:

- 46 Commercial Inspections
- 2 Home Oxygen Inspections
- 1 Public Education Session

3. PUBLIC SAFETY ANSWERING POINT (PSAP)
The total volume of calls received by the Corner Brook PSAP for March was 6507. The calls are broken out as follows:

Primary Agency	Number of Transferred Calls
Police	962
Ambulance	1,814
Fire	174
Crisis	11
RoCP	7
Northern 911	2
Total	2,970

Volume of Non-Transferred 911 Calls: 3537

City Manager	



Subject: ATV Season is starting on May 15th, 2023

To: Rodney Cumby

Meeting: Committee of the Whole - 01 May 2023

Department: Protective Services

Staff Contact: Todd Flynn, Director of Protective Services **Topic Overview:** ATV Season is starting on May 15th, 2023

BACKGROUND INFORMATION:

In accordance with the Corner Brook Recreational Vehicle Regulations 2022, the ATV season opens May 15th 2023 for all designated ATV routes in Corner Brook.

Notes for Residents:

- 1. Season is starting May 15th, 2023.
- 2. The 2021-22 "Deviated Route" permits which are "Yellow" in colour are good until June 14th, 2023, after which a 2023 permit will be required.
- 3. 2023 Permits can be applied for on the City website starting May 15th, 2023.
- 4. The City will be charging a \$20.00 administration and processing fee for its 2023 permits.
- 5. The City continues to work on Lewin Parkway and Northshore Highway access.
- 6. We remind all ATV operators to drive safely and remain within the guidelines set forth by the CB Recreational Vehicle Regulations and the NL Off-Road Vehicle Act and Regulations.

GOVERNANCE IMPLICATIONS:

Bylaw/Regulations

City of Corner Brook Development Regulations

NL Off-Road Vehicles Act, NL DOT Policy for Highway Access Management

RECOMMENDATION:

Staff are working on an upgrade to the ATV permitting system which will be completed prior to the May 15th season opening. To better accommodate residents who wish to drive on the May 15th and shortly thereafter, staff are recommending that 2021-22 ATV operator permits remain valid for up to 30 days to allow for processing of the 2023 permits.

ALTERNATIVE IMPLICATIONS:

Options:

- 1. Continue program as noted above;
- 2. Cancel requirement for 2023 permits;

3. Council provide further direction or different direction on this program.

Director of Protective Services
Administrative Assistant to the City
Manager

Approved - 27 Apr 2023 Approved - 27 Apr 2023

City Manager



Subject: CBFD Aerial Replacement – Ladder 9

To: Rodney Cumby

Meeting: Committee of the Whole - 01 May 2023

Department: Protective Services

Staff Contact: Todd Flynn, Director of Protective Services

Topic Overview: Corner Brook Fire Department's Aerial Apparatus replacement.

BACKGROUND INFORMATION:

The following is an update on Protective Services' plan to replace the CBFD's Aerial Truck, Ladder 9:

Corner Brook Fire Department is working through the process to replace its deteriorated Aerial Fire Truck. Funding has already been received from the province, enabling the purchase to occur expediently. We are able to purchase this truck through the CANOE purchasing program thus increasing the efficiencies of the tendering process and expediting the acquisition. Final discussions are underway to review the requirements with a CANOE supplier and we hope to issue the PO in the coming days.

This truck will be a little smaller, yet more versatile, than our current ladder truck, and will be used as a front run apparatus.

As stated the funding for this apparatus has been received and is ready for acquisition procedure.

GOVERNANCE IMPLICATIONS:

Legislation

Public Procurement Act

ENVIRONMENTAL IMPLICATIONS:

Wherever possible and reasonable, product specifications will factor environmental considerations.

Director of Protective Services Approved - 27 Apr 2023 Administrative Assistant to the City Approved - 27 Apr 2023 Manager

City Manager



Subject: 2023 Public Works Winter Summary To April 24, 2023

To: Rodney Cumby

Meeting: Committee of the Whole - 01 May 2023

Department: Public Works

Staff Contact: Donny Burden, Director of Public Works, Water and Wastewater

Topic Overview: 2023 Public Works Winter Summary To April 24, 2023

BACKGROUND INFORMATION:

Public Works

Snow Clearing:

- Snow clearing: Ceased on April 14, 2023. Staff requirements for night and evening shift were reduced to "spring" staffing levels. Night shift was reduced from 8 to 4 employees. Evening shft reduced from 3 to 1.
- Salt and Sand: Existing salt and sand stockpiles to be surveyed in coming weeks to confirm the amount required to be ordered for winter 2024.
- **Spring Clean up:** Initial clean up started the week of April 17th. Focus has been clean up in the down town core with equipment moving out to mains and then secondary residential streets. Streets with steeper grades will be priority.
- Equipment for clean up:
 - a. Two street sweepers: These units will be active 24 hours a day 5 days a week.
 - b. **Two skidsteer units:** These units will also beused on day and night shifts. These units will be outfitted with either an open broom or an enclosed pick up broom.
- Wash Down of Downtown Sidewalks: This work consist of using city equipment to pressure
 wash down the sidewalks and pick up sand and litter. This work usually occurs mid May as
 night time temperatures are warmer. Cold temperatures will cause flash freezing of sidewalks
 that were washed and still wet. Timelines on this activity are totally weather driven. Work
 usually takes 4 weeks to complete.

- Clean up of green spaces: Crews have been assigned to clean up green spaces, ie Majestic Lawn, Margret Bowater Park. Work consists of raking and picking up litter. This work will expand to other areas in the coming weeks.
- Parks & Recreation: Preliminary inspections of playgrounds have begun. Repairs to bleachers at Jubilee Field is under way.
- Review of Complaints: Every spring, complaints that were received are reviewed and
 prioritized by staff for repairs. Lists are generated based on complaints and issues identified by
 staff. Lists are created for such things as curbs and sidewalks, snowplow damages to lawns,
 damaged manholes, etc.
 - Service Requests from April 1st to 24th:
 - 109 calls received.
 - Top three categories of requests:
 - 25 Lawn Damage
 - 22 Curb Repair
 - 18 Potholes
- Reclaimer: Crews completed repairs to rough section at intersection of Corporal Pinksen and Grenfell Drive. Section was milled and then patched with recycled asphalt. Potholes here filled on various streets throughout the city.
- **Deadline to Report Lawn Damage:**Please call 709-637-1666 to report snow clearing damage to lawns by May 26. As in the past, homeowners will have the option to complete the repairs themselves and be reimbursed or to have the work completed by a contractor hired by the City. As people call in, letters will be sent out that explain the options and reimbursement rates.

Director of Public Works, Water and Wastewater	d Approved - 25 Apr 2023
Administrative Assistant to the City Manager	Approved - 25 Apr 2023
City Manager	



Subject: Water and Wastewater Work Summary March 21st to April 24th, 2023

To: Rodney Cumby

Meeting: Committee of the Whole - 01 May 2023

Department: Water and Sewer

Staff Contact: Donny Burden, Director of Public Works, Water and Wastewater

Topic Overview: Water and Wastewater Work Summary March 21st to April 24th, 2023

BACKGROUND INFORMATION:

1. Water & Wastewater Complaints Clean Water Lines 5 Curb Stop Repair 5 Locate Curb Stop 6 Maintain Hydrants & Valves 1 Noise on Line 1 Request for Water Shut Off and/or On 11 Scada System Alarms 15 4 Sewer Backup 1 Resident Inquiries Water Leaks 5 Total 54

2. Water & Wastewater Media Releases

Emergency Water Outage 2

Road Closure 2

Total 4

Water & Wastewater Recoverable Works

Request to Turn Water On & Off 4

Request to Turn Water On 2

Total 6

Total \$2,067.84

4.	Water & Wastewater Repairs	
	Curb stop Repairs	1
	Water Service Leaks	1
	Total	2

Additional Maintenance

3.

- Trout Pond Chlorination Station installed new flow meter.
- Station Rd. Wastewater Lift Station pump # 2 failed. Pump removed and sent to Western Pump for service.
- Cobb Lane Wastewater Lift Station replaced # 2 mechanical float. Float failed.
- Winter 2023 completed 3 rounds of hydrants snow clearing.
- Leak Detection (Ongoing) Curling area, Eastside and Westside area. Discovered three service lateral leaks. The leak on the Westside is now repaired and the two remaining leaks will be repaired in the next couple of weeks.
- Barrett's Rd. Pressure Reducing Station rebuilt pressure reducing valve.
- Pressure Reducing Stations completed annual operational check on 4 stations.

6. Upcoming Maintenance

- Upgrade Scada system at Work Depot.
- Complete annual operational check on pressure reducing stations (13 stations remaining).
- Annual Maintenance Programs hydrants maintenance, watermain flushing, & sanitary sewer flushing.

Water Treatment Plant Maintenance Summary March 2023

Overview

- The raw water quality was stable throughout the month.PH and alkalinity did fluctuate with the daily freeze thaw cycle, but overall organic loading was stable with little increase or decrease from melting snow. Raw water temperature has started to slightly increase by 1-1.5 degrees, but not significant enough to effect the process.
- The City water usage dropped by an average of 2 million litres/day. The reduction in city usage is a result of water leaks that were repaired in the city. This drop in demand has taken a big load off the plant process and improved efficiency.

1. Maintenance

- On March 7, the Building Fire Alarm System was activated. The Alarm was caused by a faulty pull station that caused a fault in the alarm system. The faulty pull station was replaced and no further issues have occurred.
- Installed degassing chamber on filtered water UVT analyzer.
- Completed full service on UV #2. Replaced lamps, sleeves & sensors.
- Completed installation of the new hot water supply for the soda ash system. Commissioning of system underway.
- Cleaned soda ash batching tank and piping system.
- Repaired UVT analyzer. Discovered faulty cable.

2. Upcoming Maintenance

- Upgrade security camera system
- Clean up grounds around Treatment Plant.
- Clean pipe raceway in basement.
- Install new coagulant dosing pump #1.Pump is approximately 8 years old.
- Cleaning of orthophosphate room and equipment.

City Manager	



Subject: Development, Planning and Community Services

To: Rodney Cumby

Meeting: Committee of the Whole - 01 May 2023

Department: Development and Planning

Staff Contact: Darren Charters, Director of Community, Engineering, Development &

Planning

Topic Overview: This report is intended to serve as an update to Council and the public

regarding the various Development, Planning and Community Services. The

current project updates are as follows:

BACKGROUND INFORMATION:

Development and Planning

4 St. Marks Ave (Fillatre's Funeral Home)

Drawings Received for New Extension and Renovations

43 Lundrigan Drive (Warehouse)

Permit Issued for new warehouse building

27 Union Street (Tin Man New Location)

Permit Issued for interior Renovation

430 Griffin Drive (Barry Seafood – Seafood Storage Building)

Permit Issued

10 Main Street (New Office Space)

Permit Issued

22 University Drive (New Rec Centre)

- Permit Issued for Civil, Structural and Exterior Envelope
- Final interior permits will be issued in the next few weeks

167 Country Rd (Crematorium)

- Permit Issued for Site Development
- Has been appealed to Supreme Court

4a Herald Avenue (Robins Donuts)

- · All permits issued
- Building is currently under construction

3 Herald Avenue (Pyhsio Therapy Business)

- Permit Issued for Interior Fit-up
- Occupancy Inspection pending
- Project nearing completion

18 White Lakes Rd (New Office and Repair Garage – Kenworth Transport)

Interior Fit-up permit issued

101 Healthcare Crescent (CB Acute Care Hospital)

Project Progressing on schedule for completion in Summer to Fall of 2023

106 West Street (Western Star Building – Conversion to Apartment Building)

- Construction will restart again in March/April Interior demolition underway
- Permit issued for foundation changes/upgrades to accommodate multiple stories
- Permits Issued for Structural Steel

10 Tippings Place (New Industrial Building) – The Rock Counters

Construction Ongoing

1 West Street (Bank of Montreal)

Interior Renovation/Nearing Completion

33 Doves Rd (8 Unit - Apartment Building)

Construction Ongoing

33 Lundrigan Drive (New Self-Storage Building)

Foundation Under Construction

22 Confederation Drive (New Western Motor Sports Location)

Construction Ongoing

24 Murphy Square (Subway Renovation)

Renovation and extension

2 Armstrong Avenue (4 Unit Apartment Building)

- Fire Damage to a portion of this building
- Permit issued to Reconstruct/Repair Building
- Project nearing completion Occupancy Inspection Completed with deficiencies outstanding

1 Mount Bernard Avenue (Sobeys)

- Interior Renovation
- Permits Issued

18 Lundrigan Drive (Helicopter Repair Garage)

Exterior Shell Complete

29 Lundrigan Drive (Tech Construction –Warehouse)

Construction Ongoing

12 Tippings Drive (Warehouse)

- Drawing and building design change
- Building Plans Under review

43 Maple Valley Rd (Canada Post Expansion)

- Permits Issued Construction On-going
- Project Complete

44 Maple Valley Rd (Plaza Mall – The Shoe Company)

- Permits Issued
- Occupancy Inspection pending

14 West Street (Doctors Office above City Pharmacy)

- Drawings Submitted and reviewed
- Awaiting new drawing submission

62 Broadway - New Office Space

- Use Approval Granted
- Waiting on Engineered Drawings

8 Mount Bernard - New Car Detailing Business

- Drawings Submitted
- Permits Issued

Potential New Projects

O'Connell Drive (Self-Storage Building – directly behind the Orange Store)

Development Approval pending

8 Grenfell Drive (Gas Station and Fast Food Restaurant)

Awaiting engineered drawings, construction is expected this year

42 North Shore Highway (Mount Patricia Cemetery)

Cemetery Expansion – Development Approval Granted - Awaiting Drawings

71 Humber Rd - Partially Vacant Building

- Major Renovation proposed
- 6 Unit Apartment Building and 1 Commercial Space
- Project in conceptual stages
- Awaiting Engineered Plans

New IMSP and Development Regulations

- Consultant has submitted the Draft Municipal Plan and Development Regulations for Staff Review.
- Staff review is Complete. Response to be provided back to the Consultant with feedback outlining changes that the City requires.
- Documents have been provided by the consultant and are ready for review by executive staff and council.

Business Development

Façade Appeal Comprehensive Enhancement (FACE) Program

- Three FACE applications for have been approved
- Three Blade Sign application have been approved, one was withdrawn by the applicant
- One Blade Sign application has been declined

- Total amount committed is \$29,928.75, that is 96.5% of the budget for 2023 (\$30,000)
- The budget was reduced to \$30,000 for 2023 from the Standard \$50,000 for all previous years
- Accordingly, the closure of the FACE 2023 program will now be announced

Downtown Business Association (DBA)

- This will be pursued with priority with a plan to have it place in 2023, a discussion paper has been developed
- Discussions are also being held with Downtown's Atlantic Canada and other downtown associations including St. John's

New Program for Women Entrepreneurs

- The Council on 17 April approved the new program for women entrepreneurs
- The guidelines and an application form are being finalized and roll out is expected early May

Sustainable Development

Earth Day 2023 – Repair Café Event

- April 22nd is Earth Day
- Event occurred Thursday, April 27th at Centre for Research and innovation
- In order to get people in the mindset of repair and not throwing out things during bulk pickup
 we are hoping to have a community event where people who repair things will be available to
 answer questions about how to fix things which may otherwise end up at the land fill

Community Clean Up week

- Will be happening May 22- 29
- Reaching out to community groups who would like to engage and participate
- Hoping to get as many people out as possible by offering prizes in each area of town

Administrative Assistant to the City Manager	Approved - 26 Apr 2023
City Manager	



Subject: Capital Project and Engineering Committee Updates

To: Rodney Cumby

Meeting: Committee of the Whole - 01 May 2023

Department: Engineering **Staff Contact:** Erik Neilson,

Topic Overview: This report is intended to serve as an update to Council and the public

regarding the various Capital and Engineering projects being undertaken in the

City. The current project updates are as follows:

BACKGROUND INFORMATION:

Current Projects

Corner Brook Regional Recreation Centre

- Pool masonry wall complete
- Interior masonry (locker room areas) approximately 98% complete.
- Structural steel complete.
- All concrete decking complete on level 2.
- All concrete slabs complete except for pool deck (form-work being installed).
- Steel studs nearly complete; drywall being installed
- Spray on fireproofing complete
- Mechanical and Electrical work ongoing
- Two new stairwells installed
- One section of uni-quad system installed (front)
- Estimated completion early 2024.


Budget Update:

With all current change orders, and anticipated change orders, the project is currently \$2,300 (or 0.01%) over budget. Staff have been working diligently with the contractor and consulting team to find cost saving measures without sacrificing the quality of the new facility. Some of those savings include things such as reducing the amount of tile on the natatorium walls, not replacing the existing gymnasium divider and removing skylights from the fitness centre. Cost savings to date are in the range of \$135,000.

Although staff feel that the project has nearly progressed beyond the unknown conditions stage, further change orders are still possible.

The contractor has also submitted a claim for the increased cost of steel due to inflation. Staff continue to negotiate this item.











Citadel Drive PRV Upgrades

- Mechanical HVAC and electrical very near completion
- Piping installation 95% complete
- Project 80% complete to date

Bell's Brook Culvert Phase 2

- Tender awarded to C.Barnes Excavating for the value of \$860,311.55 HST incl
- Project 75% complete
- Road subgrade being installed April 24th
- Curb, asphalt to be completed by June, 2023

<u>Upcoming Projects</u>

Great Trail Enhancement Phase 1

- Tender closed on January 12th
- Contract awarded to West Coast Excavating and Equipment Co. Ltd
- Contract documents being prepared
- Construction scheduled to start May 23, 2023

O'Connell Drive at Crestview Ave. Pedestrian Crossing Improvements

- Project design has been awarded to Englobe Corp.
- Tender awarded to ECO Contracting Ltd March 14, 2023

• Project schedule will be finalized when traffic signal equipment delivery is confirmed

Mt Bernard Avenue Reconstruction

- Work includes new underground infrastructure, curb/gutter, side walk (1 side) and asphalt
- Approx. 14% of contract completed to date.
- Work Zone 2 commenced April 24th. Sidewalk reinstatement will also start in Work Zone 1.
- Work will continue until November.

Great Trail Enhancement Phase 2

- Funding letter received from Infrastructure Canada
- Waiting for Funding Agreement from Infrastructure Canada

Deep Gulch Brook Storm Sewer Replacement

- Engineering awarded to RV Anderson.
- Prime Consultant Agreement being prepared.
- Construction scheduled for 2024

Asphalt Patching 2023

- Tender closed April 26th
- Patching of water and sewer repairs, etc.

Asphalt Paving Program 2023

Tender call will be May 2nd

University Drive Pedestrian Crossing at Grenfell Campus

Poles/Equipment on order, six month delivery

City Hall Green Roof Decking Replacement

- Work being completed by Cangro Services
- Commenced April 24th, should be completed within two weeks

Engineering Studies

Water System Audit

Funding not available, looking at phased approach with current City Funding

Transportation Study

RFP for engineering consultants to be released spring of 2023 (tentative)

Administrative Assistant to the City Manager	Approved - 25 Apr 2023
City Manager	

Information Report (IR)



Subject: Finance & Administration Update - March

To: Rodney Cumby

Meeting: Committee of the Whole - 01 May 2023

Department: Finance and Administration

Staff Contact: Sievendra Maistry, Director of Finance and Administration

Topic Overview:

Attachments: Expense Statement Detail - March 2023

<u>Income Statement - March 2023</u> Civic Centre P&L - March 2023

Total Accounts Outstanding - March 2023

Accounts over \$5K - March 2023

Accounts over 365 Days - March 2023
Business Taxes Outstanding - March 2023

BACKGROUND INFORMATION:

The financial results for the guarter ended 31st March 2023 are as follows:

REVENUES

Actual Revenues as at March 2023 amounted to \$32.8m, compared to the year to date budget of \$31.7m. The full year budget revenue is set at \$37.4m. Property and Business Taxes which make up the core revenue stream, amounted to \$29.4m.

The City takes this opportunity to thank those taxpayers whom have settled their property and business taxes within the specified deadlines. The City would also like to request those residents with outstanding taxes to please settle their accounts as soon as possible, as interest is levied at 10.5% on outstanding balances. Please reach out to the City Collector to arrange a payment plan if necessary.

Civic Centre revenues amounted to \$482k, exceeding the year to date budget of \$322k. Of note would be the increase in Ice Hockey tournaments held at the Civic Centre, with revenues from the Royal Hockey Games generating \$133k. Usage of the Studio Recreational facility has also increased with revenues of \$41k earned.

Timing related revenues, such as Gas tax and 911 PSAP are still to materialize in the Income Statement.

EXPENSES

Year to date actual expenses amounted to \$7.1m compared to a budget of \$9.2m. Some notable expense items to highlight include:

- a. IT computer costs of \$103k include costs pertaining to the finance software, computer operating systems, monitors, keyboards etc. The overall cost is still within the full year budget.
- b. Public Works Snow Clearing amounted to \$945.8k for the 3 months to March 2023. Whilst this is below the year to date budget of \$1.361m, an allocation of 70% of the full year budget is implemented to the first 3 months of the year. The remainder of the budget will be tested in the latter part of the year depending on the Snow Fall levels.
- C. Public Works Street Maintenance Costs As we move into Spring and Summer the budget allocated for this expense item will be **utilized** as the City starts with the street maintenance, including, curbs and sidewalks.
- d. The Civic Centre Actual expenses amounted to \$589k, tracking against a full year budget of \$2.463m.
- e. The City expects to see an increase in activities in the Recreational, Leisure and Tourism space as we head into the Summer months.
- f. The utilization of the COOR budget amounted to \$178k to date. This includes, inter alia:

(a) Leak finder upgrade
(b) Blower Adapter
(c) Greenhouse Project
(d) Fire Department Extraction Gear
(e) Top Dresser for Field Maintenance
(f) Tablets for Work Trucks
\$19K
\$34K
\$57K
\$17.5K
\$10K

ACCOUNTS RECEIVABLE

The total outstanding as at March 2023 amounted to \$7.2m, of which \$4.8m is current years outstanding balance. This is from 2,269 account holders. The 5year analysis per the 'Total Outstanding' graph reflects the 2023 outstanding balances in line with prior years.

Business taxes outstanding amounted to \$1.6m from 387 different accounts, of which \$1.2m pertains to the current years outstanding balances.

The City Collector follows up on a timeous basis with taxpayers whom have outstanding taxes. The City is willing to work with property and business owners to set up reasonable payment plans. However, if no suitable payment plan can be implemented, the City utilizes various tools at its disposal, including water shut-offs, rental seizures, tax sales or legal action to recover the outstanding taxes. The City is currently preparing for a tax sale to be held during this financial year.

As highlighted earlier, outstanding taxes attract an interest charge of 10.5%. To minimize this penalty interest, taxpayers are encouraged to settle their accounts or initiate a payment plan with the City.

GRANTS

The following grants have been awarded in April;

- Blow Me Down Cross Country Ski Club in support of trail accessibility . \$2,000 Cash
- Corner Brook Winter Carnival paid out \$ 1,783.68 of the \$10,000 funding for Fest on West.
 The Winter Carnival committee provided receipts to support expenses that they had incurred
 for the event. The event had been cancelled due to weather and the remaining funding would
 not be paid out.

Director of Finance and Approved - 27 Apr 2023

Administration

Administrative Assistant to the City Approved - 27 Apr 2023

Manager

City Manager

 City of Corner Brook
 1 of 24

 For the Three Months Ending March 31, 2023
 2023-04-27

 2:01 PM
 2:01 PM

Account	MTD Budget March2023	MTD Actual March2023	MTD Variance	YTD Budget March2023	YTD Actual March2023	YTD Variance	Annual Budget	Remaining Budget
Council, Salary	\$16,108	\$16,310	(\$202)	\$48,325	\$48,930	(\$605)	\$193,300	\$144,370
Council, Group Insurance	958	1,442	-484	2,875	4,327	-1,452	11,500	7,173
Council, CPP/EI/WCB/HAPSET	1,350	1,491	-141	4,050	4,474	-424	16,200	11,726
Council, Business Travel	1,000	0	1,000	3,000	0	3,000	12,000	12,000
Council, Meeting expenses	833	0	833	2,500	182	2,318	10,000	9,818
Council, Public Receptions	417	0	417	1,250	0	1,250	5,000	5,000
Council, Office supplies	167	0	167	500	0	500	2,000	2,000
Council, Other supplies	83	0	83	250	0	250	1,000	1,000
Council, Promo materials	333	0	333	1,000	0	1,000	4,000	4,000
Council, Subscriptions	50	0	50	150	0	150	600	600
Council, Advertising	917	672	244	2,750	983	1,767	11,000	10,017
Council, Donations	292	200	92	875	352	,	3,500	3.148
Council, Registration fees	250	0	250	750	0	750	3,000	3,000
Council, Telephone	42	0	42	125	167	-42	500	333
Council, Cell phone	42	0	42	125	63	62	500	437
Council, Municipal Associations	1,667	0	1,667	5,000	0	5,000	20,000	20,000
Council, Staff recognition	83	0	83	250	0	250	1,000	1,000
Council, Membership fees	42	0	42	125	0	125	500	500
Council, Conference fees	50	0	50	150	0	150	600	600
Council, Municipal Awareness Day	208	0	208	625	0	625	2,500	2,500
Council, Local appeal board	208	0	208	625	0	625	2,500	2,500
- Country, Educat appear board	200						2,000	2,300
Total Council	25,100	20,115	4,984	75,300	59,478	15,823	301,200	241,723
Early Retirees, Salary	2,000	56,000	-54,000	6,000	60,000	-54,000	24,000	-36,000
Early Retirees, Group Insurance	158	0	158	474	340	134	1,900	1,560
Early Retirees, CPP/EI/WCB/HAPSET	142	4,593	-4,451	426	4,887	-4,461	1,700	-3,187
		.,						
Total Early Retirees	2,300	60,593	-58,293	6,900	65,227	-58,327	27,600	-37,627
CM Admin, Salary	33,617	22,757	10,859	100,850	68,498	32,352	403,400	334,902
CM Admin, Overtime	0	221	-221	0	221	-221	0	-221
CM Admin, Vacation	2,992	1,370	1,622	8,975	3,693	5,282	35,900	32,207
CM Admin, Sick	750	8,532	-7,782	2,250	25,279	-23,029	9,000	-16.279
CM Admin, Group Insurance	1,475	943	532	4,425	2,828	1,597	17,700	14,872
CM Admin, Pension	2,400	2,332	68	7,200	6,995	205	28,800	21,805
CM Admin, CPP/EI/WCB/HAPSET	3,200	3,863	-663	9,600	11,537	-1,937	38,400	26,863
CM Admin, Business Travel	100	0	100	300	664	-364	1,200	536
CM Admin, Furniture and Equip	42	0	42	125	0	125	500	500
CM Admin, Meeting expenses	42	0	42	125	42	83	500	458
CM Admin, Office supplies	208	1,029	-821	625	1,186		2,500	1,314
CM Admin, Other supplies	83	0	83	250	0	250	1,000	1,000
CM Admin, Document Mgmt	1,000	0	1,000	3,000	0	3,000	12,000	12,000
CM Admin, Photocopier expenses	333	256	77	1,000	751	249	4,000	3,249

 City of Corner Brook
 2 of 24

 For the Three Months Ending March 31, 2023
 2023-04-27

 2:01 PM
 2:01 PM

CM Admin, Subscriptions 0 0 0 0 260 -260 -260 CM Admin, Registration fees 155 0 167 50 167 50 184 316 2.200 1186 CM Admin, Call Debroomer 167 0 167 50 184 316 2.200 186 CM Admin, Special Projects 4,167 0 4,167 1250 135 12,235 50,000 50,005 CM Admin, Contenence fees 167 0 167 500 500 2,000 2,000 CM Admin, Consulting fees 3,750 0 167 500 0 500 2,000 2,000 CM Admin, Consulting fees 3,750 0 3,750 11,250 0 11,250 45,000 45,000 Total City Manager Admin 55,410 46,635 8,774 166,225 129,270 36,957 664,900 535,631 Total City Manager 55,410 46,635 8,774 166,225 129,2	Account	MTD Budget March2023	MTD Actual March2023	MTD Variance	YTD Budget March2023	YTD Actual March2023	YTD Variance	Annual Budget	Remaining Budget
CM Admin, Registration fees 125 0 125 375 835 4-60 1,500 685 CM Admin, Postage/Courier 500 500 500 0 1,500 1,500 0 6,000 4,500 CM Admin, Special Projects 4,167 0 4,167 12,500 35 12,535 50,000 500 2,000 3,00 3,0	CM Admin Subscriptions	0	0	0	0	260	260	0	260
CM Admin, Celiphone 167 0 167 500 180 180 2,000 1,816 CM Admin, Special Projects 4,167 0 4,167 12,500 -35 12,535 50,000 50,035 CM Admin, Membership fees 125 4,832 4,707 375 500 2,000 <									
CM Admin, Postage/Courier 500 500 1 1,500 0 6,000 4,500 0 5,500 0 5,500 0 5,500 0 5,500 0 5,005 CM Admin, Membership fees 125 4,832 4,707 375 4,832 4,457 1,500 3,332 2,000 CM Admin, Consoliting fees 167 0 167 500 0 500 2,000 2,000 CM Admin, Consulting fees 3,750 0 167 500 0 500 2,000 2,000 CM Admin, Consulting fees 3,750 0 3,750 11,250 11,250 36,957 664,900 535,631 Total City Manager 55,410 46,635 8,774 166,225 129,270 36,957 664,900 535,631 F&A Admin, Salary 13,359 49 40,050 39,333 717 160,200 120,867 F&A Admin, Salary 13,359 49 40,050 39,333 717 160,200 120,867								,	
CM Admin, Special Projects 4,167 0 4,167 12,500 -35 12,535 50,000 50,035 CM Admin, Membership fees 125 4,832 4,707 37,50 0 500 2,000 2,000 CM Admin, Conference fees 167 0 167 500 0 500 2,000 2,000 CM Admin, Consulting fees 3,750 0 3,750 11,250 0 11,250 45,000 45,000 Total City Manager Admin 55,410 46,635 8,774 166,225 129,270 36,957 664,900 535,631 F&A Admin, Salary 13,350 13,399 49 40,050 39,333 717 160,200 120,867 F&A Admin, Vacation 1,192 305 888 3,578 406 3,170 14,300 13,894 F&A Admin, Sick 300 10 30 90 1,370 4,70 3,600 2,230 F&A Admin, Sick 30 90 1,370 4,70	· ·							,	,
CM Admin, Corrierance fees 125 4,832 4,707 375 4,832 4,457 1,500 3,332 CM Admin, Corrierance fees 167 0 167 500 0 500 2,000 2,000 CM Admin, Consulting fees 3,750 0 3,750 0 11,250 0 11,250 45,000 45,000 Total City Manager Admin 55,410 46,635 8,774 166,225 129,270 36,957 664,900 535,631 Total City Manager 55,410 46,635 8,774 166,225 129,270 36,957 664,900 535,631 Total City Manager 55,410 46,635 8,774 166,225 129,270 36,957 664,900 535,631 Total City Manager 55,410 46,635 8,774 166,225 129,270 36,957 664,900 535,631 Total City Manager 55,410 46,635 8,774 166,225 129,270 36,957 664,900 535,631 Total City Manager					,	,		,	,
CM Admin, Conference fees 167 0 167 500 0 500 2,000 2,000 CM Admin, Training 167 0 167 500 0 500 2,000 2,000 CM Admin, Consulting fees 3,750 0 3,750 11,250 0 11,250 45,000 45,000 Total City Manager Admin 55,410 46,635 8,774 166,225 129,270 36,957 664,900 535,631 F&A Admin, Salary 13,350 13,399 49 40,050 39,9333 717 160,200 120,867 F&A Admin, Scalary 13,350 13,399 49 40,050 39,9333 717 160,200 120,867 F&A Admin, Scalary 13,350 13,399 49 40,050 39,9333 717 160,200 120,867 F&A Admin, Scalary 33,50 13,299 49 40,050 39,9333 717 160,200 120,867 F&A Admin, VerbicWidPlance 575 354 221		,							
CM Admin, Training 167 0 167 500 0 500 2,000 2,000 CM Admin, Consulting fees 3,750 0 3,750 11,250 0 11,250 45,000 45,000 Total City Manager Admin 55,410 46,635 8,774 166,225 129,270 36,957 664,900 535,631 Total City Manager 55,410 46,635 8,774 166,225 129,270 36,957 664,900 535,631 F&A Admin, Salary 13,350 13,399 49 40,050 39,333 717 160,200 120,867 F&A Admin, Vacation 1,192 305 888 3,576 406 3,170 14,000 13,894 F&A Admin, Sick 300 0 300 90 13,70 470 3,600 2,230 F&A Admin, Pension 1,100 822 278 3,300 2,467 833 13,200 10,733 F&A Admin, Diffice Supplies 1,255 1,649 3-74 3,82	•		,					,	,
CM Admin, Consulting fees 3,750 0 3,750 11,250 0 11,250 45,000 45,000 Total City Manager Admin 55,410 46,635 8,774 166,225 129,270 36,957 664,900 535,631 Total City Manager 55,410 46,635 8,774 166,225 129,270 36,957 664,900 535,631 F&A Admin, Salary 13,350 13,399 49 40,050 39,333 717 160,200 120,867 F&A Admin, Vacation 1,192 305 888 3,576 406 3,170 14,300 13,894 F&A Admin, Group Insurance 575 354 221 1,725 1,063 662 69,900 5,837 F&A Admin, Group Insurance 575 354 221 1,725 1,063 662 69,900 5,837 F&A Admin, Chrosuple Cell-HAPSET 1,275 1,649 3,74 3,825 4,924 1,099 15,300 10,376 F&A Admin, Chrosupler expenses 1,917									
Total City Manager 55,410 46,635 8,774 166,225 129,270 36,957 664,900 535,631 F&A Admin, Salary 13,350 13,399 49 40,050 39,333 717 160,200 120,867 F&A Admin, Vacation 1,192 305 888 3,576 406 3,170 14,300 13,894 F&A Admin, Sick 300 0 300 900 1,370 470 3,600 2,220 F&A Admin, Group Insurance 5,75 354 221 1,725 1,063 662 6,900 5,837 F&A Admin, CPP/EI/WCB/HAPSET 1,275 1,649 3,74 3,825 4,924 1,099 15,300 10,736 F&A Admin, CPP/EI/WCB/HAPSET 1,275 1,649 3,74 3,825 4,924 1,099 15,300 10,736 F&A Admin, OPP/EI/WCB/HAPSET 1,083 0 1,083 3,249 0 3,249 13,000 13,000 F&A Admin, Other supplies 1,917 1,821 96 5,751 4,001 1,750 23,000 18,999 F&A Admin, Other supplies 0 324 3324 0 447 447 0 447 F&A Admin, Other supplies 19,917 1,821 96 5,751 4,001 1,750 23,000 32 F&A Admin, Clel phone 2,83 0 433 1,299 472 827 5,200 4,728 F&A Admin, Cell phone 2,627 1,883 744 7,881 5,925 1,956 31,520 2,5595 F&A Admin, Cell phone 2,83 0 283 849 329 521 3,400 3,075 F&A Admin, Newbership fees 875 0 875 2,268 1,956 31,520 2,5955 F&A Admin, Newbership fees 875 0 875 2,255 4,500 2,746 F&A Admin, Neurance Claims Deductible 1,667 -705 2,372 5,001 7,055 F&A Admin, Neurance Claims Deductible 1,667 -705 2,372 5,001 4,664 5,836 4,000 2,746 F&A Admin, Neurance 1,840 2,840 3,300								,	,
F&A Admin, Salary 13,350 13,399 49 40,050 39,333 717 160,200 120,867 F&A Admin, Vacation 1,192 305 888 3,576 406 3,170 14,300 13,894 F&A Admin, Sick 300 0 300 900 1,370 470 3,600 2,230 F&A Admin, Group Insurance 575 354 221 1,725 1,063 662 6,900 5,837 F&A Admin, Group Insurance 1,100 822 278 3,300 2,467 833 13,200 10,733 F&A Admin, Pension 1,100 822 278 3,300 2,467 833 13,200 10,733 F&A Admin, Business Travel 1,083 0 1,083 3,249 0 3,249 13,000 13,000 F&A Admin, Business Travel 1,083 0 1,083 3,249 0 3,249 13,000 13,000 F&A Admin, Office supplies 1,917 1,821 96 5,751 4,001 1,750 23,000 18,999 F&A Admin, Office supplies 0 324 3,324 0 447 447 0 447 2,64 Admin, Photocopier expenses 192 861 -669 576 2,268 -1,692 2,300 32 F&A Admin, Telephone 2,627 1,883 744 7,881 5,925 1,956 31,520 2,595 F&A Admin, Telephone 283 0 283 849 329 521 3,400 3,072 F&A Admin, Postage/Courier 933 102 831 2,799 102 2,697 11,200 11,098 F&A Admin, Membership fees 875 0 875 2,625 3,055 430 10,500 7,445 F&A Admin, Training 333 0 333 99 1,254 2-255 4,000 2,746 F&A Admin, Insurance Claims Deductible 1,667 -705 2,372 5,001 -705 5,706 20,000 2,746 F&A Admin, Insurance Claims Deductible 1,667 -705 2,372 5,001 -705 5,706 20,000 2,746 F&A Admin, Insurance Claims Deductible 1,667 -705 2,372 5,001 -705 5,706 20,000 2,746 F&A Admin, Insurance Claims Deductible 1,667 -705 2,372 5,001 -705 5,706 20,000 2,746 F&A Admin, Insurance Claims Deductible 1,667 -705 2,372 5,001 -705 5,706 20,000 2,746 F&A Admin, Insurance Claims Deductible 1,667 -705 2,372 5,001 -705 5,706 20,000 2,746 F&A Admin, Insurance Claims Deductible 1,667 -705 2,372 5,001 -705 5,706 20,000 2,746 F&A Admin, Insurance Admin 1,000 3,736 4,300 3,733 6,300 4,664 5,836 4,2000 3,7336 F&A Admin, Insurance Claims Deductible 1,667 -705 2,372 5,001 -705 5,706 20,000 2,705 F&A Admin, Insurance Admin 66,252 2,8630 3,7623 248,031 196,004 52,028 94,7120 751,117 54,416 54,416 54,416 54,416 54,416 54,516 54,516 54,516 54,516 54,516 54,516 54,516 54,516 54,516 54,516 54,516 54,516 54,516 54,516 54,516 54,516 5	Total City Manager Admin	55,410	46,635	8,774	166,225	129,270	36,957	664,900	535,631
F&A Admin, Salary 13,350 13,399 49 40,050 39,333 717 160,200 120,867 F&A Admin, Vacation 1,192 305 888 3,576 406 3,170 14,300 13,894 F&A Admin, Sick 300 0 300 900 1,370 470 3,600 2,230 F&A Admin, Group Insurance 575 354 221 1,725 1,063 662 6,900 5,837 F&A Admin, Group Insurance 1,100 822 278 3,300 2,467 833 13,200 10,733 F&A Admin, Pension 1,100 822 278 3,300 2,467 833 13,200 10,733 F&A Admin, Business Travel 1,083 0 1,083 3,249 0 3,249 13,000 13,000 F&A Admin, Business Travel 1,083 0 1,083 3,249 0 3,249 13,000 13,000 F&A Admin, Office supplies 1,917 1,821 96 5,751 4,001 1,750 23,000 18,999 F&A Admin, Office supplies 0 324 3,324 0 447 447 0 447 2,64 Admin, Photocopier expenses 192 861 -669 576 2,268 -1,692 2,300 32 F&A Admin, Telephone 2,627 1,883 744 7,881 5,925 1,956 31,520 2,595 F&A Admin, Telephone 283 0 283 849 329 521 3,400 3,072 F&A Admin, Postage/Courier 933 102 831 2,799 102 2,697 11,200 11,098 F&A Admin, Membership fees 875 0 875 2,625 3,055 430 10,500 7,445 F&A Admin, Training 333 0 333 99 1,254 2-255 4,000 2,746 F&A Admin, Insurance Claims Deductible 1,667 -705 2,372 5,001 -705 5,706 20,000 2,746 F&A Admin, Insurance Claims Deductible 1,667 -705 2,372 5,001 -705 5,706 20,000 2,746 F&A Admin, Insurance Claims Deductible 1,667 -705 2,372 5,001 -705 5,706 20,000 2,746 F&A Admin, Insurance Claims Deductible 1,667 -705 2,372 5,001 -705 5,706 20,000 2,746 F&A Admin, Insurance Claims Deductible 1,667 -705 2,372 5,001 -705 5,706 20,000 2,746 F&A Admin, Insurance Claims Deductible 1,667 -705 2,372 5,001 -705 5,706 20,000 2,746 F&A Admin, Insurance Claims Deductible 1,667 -705 2,372 5,001 -705 5,706 20,000 2,746 F&A Admin, Insurance Admin 1,000 3,736 4,300 3,733 6,300 4,664 5,836 4,2000 3,7336 F&A Admin, Insurance Claims Deductible 1,667 -705 2,372 5,001 -705 5,706 20,000 2,705 F&A Admin, Insurance Admin 66,252 2,8630 3,7623 248,031 196,004 52,028 94,7120 751,117 54,416 54,416 54,416 54,416 54,416 54,516 54,516 54,516 54,516 54,516 54,516 54,516 54,516 54,516 54,516 54,516 54,516 54,516 54,516 54,516 54,516 5									
F&A Admin, Vacation 1,192 305 888 3,576 406 3,170 14,300 13,894 F&A Admin, Sick 300 0 300 900 1,370 -470 3,600 2,230 F&A Admin, Group Insurance 575 354 221 1,725 1,063 662 6,900 5,837 F&A Admin, Pension 1,100 822 278 3,300 2,467 833 13,200 10,733 F&A Admin, CPPIE/IWCB/HAPSET 1,275 1,649 -374 3,825 4,924 -1,099 15,300 10,330 F&A Admin, Business Travel 1,083 0 1,083 3,249 0 3,249 13,000 13,000 F&A Admin, Other supplies 0 324 -324 0 447 -447 0 447 F&A Admin, Photocopier expenses 192 861 -669 576 2,268 -1,692 2,300 32 F&A Admin, Subscriptions 433 0 433 1,299 4	Total City Manager	55,410	46,635	8,774	166,225	129,270	36,957	664,900	535,631
F&A Admin, Sick 300 0 300 900 1,370 470 3,600 2,230 F&A Admin, Group Insurance 575 354 221 1,725 1,063 662 6,900 5,837 F&A Admin, Pension 1,100 822 278 3,300 2,467 833 13,200 10,733 F&A Admin, CPP/EI/WCB/HAPSET 1,275 1,649 -374 3,825 4,924 -1,099 15,300 13,000 F&A Admin, Subsiness Travel 1,083 0 1,083 3.249 0 3,249 13,000 13,000 F&A Admin, Office supplies 1,917 1,821 96 5,751 4,001 1,750 23,000 18,999 F&A Admin, Office supplies 0 324 -324 0 447 -447 0 -447 F&A Admin, Developier expenses 192 861 -669 576 2,268 -1,692 2,300 32 F&A Admin, Telphone 2,627 1,833 744 7,81	F&A Admin, Salary	13,350	13,399	-49	40,050	39,333	717	160,200	120,867
F&A Admin, Group Insurance 575 354 221 1,725 1,063 662 6,900 5,837 F&A Admin, Pension 1,100 822 278 3,300 2,467 833 13,200 10,736 F&A Admin, CPP/EI/MCB/HAPSET 1,275 1,649 -374 3,825 4,924 -1,099 15,300 10,376 F&A Admin, Business Travel 1,083 0 1,083 3,249 0 3,249 13,000 13,000 F&A Admin, Office supplies 1,917 1,821 96 5,751 4,001 1,750 23,000 18,999 F&A Admin, Other supplies 0 324 -324 0 447 -447 0 -447 F&A Admin, Photocopier expenses 192 861 -669 576 2,268 -1,692 2,300 32 F&A Admin, Photocopier expenses 192 861 -669 576 2,268 -1,692 2,300 32 F&A Admin, CPlatinin, Feining 333 0 283	F&A Admin, Vacation	1,192	305	888	3,576	406	3,170	14,300	13,894
F&A Admin, Pension 1,100 822 278 3,000 2,467 833 13,200 10,733 F&A Admin, CPP/EI/WCB/HAPSET 1,275 1,649 -374 3,825 4,924 -1,099 15,300 10,376 F&A Admin, Business Travel 1,083 0 1,083 3,249 0 3,249 13,000 13,000 F&A Admin, Office supplies 1,917 1,821 96 5,751 4,001 1,750 23,000 18,999 F&A Admin, Office supplies 0 324 -324 0 447 -447 0 -447 F&A Admin, Photocopier expenses 192 861 -669 576 2,268 -1,692 2,300 32 F&A Admin, Subscriptions 433 0 433 1,299 472 827 5,200 4,728 F&A Admin, Telephone 2,627 1,883 744 7,881 5,925 1,556 31,520 25,595 F&A Admin, Postage/Courier 933 102 831 <t< td=""><td>F&A Admin, Sick</td><td>300</td><td>0</td><td>300</td><td>900</td><td>1,370</td><td>-470</td><td>3,600</td><td>2,230</td></t<>	F&A Admin, Sick	300	0	300	900	1,370	-470	3,600	2,230
F&A Admin, CPP/EI/WCB/HAPSET 1,275 1,649 -374 3,825 4,924 -1,099 15,300 10,376 F&A Admin, Business Travel 1,083 0 1,083 3,249 0 3,249 13,000 13,000 F&A Admin, Office supplies 1,917 1,821 96 5,751 4,001 1,750 23,000 18,999 F&A Admin, Other supplies 0 324 -324 0 447 -447 0 -447 F&A Admin, Photocopier expenses 192 861 -669 576 2,268 -1,692 2,300 32 F&A Admin, Subscriptions 433 0 433 1,299 472 827 5,200 4,728 F&A Admin, Subscriptions 283 0 283 849 329 521 3,400 3,072 F&A Admin, Pelphone 283 0 283 849 329 521 3,400 3,072 F&A Admin, Postage/Courier 933 102 831 2,799	F&A Admin, Group Insurance	575	354	221	1,725	1,063	662	6,900	5,837
F&A Admin, Business Travel 1,083 0 1,083 3,249 0 3,249 13,000 13,000 F&A Admin, Office supplies 1,917 1,821 96 5,751 4,001 1,750 23,000 18,999 F&A Admin, Other supplies 0 324 324 0 447 447 0 447 F&A Admin, Other supplies 192 861 -669 576 2,268 -1,692 2,300 32 F&A Admin, Subscriptions 433 0 433 1,299 472 827 5,200 4,728 F&A Admin, Telephone 2,627 1,883 744 7,881 5,925 1,956 31,500 25,595 F&A Admin, Cell phone 283 0 283 849 329 521 3,400 3,072 F&A Admin, Postage/Courier 933 102 831 2,799 102 2,697 11,200 11,988 F&A Admin, Membership fees 875 0 875 2,625 3,05	F&A Admin, Pension	1,100	822	278	3,300	2,467	833	13,200	10,733
F&A Admin, Office supplies 1,917 1,821 96 5,751 4,001 1,750 23,000 18,999 F&A Admin, Office supplies 0 324 -324 0 447 -447 0 447 F&A Admin, Photocopier expenses 192 861 -669 576 2,268 -1,692 2,300 32 F&A Admin, Photocopier expenses 192 861 -669 576 2,268 -1,692 2,300 32 F&A Admin, Fleiphone 2,627 1,883 744 7,881 5,925 1,956 31,520 25,595 F&A Admin, Cell phone 2,833 0 283 849 329 521 3,400 3,072 F&A Admin, Postage/Courier 933 102 831 2,799 102 2,697 11,200 11,098 F&A Admin, Teraining 333 0 375 2,625 3,055 -430 10,500 7,445 F&A Admin, Teraining 333 0 0 375 2	F&A Admin, CPP/EI/WCB/HAPSET	1,275	1,649	-374	3,825	4,924	-1,099	15,300	10,376
F&A Admin, Other supplies 0 324 -324 0 447 447 0 447 F&A Admin, Photocopier expenses 192 861 -669 576 2,268 -1,692 2,300 32 F&A Admin, Subscriptions 433 0 433 1,299 472 827 5,200 4,728 F&A Admin, Telephone 2,627 1,883 744 7,881 5,925 1,956 31,520 25,595 F&A Admin, Cell phone 283 0 283 849 329 521 3,400 3,072 F&A Admin, Postage/Courier 933 102 831 2,799 102 2,697 11,200 11,098 F&A Admin, Membership fees 875 0 875 2,625 3,055 430 10,500 7,445 F&A Admin, Insurance Claims Deductible 1,667 -705 2,372 5,001 -705 5,706 20,000 20,705 F&A Admin, Losal petal bear 11,250 2,607 8,643	F&A Admin, Business Travel	1,083	0	1,083	3,249	0	3,249	13,000	13,000
F&A Admin, Photocopier expenses 192 861 -669 576 2,268 -1,692 2,300 32 F&A Admin, Subscriptions 433 0 433 1,299 472 827 5,200 4,728 F&A Admin, Telephone 2,627 1,883 744 7,881 5,925 1,956 31,520 25,595 F&A Admin, Cell phone 283 0 283 849 329 521 3,400 3,072 F&A Admin, Postage/Courier 933 102 831 2,799 102 2,697 11,200 11,098 F&A Admin, Membership fees 875 0 875 2,625 3,055 -430 10,500 7,445 F&A Admin, Training 333 0 333 999 1,254 -255 4,000 2,746 F&A Admin, Audit fees 1,667 -705 2,372 5,001 -705 5,706 20,000 20,000 20,705 F&A Admin, Audit fees 11,250 2,607 8,643 22,500	F&A Admin, Office supplies	1,917	1,821	96	5,751	4,001	1,750	23,000	18,999
F&A Admin, Subscriptions 433 0 433 1,299 472 827 5,200 4,728 F&A Admin, Telephone 2,627 1,883 744 7,881 5,925 1,956 31,520 25,595 F&A Admin, Cell phone 283 0 283 849 329 521 3,400 3,072 F&A Admin, Postage/Courier 933 102 831 2,799 102 2,697 11,200 11,098 F&A Admin, Membership fees 875 0 875 2,625 3,055 -430 10,500 7,445 F&A Admin, Training 333 0 333 999 1,254 -255 4,000 2,746 F&A Admin, Insurance Claims Deductible 1,667 -705 2,372 5,001 -705 5,706 20,000 20,705 F&A Admin, Audit fees 11,250 2,607 8,643 22,500 2,607 19,893 45,000 42,393 F&A Admin, Consulting fees 3,500 292 3,208	F&A Admin, Other supplies	0	324	-324	0	447	-447	0	-447
F&A Admin, Telephone 2,627 1,883 744 7,881 5,925 1,956 31,520 25,595 F&A Admin, Cell phone 283 0 283 849 329 521 3,400 3,072 F&A Admin, Postage/Courier 933 102 831 2,799 102 2,697 11,200 11,998 F&A Admin, Membership fees 875 0 875 2,625 3,055 -430 10,500 7,445 F&A Admin, Insurance Claims Deductible 1,667 -705 2,372 5,001 -705 5,706 20,000 20,705 F&A Admin, Audit fees 1,667 -705 2,372 5,001 -705 5,706 20,000 20,705 F&A Admin, Audit fees 11,250 2,607 8,643 22,500 2,607 19,893 45,000 42,393 F&A Admin, Local tiflees 3,500 292 3,208 10,500 4,664 5,836 42,000 37,336 F&A Admin, Insurance 22,500 0 <td< td=""><td>F&A Admin, Photocopier expenses</td><td>192</td><td>861</td><td>-669</td><td>576</td><td>2,268</td><td>-1,692</td><td>2,300</td><td>32</td></td<>	F&A Admin, Photocopier expenses	192	861	-669	576	2,268	-1,692	2,300	32
F&A Admin, Cell phone 283 0 283 849 329 521 3,400 3,072 F&A Admin, Postage/Courier 933 102 831 2,799 102 2,697 11,200 11,098 F&A Admin, Membership fees 875 0 875 2,625 3,055 -430 10,500 7,445 F&A Admin, Membership fees 333 0 333 999 1,254 -255 4,000 2,746 F&A Admin, Insurance Claims Deductible 1,667 -705 2,372 5,001 -705 5,706 20,000 20,705 F&A Admin, Assessment fees 0 0 0 60,525 60,515 10 242,100 181,585 F&A Admin, Audit fees 11,250 2,607 8,643 22,500 2,607 19,893 45,000 42,393 F&A Admin, Insurance 22,500 2,607 8,643 22,500 2,607 19,893 45,000 37,336 F&A Admin, Legal fees 575 0 575	F&A Admin, Subscriptions	433	0	433	1,299	472	827	5,200	4,728
F&A Admin, Postage/Courier 933 102 831 2,799 102 2,697 11,200 11,098 F&A Admin, Membership fees 875 0 875 2,625 3,055 -430 10,500 7,445 F&A Admin, Training 333 0 333 999 1,254 -255 4,000 2,746 F&A Admin, Insurance Claims Deductible 1,667 -705 2,372 5,001 -705 5,706 20,000 20,705 F&A Admin, Assessment fees 0 0 0 60,525 60,515 10 242,100 181,585 F&A Admin, Audit fees 11,250 2,607 8,643 22,500 2,607 19,893 45,000 42,393 F&A Admin, Consulting fees 3,500 292 3,208 10,500 4,664 5,836 42,000 37,336 F&A Admin, Legal fees 575 0 575 1,725 9,738 -8,013 6,900 -2,838 F&A Admin, Local appeal board 66,252 28,630	F&A Admin, Telephone	2,627	1,883	744	7,881	5,925	1,956	31,520	25,595
F&A Admin, Membership fees 875 0 875 2,625 3,055 -430 10,500 7,445 F&A Admin, Training 333 0 333 999 1,254 -255 4,000 2,746 F&A Admin, Insurance Claims Deductible 1,667 -705 2,372 5,001 -705 5,706 20,000 20,705 F&A Admin, Assessment fees 0 0 0 60,525 60,515 10 242,100 181,585 F&A Admin, Audit fees 11,250 2,607 8,643 22,500 2,607 19,893 45,000 42,393 F&A Admin, Consulting fees 3,500 292 3,208 10,500 4,664 5,836 42,000 37,336 F&A Admin, Insurance 22,500 0 22,500 67,500 46,853 20,647 270,000 223,147 F&A Admin, Legal fees 575 0 575 1,725 9,738 -8,013 6,900 -2,838 F&A Admin, Local appeal board 66,252 28,630 <td>F&A Admin, Cell phone</td> <td>283</td> <td>0</td> <td>283</td> <td>849</td> <td>329</td> <td>521</td> <td>3,400</td> <td>3,072</td>	F&A Admin, Cell phone	283	0	283	849	329	521	3,400	3,072
F&A Admin, Training 333 0 333 999 1,254 -255 4,000 2,746 F&A Admin, Insurance Claims Deductible 1,667 -705 2,372 5,001 -705 5,706 20,000 20,705 F&A Admin, Aussessment fees 0 0 0 60,525 60,515 10 242,100 181,585 F&A Admin, Audit fees 11,250 2,607 8,643 22,500 2,607 19,893 45,000 37,336 F&A Admin, Consulting fees 3,500 292 3,208 10,500 4,664 5,836 42,000 37,336 F&A Admin, Insurance 22,500 0 22,500 67,500 46,853 20,647 270,000 223,147 F&A Admin, Legal fees 575 0 575 1,725 9,738 -8,013 6,900 -2,838 F&A Admin, Local appeal board 292 4,916 -4,624 876 4,916 -4,040 3,500 -1,416 Total Finance & Admin 66,252	F&A Admin, Postage/Courier	933	102	831	2,799	102	2,697	11,200	11,098
F&A Admin, Insurance Claims Deductible 1,667 -705 2,372 5,001 -705 5,706 20,000 20,705 F&A Admin, Assessment fees 0 0 0 60,525 60,515 10 242,100 181,585 F&A Admin, Audit fees 11,250 2,607 8,643 22,500 2,607 19,893 45,000 42,393 F&A Admin, Consulting fees 3,500 292 3,208 10,500 4,664 5,836 42,000 37,336 F&A Admin, Insurance 22,500 0 22,500 67,500 46,853 20,647 270,000 223,147 F&A Admin, Legal fees 575 0 575 1,725 9,738 -8,013 6,900 -2,838 F&A Admin, Local appeal board 292 4,916 -4,624 876 4,916 -4,040 3,500 -1,416 Total Finance & Admin 66,252 28,630 37,623 248,031 196,004 52,028 947,120 751,117 F&A HR, Salary	F&A Admin, Membership fees	875	0	875	2,625	3,055	-430	10,500	7,445
F&A Admin, Assessment fees 0 0 0 60,525 60,515 10 242,100 181,585 F&A Admin, Audit fees 11,250 2,607 8,643 22,500 2,607 19,893 45,000 42,393 F&A Admin, Consulting fees 3,500 292 3,208 10,500 4,664 5,836 42,000 37,336 F&A Admin, Insurance 22,500 0 22,500 67,500 46,853 20,647 270,000 223,147 F&A Admin, Legal fees 575 0 575 1,725 9,738 -8,013 6,900 -2,838 F&A Admin, Local appeal board 292 4,916 -4,624 876 4,916 -4,040 3,500 -1,416 Total Finance & Admin 66,252 28,630 37,623 248,031 196,004 52,028 947,120 751,117 F&A HR, Salary 26,558 24,631 1,927 79,675 72,847 6,828 318,700 245,853 F&A HR, Overtime 192	F&A Admin, Training	333	0	333	999	1,254	-255		2,746
F&A Admin, Audit fees 11,250 2,607 8,643 22,500 2,607 19,893 45,000 42,393 F&A Admin, Consulting fees 3,500 292 3,208 10,500 4,664 5,836 42,000 37,336 F&A Admin, Insurance 22,500 0 22,500 67,500 46,853 20,647 270,000 223,147 F&A Admin, Legal fees 575 0 575 1,725 9,738 -8,013 6,900 -2,838 F&A Admin, Local appeal board 292 4,916 -4,624 876 4,916 -4,040 3,500 -1,416 Total Finance & Admin 66,252 28,630 37,623 248,031 196,004 52,028 947,120 751,117 F&A HR, Salary 26,558 24,631 1,927 79,675 72,847 6,828 318,700 245,853 F&A HR, Overtime 192 0 192 575 218 358 2,300 2,083	F&A Admin, Insurance Claims Deductible	1,667	-705	2,372	5,001	-705	5,706	20,000	20,705
F&A Admin, Consulting fees 3,500 292 3,208 10,500 4,664 5,836 42,000 37,336 F&A Admin, Insurance 22,500 0 22,500 67,500 46,853 20,647 270,000 223,147 F&A Admin, Legal fees 575 0 575 1,725 9,738 -8,013 6,900 -2,838 F&A Admin, Local appeal board 292 4,916 -4,624 876 4,916 -4,040 3,500 -1,416 Total Finance & Admin 66,252 28,630 37,623 248,031 196,004 52,028 947,120 751,117 F&A HR, Salary 26,558 24,631 1,927 79,675 72,847 6,828 318,700 245,853 F&A HR, Overtime 192 0 192 575 218 358 2,300 2,083	F&A Admin, Assessment fees	0	0	0	60,525	60,515	10	242,100	181,585
F&A Admin, Insurance 22,500 0 22,500 67,500 46,853 20,647 270,000 223,147 F&A Admin, Legal fees 575 0 575 1,725 9,738 -8,013 6,900 -2,838 F&A Admin, Local appeal board 292 4,916 -4,624 876 4,916 -4,040 3,500 -1,416 Total Finance & Admin 66,252 28,630 37,623 248,031 196,004 52,028 947,120 751,117 F&A HR, Salary 26,558 24,631 1,927 79,675 72,847 6,828 318,700 245,853 F&A HR, Overtime 192 0 192 575 218 358 2,300 2,083	F&A Admin, Audit fees	11,250	2,607	8,643	22,500	2,607	19,893	45,000	42,393
F&A Admin, Legal fees 575 0 575 1,725 9,738 -8,013 6,900 -2,838 F&A Admin, Local appeal board 292 4,916 -4,624 876 4,916 -4,040 3,500 -1,416 Total Finance & Admin 66,252 28,630 37,623 248,031 196,004 52,028 947,120 751,117 F&A HR, Salary 26,558 24,631 1,927 79,675 72,847 6,828 318,700 245,853 F&A HR, Overtime 192 0 192 575 218 358 2,300 2,083	F&A Admin, Consulting fees	3,500	292	3,208	10,500	4,664	5,836	42,000	37,336
F&A Admin, Local appeal board 292 4,916 -4,624 876 4,916 -4,040 3,500 -1,416 Total Finance & Admin 66,252 28,630 37,623 248,031 196,004 52,028 947,120 751,117 F&A HR, Salary 26,558 24,631 1,927 79,675 72,847 6,828 318,700 245,853 F&A HR, Overtime 192 0 192 575 218 358 2,300 2,083	F&A Admin, Insurance	22,500	0	22,500	67,500	46,853	20,647	270,000	223,147
Total Finance & Admin 66,252 28,630 37,623 248,031 196,004 52,028 947,120 751,117 F&A HR, Salary 26,558 24,631 1,927 79,675 72,847 6,828 318,700 245,853 F&A HR, Overtime 192 0 192 575 218 358 2,300 2,083	F&A Admin, Legal fees	575	0	575	1,725	9,738	-8,013	6,900	-2,838
F&A HR, Salary 26,558 24,631 1,927 79,675 72,847 6,828 318,700 245,853 F&A HR, Overtime 192 0 192 575 218 358 2,300 2,083	F&A Admin, Local appeal board	292	4,916	-4,624	876	4,916	-4,040	3,500	-1,416
F&A HR, Overtime 192 0 192 575 218 358 2,300 2,083	Total Finance & Admin	66,252	28,630	37,623	248,031	196,004	52,028	947,120	751,117
F&A HR, Overtime 192 0 192 575 218 358 2,300 2,083	ESA HD Salany	26 550	24 621	1 027	70 675	72 947	6 020	210 700	245.052
	·								
	,								,

 City of Corner Brook
 3 of 24

 For the Three Months Ending March 31, 2023
 2023-04-27

 2:01 PM
 2:01 PM

Account	MTD Budget March2023	MTD Actual March2023	MTD Variance	YTD Budget March2023	YTD Actual March2023	YTD Variance	Annual Budget	Remaining Budget
F&A HR, Sick	592	1.032	-440	1,775	5.087	-3,312	7,100	2.013
F&A HR, Group Insurance	1,225	1,032	16	3,675	3,626	49	14,700	11,074
F&A HR, Pension	1,783	1,620	163	5,350	4,911	439	21,400	16,489
F&A HR, Severance	4,167	0	4,167	12,500	4,311	12,500	50,000	50,000
F&A HR, CPP/EI/WCB/HAPSET	3,100	3,233	-133	9,300	9,756	-456	37,200	27,444
F&A HR, Safety Program	208	0,233	208	625	0,700	625	2,500	2,500
F&A HR, City Equip	525	0	525	1,575	845	731	6,300	5,456
F&A HR, HR Program	1,100	2,966		3,300	3,353	-53	13,200	9,847
F&A HR, Staff Social Events	0	0	0	0,000	-279	279	5,000	5,279
F&A HR, Recruitment	833	0	833	2,499	1,358	1,141	10,000	8,642
F&A HR, Staff Recognition	200	0	200	600	3,000	-2,400	2,400	-600
F&A HR, Training	1,367	200	1,167	4,101	200	3,901	16,400	16,200
F&A HR, Medicals	83	105	-22	249	250	-1	1,000	750
Total F&A HR	44,308	36,251	8,057	132,924	108,908	24,017	536,700	427,793
Total For Till	44,300	30,231	0,037	132,324	100,900	24,017	330,700	427,793
F&A Treasury, Salary	22,625	18,380	4,245	67,875	60,140	7,735	271,500	211,360
F&A Treasury, Overtime	167	0	167	501	1,260	-759	2,000	740
F&A Treasury, Vacation	2,025	953	1,072	6,075	4,078	1,997	24,300	20,222
F&A Treasury, Sick	508	948	-440	1,524	2,531	-1,007	6,100	3,569
F&A Treasury, Group Insurance	1,100	914	186	3,300	2,967	333	13,200	10,233
F&A Treasury, Pension	1,517	1,217	300	4,551	4,005	546	18,200	14,195
F&A Treasury, CPP/EI/WCB/HAPSET	2,842	2,418	424	8,526	8,061	465	34,100	26,039
Total F&A Treasury	30,784	24,830	5,955	92,352	83,042	9,310	369,400	286,358
F&A IT, Salary	14,433	14,192	241	43,300	41,772	1,528	173,200	131,428
F&A IT, Overtime	217	98	118	650	295	355	2,600	2,305
F&A IT, Vacation	1,300	326	974	3,900	1,647	2,253	15,600	13,953
F&A IT, Sick	325	303	22	975	651	324	3,900	3,249
F&A IT, Group Insurance	467	370	97	1,400	1,110	290	5,600	4,490
F&A IT, Pension	967	889	77	2,900	2,665	235	11,600	8,935
F&A IT, CPP/EI/WCB/HAPSET	1,825	1,770	55	5,475	5,306	169	21,900	16,594
F&A IT, Comp software maint	17,267	63,168	-45,902	51,800	103,547	-51,747	207,200	103,653
F&A IT, Comp network costs	1,367	0	1,367	4,100	2,738	1,362	16,400	13,662
Total F&A IT	38,168	81,116	-42,950	114,500	159,731	-45,232	458,000	298,268
F&A CSR, Salary	7,700	7,060	640	22 100	19,245	3,855	02 400	73,155
F&A CSR, Salary F&A CSR, Overtime	7,700 417	7,060		23,100 1,251	19,245	3,855 771	92,400 5,000	4,520
F&A CSR, Vacation	725	596		2,175	993	1,182	8,700	4,520 7,707
F&A CSR, Vacation F&A CSR, Sick	725 183	93	90	2,175 549	2,874	-2,325	2,200	7,707 -674
F&A CSR, Group Insurance	183 225	167	90 58	549 675	2,874 500	-2,325 175	2,200 2,700	2,200
i an con, aroup insurance	225	107	56	0/5	500	1/5	2,700	2,200

 City of Corner Brook
 4 of 24

 For the Three Months Ending March 31, 2023
 2023-04-27

 2:01 PM
 2:01 PM

Account	MTD Budget March2023	MTD Actual March2023	MTD Variance	YTD Budget March2023	YTD Actual March2023	YTD Variance	Annual Budget	Remaining Budget
F&A CSR, Pension	517	477	40	1,551	1,430	121	6,200	4,770
F&A CSR, CPP/EI/WCB/HAPSET	1,083	943	140	3,249	2,840	409	13,000	10,160
Total F&A CSR	10,850	9,336	1,515	32,550	28,362	4,186	130,200	101,836
F&A Land, Salary	5,742	5,677	65	17,225	16,400	826	68,900	52,501
F&A Land, Vacation	508	0	508	1,525	883	642	6,100	5,217
F&A Land, Sick	125	210	-85	375	378	-3	1,500	1,122
F&A Land, Group Insurance	117	165	-49	350	496	-146	1,400	904
F&A Land, Pension	383	353	30	1,150	1,060	90	4,600	3,540
F&A Land, CPP/EI/WCB/HAPSET	642	706	-64	1,925	2,108	-183	7,700	5,592
F&A Land, Professional fees	1,250	0	1,250	3,750	468	3,282	15,000	14,532
Total F&A Land	8,767	7,111	1,655	26,300	21,793	4,507	105,200	83,407
EVA Logal Salani	6,933	7,106	-173	20,799	18,830	1,969	83,200	64,370
F&A Legal, Salary F&A Legal, Vacation	617	7,100	617	1,851	1,421	430	7,400	5,979
F&A Legal, Sick	150	0	150	450	1,421	-616	1,800	734
F&A Legal, Group Insurance	142	88	54	426	265	161	1,700	1,435
F&A Legal, Pension	458	426	32	1,374	1,279	95	5,500	4,221
F&A Legal, CPP/EI/WCB/HAPSET	667	855	-188	2,001	2,555	-554	8,000	5,445
Total F&A Legal	8,967	8,475	491	26,901	25,416	1,485	107,600	82,184
Total Finance & Administration	208,096	195,749	12,346	673,558	623,256	50,302	2,654,220	2,030,964
CEDP Admin, Salary	16,542	14,190	2,351	49,625	43,297	6,328	198,500	155,203
CEDP Admin, Overtime	83	0	83	250	0	250	1,000	1,000
CEDP Admin, Vacation	1,475	1,013	462	4,425	2,594	1,831	17,700	15,106
CEDP Admin, Sick	367	1,692	-1,325	1,100	4,061	-2,961	4,400	339
CEDP Admin, Group Insurance	700	654	46	2,100	1,961	139	8,400	6,439
CEDP Admin, Pension	1,100	1,018	82	3,300	3,054	246	13,200	10,146
CEDP Admin, CPP/EI/WCB/HAPSET	1,675	2,033	-358	5,025	6,071	-1,046	20,100	14,029
CEDP Admin, Business Travel	2,083	0	2,083	6,250	0	6,250	25,000	25,000
CEDP Admin, Office supplies	1,250	507	743	3,750	5,339	-1,589	15,000	9,661
CEDP Admin, Photocopier expenses	333	416	-83	1,000	1,061	-61	4,000	2,939
CEDP Admin, Subscriptions	292	0	292	875	1,130	-255	3,500	2,370
CEDP Admin, Cell phone	500	852		1,500	1,595	-95	6,000	4,405
CEDP Admin, Postage/Courier	0	0	0	0	171	-171	0	-171
CEDP Admin, Membership fees	0	0	0	0	440	-440	0	
CEDP Admin, Training	333	0	333	1,000	0	1,000	4,000	4,000
CEDP Admin, Consulting fees	2,083	4,427	-2,344	6,250	4,844	1,406	25,000	20,156
CPD Admin, Comp software maint	1,667	0	1,667	5,000	0	5,000	20,000	20,000

 City of Corner Brook
 5 of 24

 For the Three Months Ending March 31, 2023
 2023-04-27

 2:01 PM
 2:01 PM

Account	MTD Budget March2023	MTD Actual March2023	MTD Variance	YTD Budget March2023	YTD Actual March2023	YTD Variance	Annual Budget	Remaining Budget
Total CEDP Admin	30,483	26,802	3,682	91,450	75,618	15,832	365,800	290,182
CEDP Planning, Salary	9,958	7,675	2,283	29,875	24,138	5,737	119,500	95,362
CEDP Planning, Overtime	125	0,070	125	375	0	375		1,500
CEDP Planning, Vacation	900	344	556	2,700	916	1,784		9,884
CEDP Planning, Sick	225	1,146	-921	675	2,438			262
CEDP Planning, Group Insurance	217	299	-82	650	897	-247		1,703
CEDP Planning, Pension	667	550	117	2,000	1,650		,	6,350
CEDP Planning, CPP/EI/WCB/HAPSET	1,250	1,092	158	3,750	3,262		,	11.738
CEDP Planning, Advertising	83	0	83	250	0,232	250	-,	1,000
CEDP Planning, Special Projects	8,333	4,596	3,738	25,000	4,596		,	95,404
CEDP Planning, Professional fees	417	0	417	1,250	0	1,250	,	
Total CEDP Planning	22,175	15,702	6,474	66,525	37,897	28,627	266,100	228,202
CEDP Bldg Inspect, Salary	25,417	20,672	4,745	76,250	60,740	15,510	305,000	244,260
CEDP Bldg Inspect, Overtime	417	20,072	417	1,250	00,740	1,250		5,000
CEDP Bldg Inspect, Vacation	2,300	858	1,442	6,900	3,281	3,619		24,319
CEDP Bldg Inspect, Sick	575	0	575	1,725	568	1,157	,	6,332
CEDP Bldg Inspect, Group Insurance	808	637	171	2,425	1,912			7,788
CEDP Bldg Inspect, Pension	1,700	1,292	408	5,100	3,875			16,525
CEDP Bldg Inspect, CPP/EI/WCB/HAPSET	3,125	2,577	548	9,375	7,697	1,678		29,803
CEDP Bldg Inspect, City Equip	1,000	2,120	-1,120	3,000	3,270	-270		8,730
Total Building Inspection	35,342	28,156	7,186	106,025	81,343	24,681	424,100	342,756
CEDP Business, Salary	6,558	4,808	1,750	19,675	16,732	2,943	78,700	61,968
CEDP Business, Vacation	583	1,683	-1,099	1,750	2,644	-894	7,000	4,356
CEDP Business, Sick	150	240	-90	450	817	-367	1,800	983
CEDP Business, Group Insurance	283	268	16	850	803	47	3,400	2,597
CEDP Business, Pension	442	404	38	1,325	1,212	113	5,300	4,088
CEDP Business, CPP/EI/WCB/HAPSET	658	810	-151	1,975	2,418	-443	7,900	5,482
CEDP Business, Business Travel	250	0	250	750	1,931	-1,181	3,000	1,069
CEDP Business, Promo materials	167	0	167	500	0	500		2,000
CEDP Business, Advertising	167	0	167	500	0	500	,	2,000
CEDP Business, Cell phone	63	0	63	188	73	114		677
CEDP Business, Special Projects	167	0	167	500	0	500		2,000
CEDP Business, Membership fees	250	0	250	750	0	750	,	3,000
CEDP Business, Conference fees	208	0	208	625	0	625	,	2,500
CEDP Business, Business Faciliating	417	0	417	1,250	0	1,250	5,000	5,000
Total Business Resource Centre	10,363	8,213	2,150	31,088	26,630	4,457	124,350	97,720

 City of Corner Brook
 6 of 24

 For the Three Months Ending March 31, 2023
 2023-04-27

 2:01 PM
 2:01 PM

Account	MTD Budget March2023	MTD Actual March2023	MTD Variance	YTD Budget March2023		YTD Variance	Annual Budget	Remaining Budget
CEDP - Sust Develop, Salary	3,875	3,700	175	11,625	11,645	-20	46,500	34,855
CEDP - Sust Develop, Overtime	0,070	0,700	0	0	199	-199	0	,
CEDP - Sust Develop, Vacation	342	74	268	1,026	74	952	4,100	4,026
CEDP - Sust Develop, Sick	83	0	83	249	0	249	1,000	1,000
CEDP - Sust Develop, Group Insurance	142	107	35	426	322	104	1,700	1,378
CEDP - Sust Develop, Pension	258	238	20	774	715	59	3,100	2,385
CEDP - Sust Develop, CPP/EI/WCB/HAPSET	542	470	72	1,626	1,406	220	6,500	5,094
CEDP - Sust Develop, Compost Bins	0.2	-1,530	1,530	0	-1,530	1,530	0,000	1,530
CEDP - Sust Develop, Special Projects	2,083	0	2,083	6,249	-10,000	16,249	25,000	35,000
CEDP - Sust Develop, Recycling bins	417	0	417	1,251	0	1,251	5,000	5,000
CEDP - Sust Develop, Fall Leaf	167	0	167	501	0	501	2,000	2,000
CEDP - Sust Develop, Water conservation	250	0	250	750	0	750	3,000	3,000
CEDP - Sust Develop, Community Education	1,167	14,000	-12,833	3,501	14,000	-10,499	14,000	0,000
CEDP - Sust Develop, Green Team	333	0	333	999	0	999	4,000	4,000
CEDP - Sust Develop, Clean up Corner Brook	417	0	417	1,251	0	1,251	5,000	5,000
Total Sustainable Development	10,076	17,059	-6,985	30,228	16,831	13,396	120,900	104,068
CEDP - Eng, Salary	48,758	38,509	10,250	146,275	119,369	26,906	585,100	465,731
CEDP - Eng, Overtime	0	680	-680	0	1,644	-1,644	0	-1,644
CEDP - Eng, Vacation	4,333	2,721	1,612	13,000	7,661	5,339	52,000	44,339
CEDP - Eng, Sick	1,083	2,050	-967	3,250	4,917	-1,667	13,000	8,083
CEDP - Eng, Other leave	0	0	0	0	830	-830	0	-830
CEDP - Eng, Group Insurance	2,175	1,478	697	6,525	4,371	2,154	26,100	21,729
CEDP - Eng, Pension	3,250	2,221	1,029	9,750	6,662	3,088	39,000	32,338
CEDP - Eng, CPP/EI/WCB/HAPSET	5,950	5,184	766	17,850	15,745	2,105	71,400	55,655
CEDP - Eng, City Equip	2,125	0	2,125	6,375	4,051	2,324	25,500	21,449
Total Engineering	67,674	52,843	14,832	203,025	165,250	37,776	812,100	646,851
CEDP - GIS, Salary	4,950	4,953	-3	14,850	14,542	309	59,400	44,859
CEDP - GIS, Vacation	442	127	315	1,326	191	1,136	5,300	5,110
CEDP - GIS, Sick	108	0	108	324	508	-184	1,300	792
CEDP - GIS, Group Insurance	258	247	11	774	741	33	3,100	2,359
CEDP - GIS, Pension	333	305	28	999	914	85	4,000	3,086
CEDP - GIS, CPP/EI/WCB/HAPSET	617	607	10	1,851	1,814	37	7,400	5,586
CEDP - GIS, Professional fees	2,083	0	2,083	6,249	0	6,249	25,000	25,000
Total GIS	8,791	6,239	2,552	26,373	18,710	7,664	105,500	86,791
Total Community, Engineering, Development & Planning	184,904	155,014	29,891	554,714	422,279	132,433	2,218,850	1,796,570

 City of Corner Brook
 7 of 24

 For the Three Months Ending March 31, 2023
 2023-04-27

 2:01 PM
 2:01 PM

Account	MTD Budget March2023	MTD Actual March2023	MTD Variance	YTD Budget March2023		VTD Verience	Annual Dudgat	Domeining Budget
Account	Warchzuza	March2023	MTD Variance	March2023	Watch2023	TID Variance	Annuai Budget	Remaining Budge
PS MEO, Salary	17,792	12,008	5,783	53,375	47,784	5,591	213,500	165,710
PS MEO, Overtime	333	234	99	1,000	1,161	-161	4,000	2,839
PS MEO, Vacation	1,583	5,196	-3,612	4,750	7,731	-2,981	19,000	11,269
PS MEO, Sick	392	4,470	-4,079	1,175	11,608	-10,433	4,700	-6,90
PS MEO, Other leave	0	0	0	0	426	-426	. 0	-420
PS MEO, Group Insurance	742	658	83	2,225	1,975	250	8.900	6,92
PS MEO, Pension	1,158	1,096	62	3,475	3,240	235	13,900	10,66
PS MEO, CPP/EI/WCB/HAPSET	2,267	2,569	-302	6,800	7,986	-1,186	27,200	19,21
PS MEO, Clothing/uniforms	292		292	875	0	875	,	3,500
PS MEO, City Equip	1,917	0	1,917	5,750	1,789	3,961	23,000	21,21
PS MEO, Maint supplies	417		279	1.250	138	1.112		4,86
PS MEO, Office supplies	375		131	1,125	244	881	4,500	4,25
PS MEO, Inventory	208		208	625	0	625	2,500	2,500
PS MEO, Hired contractor	625		-240	1,875	2,953	-1,078	7,500	4,54
PS MEO, Cell phone	167	0	167	500	402	99	2,000	1,599
PS MEO, Electrical	583		583	1,750	0	1,750	7,000	7,000
PS MEO, Membership fees	42		-158	125	200	-75	,	300
PS MEO, Training	333		333	1,000	0	1,000	4,000	4,000
PS MEO, Professional fees	292		292	875	521	354	3,500	2,979
TO MEO, I Tolossional roos			202	070	JZ 1	004	0,000	2,370
Total Municipal Enforcement	29,518	27,678	1,838	88,550	88,158	392	354,200	266,042
PSAnimal, Electrical	0	898	-898	0	2,685	-2,685	0	-2,688
Total Animal Control	0	898	-898	0	2,685	-2,685	0	-2,68
Fire Admin, Salary	19,842	16,505	3,337	59,525	53,327	6,198	238,100	184,773
Fire Admin, Overtime	0	794	-794	0	1,001	-1,001	0	-1,00
Fire Admin, Vacation	1,733		-896	5,200	6,384	-1.184	20,800	14,41
Fire Admin, Sick	433		-1,100	1,300	2,716	-1,416	5,200	2,48
Fire Admin, Group Insurance	858		242	2,575	1,850	725	10,300	8,45
Fire Admin, Pension	1,300	1,199	101	3,900	3,631	269	15,600	11,96
Fire Admin, CPP/EI/WCB/HAPSET	1,983	2,486	-502	5,950	7,491	-1,541	23,800	16,30
Fire Admin, Business Travel	833		833	2,500	1,261	1,239		8,73
Fire Admin, Staff Social Events	42		42	125	1,201	1,239		50
Fire Admin, Stan Social Events Fire Admin, Fire Prevention and Education	1,250		1,250	3,750	102	3,648		14,89
Fire Admin, Clothing/uniforms	208		1,230	625	204	3,046 421	2,500	2,29
Fire Admin, Clothing/uniforms Fire Admin, Furniture and Equip	208		208	625	204	625		2,290
i ile Adiliili, i dillitule dilu Equip	206	U	206	023	U	023	2,300	2,500

City of Corner Brook	8 of 24
For the Three Months Ending March 31, 2023	2023-04-27
	2:01 PM

Account	MTD Budget March2023	MTD Actual March2023	MTD Variance	YTD Budget March2023	YTD Actual March2023	YTD Variance	Annual Budget	Remaining Budget
Fire Admin, Maint supplies	42	0	42	125	187	-62	500	313
Fire Admin, Meeting expenses	83	0	83	250	42	208	1,000	958
Fire Admin, Office supplies	167	98	69	500	196	304	2,000	1,804
Fire Admin, Other supplies	125	0	125	375	25	350	1,500	1,475
Fire Admin, Photocopier expenses	333	648	-315	1,000	715	285	4,000	3,285
Fire Admin, Subscriptions	108	0	108	325	0	325	1,300	1,300
Fire Admin, Registration fees	250	0	250	750	0	750	3,000	3,000
Fire Admin, Telephone	167	0	167	500	533	-33	2,000	1,467
Fire Admin, Cell phone	292	0	292	875	323	552	3,500	3,177
Fire Admin, Postage/Courier	25	0	25	75	172	-97	300	128
Fire Admin, Recruitment	833	0	833	2,500	0	2,500	10,000	10,000
Fire Admin, Special Projects	1,333	0	1,333	4,000	11,038	-7,038	16,000	4,962
Fire Admin, Membership fees	125	0	125	375	176	199	1,500	1,324
PS Fire Admin, EMO Excercise	208	902	-693	625	902	-277	2,500	1,598
Total Fire Department Admin	32,781	27,615	5,169	98,350	92,276	6,073	393,400	301,123
Fire Operations, Salary	222,392	256,029	-33.637	667,175	608,484	58,691	2,668,700	2,060,216
Fire Operations, Overtime	6,250	15,490	-9,240	18,750	22,896	-4,146	75,000	52,104
Fire Operations, Vacation	4,167	15,430	4,167	12,500	22,030	12,500	50,000	50,000
Fire Operations, Sick	4,167	0	4,167	12,500	0	12,500	50,000	50,000
Fire Operations, Group Insurance	8,000	9,131	-1,131	24,000	21,916	2,084	96,000	74,084
Fire Operations, Pension	12,517	14,265	-1,749	37,550	33,907	3,643	150,200	116,293
Fire Operations, CPP/EI/WCB/HAPSET	23,533	30,847	-7,314	70,600	72,827	-2,227	282,400	209,573
Fire Operations, Clothing/uniforms	833	6,043	-5,210	2,500	9,918	-7,418	10,000	82
Fire Operations, Furniture and Equip	417	0,0.0	417	1,250	3,969	-2,719	5,000	1,031
Fire Operations, Maint supplies	5,000	-1,482	6,482	15,000	8,203	6,797	60,000	51,797
Fire Operations, Inventory	417	1,708	-1,292	1,250	3,098	-1,848	5,000	1,902
Fire Operations, Hired contractor	833	615	218	2,500	615	1,885	10,000	9,385
Fire Operations, Meal Vouchers	417	990	-573	1,250	1,503	-253	5,000	3,497
Fire Operations, Training	4,167	2,502	1,665	12,500	4,055	8,445	50,000	45,945
Fire Operations, Lease	3,183	_,;;_	3,183	9,550	0	9,550	38,200	38,200
Fire Operations, Medicals	1,667	50	1,617	5,000	8,244	-3,244	20,000	11,756
Total Fire Department Operations	297,960	336,188	-38,230	893,875	799,635	94,240	3,575,500	2,775,865
Fire Dide Meint Colons	0	450	450	0	450	450	0	450
Fire Bldg Maint, Salary	0	452 9	-452 -9	0	452 9	-452	0	-452
Fire Bldg Maint, Group Insurance	0	13		0		-9 12	0	-9 -13
Fire Bldg Maint, Pension	-		-13	0	13	-13	0	
Fire Bldg Maint, CPP/EI/WCB/HAPSET	0 1,667	53 7	- 53 1,660	5,000	53 890	-53 4 110	20,000	- <mark>53</mark> 19,110
Fire Bldg Maint, Maint supplies	1,067	2,604	-1,354	3,750	3,897	4,110 -147	20,000 15,000	19,110
Fire Bldg Maint, Cleaning services	,	,		,	,		,	,
Fire Bldg Maint, Hired contractor	1,667	1,107 5,567	560	5,000	1,184 15.774	3,816 5,774	20,000	18,816
Fire Bldg Maint, Electrical	3,333	5,567	-2,234	10,000	15,774	-5,774	40,000	24,226

City of Corner Brook	9 of 24
For the Three Months Ending March 31, 2023	2023-04-27
	2·01 PM

Account	MTD Budget March2023	MTD Actual March2023	MTD Variance	YTD Budget March2023	YTD Actual March2023	YTD Variance	Annual Budget	Remaining Budget
Total Fire Department Building Maintenance	7,917	9,812	-1,894	23,750	22,272	1,478	95,000	72,728
Fire Dept Equipment, Salary	1,000	2,199	-1,199	3,000	3,482	-482	12,000	8,518
Fire Dept Equipment, Overtime	333	0	333	999	164	835	4,000	3,836
Fire Dept Equipment, Group Insurance	83	70	13	249	111	138	1,000	889
Fire Dept Equipment, Pension	83	123	-40	249	197	52	1,000	803
Fire Dept Equipment, CPP/EI/WCB/HAPSET	167	264	-97	501	421	80	2,000	1,579
Fire Dept Equipment, Maint supplies	2,500	1,487	1,013	7,500	2,375	5,125	30,000	27,625
Total Fire Department Equipment Cost	4,166	4,143	24	12,498	6,750	5,749	50,000	43,251
Total Fire Department Expense	342,824	377,758	-34,932	1,028,473	920,933	107,540	4,113,900	3,192,968
911 Operations, Salary	49,742	50,303	-561	149,225	136,604	12,621	596,900	460,296
911 Operations, Overtime	2,200	2,319	-119	6,600	6,802	-202		,
911 Operations, Vacation	4,425	1,954	2,471	13,275	14,379	-1,104	,	
911 Operations, Sick	1,108	1,178	-70	3,325	7,056	-3,731	,	
911 Operations, Other leave	0	589	-589	0	589	-589		
911 Operations, Group Insurance	2,083	1,815	268	6,250	5,445	805		
911 Operations, Pension	3,133	2,624	509	9,400	8,036	1,364		,
911 Operations, CPP/EI/WCB/HAPSET	6,100	6,337	-237	18,300	18,897	-597		,
911 Operations, Computer Supplies	5,000	0	5,000	15,000	38,950	-23,950		
911 Operations, Meeting expenses	83	14	70	250	78	172		,
911 Operations, Office supplies	333	0	333	1,000	669	331	,	
911 Operations, Computer Supplies	125	2,736	-2,611	375	3,090	-2,715	,	
PS 911 Operations, Promo materials	0	0	0	0	522	-522	,	,
911 Operations, Comp software maint	500	0	500	1,500	0	1,500		
911 Operations, Cleaning services	192	115	76	575	346	229		,
911 Operations, Telephone	1,000	0	1,000	3,000	2,437	563		
911 Operations, Training	500	0	500	1,500	0	1,500		,
Total 911 Operations	76,524	69,984	6,541	229,575	243,900	-14,327	918,300	674,398
	-7-		- 1-			7-	,	, , , , , ,
Total Protective Services	448,866	476,318	-27,450	1,346,598	1,255,676	90,921	5,386,400	4,130,723
CEDP Recreation , Salary	18,675	7,955	10,720	56,025	22,610	33,415	224,100	201,490
CEDP Recreation , Overtime	417	587	-170	1,251	800	451	5,000	4,200
CEDP Recreation , Vacation	1,658	307	1,351	4,974	639	4,335	19,900	
CEDP Recreation , Sick	417	0	417	1,251	0	1,251	5,000	5,000

City of Corner Brook	
For the Three Months Ending March 31, 2023	

Account	MTD Budget March2023	MTD Actual March2023	MTD Variance	YTD Budget March2023	YTD Actual March2023	YTD Variance	Annual Budget	Remaining Budget
CEDP Recreation , Group Insurance	1,208	0	1,208	3,624	0	3,624	14,500	14,500
CEDP Recreation , Pension	1,475	0	1,475	4,425	0	4,425	17,700	17,700
CEDP Recreation , CPP/EI/WCB/HAPSET	1,958	979	979	5,874	2,729	3,145	23,500	20,771
CEDP Recreation , Activity Guide	0	0	0	0,071	2,720	0,110		5,000
CEDP Recreation , Summer Concert Series	0	0	0	0	0	0		20,000
CEDP Recreation , Recreation improvements	2,000	17,437	-15,437	6,000	18,308	-12,308	180,000	161,692
CEDP Recreation , Canada Day	0	0	0	0,000	0,000	0	20,000	20,000
CEDP Recreation , Corner Brook Day	0	0	0	0	0	0	17,000	17,000
CEDP Recreation , Margaret Bowater Park	0	574	-574	0	574	-574	26,000	25,426
CEDP Recreation, Special Events Grants	1,667	-55	1,722	5,000	854	4,146	20.000	19.146
CEDP MBP, Salary	0	0	0	0,000	0	0	55,000	55,000
CPD MBP, Maint supplies	0	0	0	0	0	0	5,000	5,000
CEDP MBP, Security	0	0	0	0	0	0	24,000	24,000
CEDP Activity Staffing, Salary	2,917	3,923	-1,006	8,750	9,197	-447	35,000	25,803
CEDP Activity Staffing, Overtime	2,0.7	23	-23	0,700	68	-68	0	-68
CEDP Activity Staffing, Vacation	0	158	-158	0	371	-371	0	-371
CEDP Activity Staffing, CPP/EI/WCB/HAPSET	0	440	-440	0	1,021	-1,021	0	-1,021
Total Recreation & Leisure	32,392	32,328	65	97,174	57,171	40,005	716,700	659,531
Tourism, Salary	8,400	7,643	757	25,200	21,632	3,568	100,800	79.168
Tourism, Salary Tourism, Vacation	750	823	-73	25,200	2,199	ა,ანი 51	9,000	6,801
Tourism, Vacation Tourism, Sick	183	023	183	549	1,672	-1,123	2,200	528
Tourism, Group Insurance	392	235	157	1,176	704	-1,123 472	,	3,996
Tourism, Pension	558	511	47	1,176	1,533	141	6,700	5,167
Tourism, CPP/EI/WCB/HAPSET	1,100	1,012	88	3,300	3,025	275	13,200	10,175
Tourism, Promo materials	667	1,012	667	2,001	3,025	2,001	8,000	8,000
Tourism, Advertising	667	1,815	-1,148	2,001	1,815	186	8,000	6,185
Tourism, Special Projects	6.667	1,813	6.667	20,001	1,813	19,872	,	79.871
Tourism, Jigs and Wheels	0,007	0	0,007	20,001	1,133	-1,133	00,000	-1,133
Train, Salary	0	1,222	-1,222	0	1,222	-1,222	7,200	5,978
Total Tourism	19,384	13,261	6,124	58,152	35,064	23,089	239,800	204,737
Civic Centre Admin, Salary	26,425	30,141	-3,716	79,275	81,593	-2,318	317,100	235,507
Civic Centre Admin, Overtime	833	1,631	-798	2,499	5,039	-2,540	10,000	4,961
Civic Centre Admin, Vacation	2,350	673	1,677	7,050	3,679	3,371	28,200	24,521
Civic Centre Admin, Sick	583	346	237	1,749	4,390	-2,641	7,000	2,610
Civic Centre Admin, Other leave	0	0	0	0	830	-830	0	-830
Civic Centre Admin, Group Insurance	1.100	1,047	53	3.300	3,142	158	13,200	10.058
Civic Centre Admin, Pension	1,692	1,761	-69	5,076	5,289	-213	20,300	15,011
Civic Centre Admin, CPP/EI/WCB/HAPSET	3,267	3,726	-459	9,801	10,886	-1,085	39,200	28,314
Civic Centre Admin, Office supplies	542	188	354	1,626	490	1,136	6,500	6,010
Civic Centre Admin, Photocopier expenses	225	417	-192	675	1,080	-405	2,700	1,620

City of Corner Brook	11 of 24
For the Three Months Ending March 31, 2023	2023-04-27
	2·01 PM

Account	MTD Budget March2023	MTD Actual March2023	MTD Variance	YTD Budget March2023	YTD Actual March2023	YTD Variance	Annual Budget	Remaining Budget
Civic Centre Admin, Promo materials	2,083	4,384	-2,301	6,249	5,524	725	25,000	19,476
Civic Centre Admin, Subscriptions	175	156	19	525	1.436	-911	2.100	664
Civic Centre Admin, Comp network costs	2,192	0	2,192	6,576	960	5,616	26,300	25,340
Civic Centre Admin, Telephone	350	0	350	1,050	1,142	-92	4,200	3,058
Civic Centre Admin, Cell phone	283	0	283	849	250	599	3,400	3,150
Civic Centre Admin, Postage/Courier	0	0	0	0	97	-97	0,100	-97
Civic Centre Admin, Membership fees	0	0	0	0	336	-336	0	-336
Civic Centre Admin, Training	833	0	833	2,499	3,382	-883	10,000	6,618
Civic Centre Admin, Bank Charges	1.083	0	1,083	3,249	0	3,249	13.000	13,000
Civic Centre Operations, Salary	54.625	64,744	-10.119	163,875	154,284	9.591	655.500	501.216
Civic Centre Operations, Overtime	4,167	3,802	365	12,501	8,363	4,138	50,000	41,637
Civic Centre Operations, Vacation	417	0,002	417	1,251	0,000	1,251	5,000	5,000
Civic Centre Operations, Sick	125	0	125	375	0	375	1,500	1,500
Civic Centre Operations, Group Insurance	2.200	2.382	-182	6,600	5,716	884	26,400	20,684
Civic Centre Operations, Pension	2,833	3,271	-438	8,499	7,795	704	34,000	26,205
Civic Centre Operations, CPP/EI/WCB/HAPSET	6,150	8,204	-2,054	18,450	19,369	-919	73,800	54,431
Civic Centre Operations, Cleaning Supplies	2,083	4,825	-2.742	6,249	9,710	-3.461	25.000	15,290
Civic Centre Operations, Clothing/uniforms	583	859	-276	1,749	2,562	-813	7,000	4,438
Civic Centre Operations, City Equip	1,450	0	1.450	4,350	2,333	2,017	17,400	15,067
Civic Centre Operations, Catering	10,583	3,167	7,416	31,750	3,167	28,583	127,000	123,833
Civic Centre Operations, Fire Alarm	417	635	-218	1,251	2,488	-1,237	5,000	2,512
Civic Centre Operations, Propane/Nitrogen	1,458	3,028	-1,570	4,374	6,749	-2,375	17,500	10,751
Civic Centre Operations, Heating Oil	4,167	0	4,167	12,501	0	12,501	50,000	50,000
Civic Centre Operations, Maint supplies	6,250	7,189	-939	18,750	13,516	5,234	75.000	61,484
Civic Centre Operations, Elevator Maintenance	1,083	261	822	3,249	2,802	447	13,000	10,198
Civic Centre Operations, Repairs Recreation Equip	833	0	833	2,499	0	2,499	10,000	10,000
Civic Centre Operations, Snowclearing	5,833	14,107	-8,274	17,499	25,932	-8,433	70,000	44,068
Civic Centre Operations, Hired equipment	667	581	86	2,001	1,029	972	8,000	6,971
Civic Centre Operations, Hired contractor	6,667	4,461	2,206	20,001	7,941	12,060	80,000	72,059
Civic Centre Operations, Hired Electrician	2,083	0	2,083	6,249	0	6,249	25,000	25,000
Civic Centre Operations, Senior Hockey expenses	2,083	61,488	-59,405	6,249	69,194	-62,945	25,000	-44,194
Civic Centre Operations, Electrical	29,092	32,680	-3,588	87,276	100,118	-12,842	349,100	248,982
Civic Centre Operations, Security	3,750	9,698	-5,948	11,250	15,179	-3,929	45,000	29,821
Civic Centre Operations, Special Events	0	250	-250	0	1,350	-1,350	0	-1,350
Civic Centre Building Maint, Maint supplies	8,333	0	8,333	24,999	0	24,999	100,000	100,000
Civic Centre Special Events, Home Show CC	3,333	0	3,333	9,999	0	9,999	40,000	40,000
Total Civic Centre	205,281	270,102	-64,822	615,844	589,142	26,702	2,463,400	1,874,258
Total Recreation Services	257,057	315,691	-58,633	771,170	681,377	89,795	3,419,900	2,738,525
PWWW - Admin, Salary	9,408	9,898	-489	28,225	26,647	1,578	112,900	86,253
PWWW - Admin, Vacation	833	0	833	2,500	3,553	-1,053	10,000	6,447

 City of Corner Brook
 12 of 24

 For the Three Months Ending March 31, 2023
 2023-04-27

 2:01 PM
 2:01 PM

PWWW - Admin, Sick 208 254 4-5 625 254 371 2,500 2,246 209 209 209 197 3 600 591 9 2,400 1,809 2,400	Account	MTD Budget March2023	MTD Actual March2023	MTD Variance	YTD Budget March2023	YTD Actual March2023	YTD Variance	Annual Budget	Remaining Budget				
PWWW - Admin, Group Insurance 200 197 3 600 591 9 2,400 1,809 1,909 1,000 5,673 1,000 1,00	DM/MM - Admin Sick	208	254	45	625	254	271	2 500	2 246				
PWWW - Admin, Pension 625 609 16 1,875 1,827 48 7,500 5,673	,												
PWWW - Admin, CPP/EI/WCB/HAPSET 725 1,228 503 2,175 3,689 1,494 8,700 5,031	•							,	,				
PWWW - Admin, Sately Program 208 0 208 625 594 -329 2 500 10,945 10,945 10,945 10,945 10,945 10,945 10,947 10 10,417 31,250 20,876 10,374 125,000 10,4124 10,417 10 10,417 31,250 20,876 10,374 125,000 10,4124 10,417 10,417 10,417 31,250 20,876 10,374 125,000 10,4124 10,417	,				,	,		,	,				
PWWW - Admin. Give Equip	·		,		,	,		,	,				
PWWW - Admin, Maint supplies		,	,		,			,	,				
PWWW - Admin, Maint supplies 167	. , ,								,				
PWWW - Admin, Office supplies		,						,	,				
PWWW - Admin, Photocopier expenses													
PWWW - Admin, Subscriptions 417 80 337 1,250 80 1,170 5,000 4,920			,			,							
PWWW - Admin, Tools and minor equip 333 0 333 1,000 296 704 4,000 3,704 PWWW - Admin, Telephone 417 0 417 1,250 1,104 146 5,000 3,896 PWWW - Admin, Cell phone 583 0 583 1,750 1,127 623 7,000 5,873 PWWW - Admin, Cell phone 583 0 583 1,750 1,127 623 7,000 5,873 PWWW - Admin, Conference fees 46 626 -580 137 626 -488 550 -76 7,000								,					
PWWW - Admin, Telephone	·				,		,	,	,				
PWWW - Admin, Cell phone 583 0 583 1,750 1,127 623 7,000 5,873 1,750 1,127 623 7,000 5,873 1,750 1,224 1,255					,			,	,				
PWWW - Admin, Membership fees 175 250 -75 525 876 -351 2,100 1,224	, ·				,	,		,	,				
PWWW - Admin, Conference fees													
PWWW - Training													
PWWW - Training													
PWWW - P/W Admin, Salary 49,192 51,898 -2,706 147,575 152,568 4,993 590,300 437,732 PWWW - P/W Admin, Overtime 3,258 3,477 -219 9,775 10,546 -771 39,100 28,554 PWWW - P/W Admin, Vacation 4,375 752 3,623 13,125 4,152 8,973 52,500 48,348 PWWW - P/W Admin, Sick 1,092 2,190 -1,098 3,275 7,102 -3,827 13,100 5,998 PWWW - P/W Admin, Group Insurance 2,092 2,288 -196 6,275 6,444 -169 25,100 18,656 PWWW - P/W Admin, CPP/EI/WCB/HAPSET 6,033 7,155 -1,121 18,100 20,602 -2,502 72,400 51,798 PWWW - P/W Admin, Office supplies 667 26 641 2,000 1,370 630 8,000 6,630 PWWW - P/W Admin, Special Events Grants 150 0 150 450 0 450 1,800 10,000 5pecial Events, Salary Special Events, Vacation 42 0 42 0 42 125 0 125 500 500 Special Events, Group Insurance 33 0 33 100 0 100 400 400 Special Events, Group Insurance 3,000 2,000 Special Events, CPP/EI/WCB/HAPSET 167 0 167 0 167 0 167 0 167 0 1750 0 180,000 1,250 1,250 1,000 1,000 1,000 1,000 5pecial Events, Group Insurance 33 0 33 100 0 125 500 500 5pecial Events, Group Insurance 33 0 33 0 33 100 0 100 100 400 4	, ,			,	,	-	,						
PWWW - P/W Admin, Overtime 3,258 3,477 -219 9,775 10,546 -771 39,100 28,554 PWWW - P/W Admin, Vacation 4,375 752 3,623 13,125 4,152 8,973 52,500 48,348 PWWW - P/W Admin, Sick 1,092 2,190 -1,098 3,275 7,102 -3,827 13,100 5,998 PWWW - P/W Admin, Group Insurance 2,092 2,288 -196 6,275 6,444 -169 25,100 18,656 PWWW - P/W Admin, Pension 3,375 3,343 32 10,125 9,460 665 40,500 31,040 PWWW - P/W Admin, CPP/EI/WCB/HAPSET 6,033 7,155 -1,121 18,100 20,602 -2,502 72,400 51,798 PWWW - P/W Admin, Office supplies 667 26 641 2,000 1,370 630 8,000 6,630 PWWW - P/W Admin, Photocopier expenses 275 416 -141 825 744 81 3,300 2,556 PWWW - P/W Admin, Special Eve	Total PWWW Admin	28,970	16,405	12,567	86,912	66,122	20,789	347,650	281,527				
PWWW - P/W Admin, Overtime 3,258 3,477 -219 9,775 10,546 -771 39,100 28,554 PWWW - P/W Admin, Vacation 4,375 752 3,623 13,125 4,152 8,973 52,500 48,348 PWWW - P/W Admin, Sick 1,092 2,190 -1,098 3,275 7,102 -3,827 13,100 5,998 PWWW - P/W Admin, Group Insurance 2,092 2,288 -196 6,275 6,444 -169 25,100 18,656 PWWW - P/W Admin, Pension 3,375 3,343 32 10,125 9,460 665 40,500 31,040 PWWW - P/W Admin, CPP/EI/WCB/HAPSET 6,033 7,155 -1,121 18,100 20,602 -2,502 72,400 51,798 PWWW - P/W Admin, Office supplies 667 26 641 2,000 1,370 630 8,000 6,630 PWWW - P/W Admin, Photocopier expenses 275 416 -141 825 744 81 3,300 2,556 PWWW - P/W Admin, Special Eve	PWWW - P/W Admin. Salary	49.192	51.898	-2.706	147.575	152.568	-4.993	590.300	437.732				
PWWW - P/W Admin, Vacation 4,375 752 3,623 13,125 4,152 8,973 52,500 48,348 PWWW - P/W Admin, Sick 1,092 2,190 -1,098 3,275 7,102 -3,827 13,100 5,998 PWW - P/W Admin, Group Insurance 2,092 2,288 -196 6,275 6,444 -169 25,100 18,656 PWWW - P/W Admin, Pension 3,375 3,343 32 10,125 9,460 665 40,500 31,040 PWWW - P/W Admin, CPP/EI/WCB/HAPSET 6,033 7,155 -1,121 18,100 20,602 -2,502 72,400 51,798 PWWW - P/W Admin, Office supplies 667 26 641 2,000 1,370 630 8,000 6,630 PWWW - P/W Admin, Photocopier expenses 275 416 -141 825 744 81 3,300 2,556 PWWW - P/W Admin, Special Events Grants 150 0 150 450 0 450 1,800 1,800 1,800 <td <="" colspan="4" td=""><td></td><td>,</td><td></td><td>,</td><td></td><td></td><td></td><td>,</td><td></td></td>	<td></td> <td>,</td> <td></td> <td>,</td> <td></td> <td></td> <td></td> <td>,</td> <td></td>					,		,				,	
PWWW - P/W Admin, Group Insurance 2,092 2,288 -196 6,275 6,444 -169 25,100 18,656 PWWW - P/W Admin, Pension 3,375 3,343 32 10,125 9,460 665 40,500 31,040 PWWW - P/W Admin, CPP/EI/WCB/HAPSET 6,033 7,155 -1,121 18,100 20,602 -2,502 72,400 51,798 PWWW - P/W Admin, Office supplies 667 26 641 2,000 1,370 630 8,000 6,630 PWWW - P/W Admin, Photocopier expenses 275 416 -141 825 744 81 3,300 2,556 PWWW - P/W Admin, Special Events Grants 150 0 150 450 0 450 1,800 1,800 Total Public Works Payroll 70,509 71,545 -1,037 211,525 212,988 -1,462 846,100 633,113 Special Events, Salary 833 0 833 2,500 0 2,500 10,000 10,000 Special Eve	PWWW - P/W Admin, Vacation	4,375	752	3,623	13,125	4,152	8,973	52,500	48,348				
PWWW - P/W Admin, Pension 3,375 3,343 32 10,125 9,460 665 40,500 31,040 PWWW - P/W Admin, CPP/EI/WCB/HAPSET 6,033 7,155 -1,121 18,100 20,602 -2,502 72,400 51,798 PWWW - P/W Admin, Office supplies 667 26 641 2,000 1,370 630 8,000 6,630 PWWW - P/W Admin, Photocopier expenses 275 416 -141 825 744 81 3,300 2,556 PWWW - P/W Admin, Special Events Grants 150 0 150 450 0 450 1,800 1,800 Total Public Works Payroll 70,509 71,545 -1,037 211,525 212,988 -1,462 846,100 633,113 Special Events, Salary 833 0 833 2,500 0 2,500 10,000 10,000 Special Events, Overtime 417 0 417 1,250 0 1,250 5,000 5,000 Special Events, Vacation	PWWW - P/W Admin, Sick	1,092	2,190	-1,098	3,275	7,102	-3,827	13,100	5,998				
PWWW - P/W Admin, CPP/EI/WCB/HAPSET 6,033 7,155 -1,121 18,100 20,602 -2,502 72,400 51,798 PWWW - P/W Admin, Office supplies 667 26 641 2,000 1,370 630 8,000 6,630 PWWW - P/W Admin, Photocopier expenses 275 416 -141 825 744 81 3,300 2,556 PWWW - P/W Admin, Special Events Grants 150 0 150 450 0 450 1,800 1,800 Total Public Works Payroll 70,509 71,545 -1,037 211,525 212,988 -1,462 846,100 633,113 Special Events, Salary 833 0 833 2,500 0 2,500 10,000 10,000 Special Events, Overtime 417 0 417 1,250 0 1,250 5,000 5,000 Special Events, Vacation 42 0 42 125 0 125 500 500 Special Events, Group Insurance 33 </td <td>PWWW - P/W Admin, Group Insurance</td> <td>2,092</td> <td>2,288</td> <td>-196</td> <td>6,275</td> <td>6,444</td> <td>-169</td> <td>25,100</td> <td>18,656</td>	PWWW - P/W Admin, Group Insurance	2,092	2,288	-196	6,275	6,444	-169	25,100	18,656				
PWWW - P/W Admin, Office supplies 667 26 641 2,000 1,370 630 8,000 6,630 PWWW - P/W Admin, Photocopier expenses 275 416 -141 825 744 81 3,300 2,556 PWWW - P/W Admin, Special Events Grants 150 0 150 450 0 450 0 450 1,800 1,800 1,800	PWWW - P/W Admin, Pension	3,375	3,343	32	10,125	9,460	665	40,500	31,040				
PWWW - P/W Admin, Office supplies 667 26 641 2,000 1,370 630 8,000 6,630 PWWW - P/W Admin, Photocopier expenses 275 416 -141 825 744 81 3,300 2,556 PWWW - P/W Admin, Special Events Grants 150 0 150 450 0 450 0 450 1,800 1,800 1,800	PWWW - P/W Admin, CPP/EI/WCB/HAPSET	6,033	7,155	-1,121	18,100	20,602	-2,502	72,400	51,798				
PWWW - P/W Admin, Special Events Grants 150 0 150 450 0 450 1,800 1,800 Total Public Works Payroll 70,509 71,545 -1,037 211,525 212,988 -1,462 846,100 633,113 Special Events, Salary 833 0 833 2,500 0 2,500 10,000 10,000 Special Events, Overtime 417 0 417 1,250 0 1,250 5,000 5,000 Special Events, Vacation 42 0 42 125 0 125 500 500 Special Events, Group Insurance 33 0 33 100 0 100 400 400 Special Events, Pension 42 0 42 125 0 125 500 500 Special Events, CPP/EI/WCB/HAPSET 167 0 167 500 0 500 2,000 2,000 Special Events, City Equip 250 0 250 750 0	PWWW - P/W Admin, Office supplies	667		641	2,000	1,370	630	8,000	6,630				
Total Public Works Payroll 70,509 71,545 -1,037 211,525 212,988 -1,462 846,100 633,113	PWWW - P/W Admin, Photocopier expenses	275	416	-141	825	744	81	3,300	2,556				
Special Events, Salary 833 0 833 2,500 0 2,500 10,000 10,000 Special Events, Overtime 417 0 417 1,250 0 1,250 5,000 5,000 Special Events, Vacation 42 0 42 125 0 125 500 500 Special Events, Group Insurance 33 0 33 100 0 100 400 400 Special Events, Pension 42 0 42 125 0 125 500 500 Special Events, CPP/EI/WCB/HAPSET 167 0 167 500 0 500 2,000 2,000 Special Events, City Equip 250 0 250 750 0 750 3,000 3,000	PWWW - P/W Admin, Special Events Grants	150	0	150	450	0	450	1,800	1,800				
Special Events, Overtime 417 0 417 1,250 0 1,250 5,000 5,000 5,000 Special Events, Vacation 42 0 42 125 0 125 500 500 Special Events, Group Insurance 33 0 33 100 0 100 400 400 Special Events, Pension 42 0 42 125 0 125 500 500 Special Events, CPP/EI/WCB/HAPSET 167 0 167 500 0 500 2,000 2,000 Special Events, City Equip 250 0 250 750 0 750 3,000 3,000	Total Public Works Payroll	70,509	71,545	-1,037	211,525	212,988	-1,462	846,100	633,113				
Special Events, Overtime 417 0 417 1,250 0 1,250 5,000 5,000 5,000 Special Events, Vacation 42 0 42 125 0 125 500 500 Special Events, Group Insurance 33 0 33 100 0 100 400 400 Special Events, Pension 42 0 42 125 0 125 500 500 Special Events, CPP/EI/WCB/HAPSET 167 0 167 500 0 500 2,000 2,000 Special Events, City Equip 250 0 250 750 0 750 3,000 3,000	Special Events, Salary	833	0	833	2.500	0	2,500	10.000	10.000				
Special Events, Vacation 42 0 42 125 0 125 500 500 Special Events, Group Insurance 33 0 33 100 0 100 400 400 Special Events, Pension 42 0 42 125 0 125 500 500 Special Events, CPP/EI/WCB/HAPSET 167 0 167 500 0 500 2,000 2,000 Special Events, City Equip 250 0 250 750 0 750 3,000 3,000	· · · · · · · · · · · · · · · · · · ·				,		,		,				
Special Events, Group Insurance 33 0 33 100 0 100 400 400 Special Events, Pension 42 0 42 125 0 125 500 500 Special Events, CPP/EI/WCB/HAPSET 167 0 167 500 0 500 2,000 2,000 Special Events, City Equip 250 0 250 750 0 750 3,000 3,000	. ,												
Special Events, Pension 42 0 42 125 0 125 500 500 Special Events, CPP/EI/WCB/HAPSET 167 0 167 500 0 500 2,000 2,000 Special Events, City Equip 250 0 250 750 0 750 3,000 3,000		33	0		100	0	100						
Special Events, CPP/EI/WCB/HAPSET 167 0 167 500 0 500 2,000 2,000 Special Events, City Equip 250 0 250 750 0 750 3,000 3,000													
Special Events, City Equip 250 0 250 750 0 750 3,000 3,000		167	0	167	500	0	500	2,000	2.000				
	•					-			,				
						111			,				

City of Corner Brook For the Three Months Ending March 31, 2023

Account	MTD Budget March2023	MTD Actual March2023	MTD Variance	YTD Budget March2023		YTD Variance	Annual Budget	Remaining Budget
Total Special Events Salary	1,792	59	1,733	5,375	111	5,264	21,500	21,389
PWWW - W/S Admin, Salary	24,358	25,281	-923	73,075	72,020	1,055	292,300	220,280
PWWW - W/S Admin, Overtime	750	569	181	2,250	1,268	982	9,000	7,732
PWWW - W/S Admin, Vacation	2,167	0	2,167	6,500	3,701	2,799	26,000	22,299
PWWW - W/S Admin, Sick	542	1,186	-644	1,625	3,427	-1,802	6,500	3,073
PWWW - W/S Admin, Group Insurance	917	1,195	-278	2,750	3,634	-884	11,000	7,366
PWWW - W/S Admin, Pension	1,625	1,566	59	4,875	4,754	121	19,500	
PWWW - W/S Admin, CPP/EI/WCB/HAPSET	2,833	3,148	-315	8,500	9,520	-1,020	34,000	24,480
PWWW - W/S Admin, Office supplies	8	0	8	25	0	25	100	100
Total Water & Sewer Salary	33,200	32,945	255	99,600	98,324	1,276	398,400	300,076
Clothing allowance, Inventory	1,667	392	1,274	5,000	3,722	1,278	20,000	16,278
Total Clothing Allowance	1,667	392	1,274	5,000	3,722	1,278	20,000	16,278
IPW - Other payroll, AP Severance								
PWWW - Other payroll, Salary	11,450	20,412	-8,962	34,350	32,429	1,921	137,400	104,971
PWWW - Other payroll, Overtime	500	233	267	1,500	1,228	272	6,000	4,772
PWWW - Other payroll, Vacation	15,175	6,403	8,772	45,525	17,004	28,521	182,100	165,096
PWWW - Other payroll, Sick	15,417	14,136	1,281	46,251	32,889	13,362	185,000	152,111
PWWW - Other payroll, Other leave	442	135	307	1,326	1,532	-206	5,300	,
PWWW - Other payroll, Group Insurance	1,425	851	574	4,275	1,829	2,446		
PWWW - Other payroll, Pension	1,683	967	716	5,049	2,368	2,681	20,200	
PWWW - Other payroll, CPP/EI/WCB/HAPSET	3,683	2,599	1,084	11,049	5,590	5,459	44,200	
PWWW - Other payroll, PPE	342	174	168	1,026	235	791	4,100	
PWWW - Other payroll, Inventory	133	126	7	399	255	144	1,600	
PWWW - Other payroll, Medicals	83	60	23	249	60	189	1,000	940
TotalPWWW Other Payroll	50,333	46,096	4,237	150,999	95,419	55,580	604,000	508,581
Total PWWW Admin	186,471	167,442	19,029	559,411	476,686	82,725	2,237,650	1,760,964
PWWW - Brook Street Building, Maint supplies	125	0	125	375	0	375	1,500	1,500
PWWW - Brook Street Building, Electrical	1,000	951	49	3,000	2,612	388		
PWWW - Bldg - Charles St, Salary	833	3,956	-3,123	2,499	3,956	-1,457	10,000	,
PWWW - Bldg - Charles St, Heating Oil	833	0	833	2,499	4,890	-2,391	10,000	,
PWWW - Bldg - Charles St, Maint supplies	2,917	11,177	-8,260	8,751	20,995	-12,244	35,000	
PWWW - Bldg - Charles St, Inventory	167	143	24	501	381	120	,	,
PWWW - Bldg - Charles St, Cleaning services	2,500	5,003	-2,503	7,500	7,941	-441	30,000	,
PWWW - Bldg - Charles St, Electrical	6,250	2,297	3,953	18,750	19,821	-1,071		
PWWW - Bldg - City Hall, Salary	0	0	0	0	-158	158		
PWWW - Bldg - City Hall, Maint supplies	10,417	7,679	2,738	31,251	24,500	6,751	125,000	100,500

City of Corner Brook	14 of 24
For the Three Months Ending March 31, 2023	2023-04-27
	2·01 PM

Account	MTD Budget March2023	MTD Actual March2023	MTD Variance	YTD Budget March2023	YTD Actual March2023	YTD Variance	Annual Budget	Remaining Budget
DWWWW DIT OF HILL		40	40	•	40	40		40
PWWW - Bldg - City Hall, Inventory	0	18	-18	0	18	-18	120,000	
PWWW - Bldg - City Hall, Cleaning services	11,500	10,194	1,306	34,500	30,740	3,760	138,000	107,260
PWWW - Bldg - City Hall, Snowclearing	708	2,607	-1,899	2,124	11,751	-9,627	8,500	-3,251
PWWW - Bldg - City Hall, Electrical	15,417	23,845	-8,428	46,251	57,345	-11,094	185,000	127,655
PWWW - Other Bldgs, Salary	208	284 0	-76	624	956	-332	2,500	1,544
PWWW - Other Bldgs, City Equip	83	81	83	249	150 861	99	1,000	850
PWWW - Other Bldgs, Maint supplies PWWW - 2 Allens Rd, Electrical	600 417	1,000	519 -583	1,800	3,132	939	7,200 5,000	6,339 1,868
· ·	708	1,000		1,251	3,366	-1,881	,	,
PWWW - 77 Premier Dr, Electrical	708 208	1,150	-442 208	2,124 624	3,366	-1,242	8,500	5,134
PWWW - Connors Rd, Salary		-			•	624	2,500	2,500
PWWW - Connors Rd, City Equip	208	0	208	624	0	624	2,500	2,500
PWWW - Connors Rd, Maint supplies	83	0	83	249	0	249	1,000	1,000
PWWW - Connors Rd, Electrical	667	122	545	2,001	611	1,390	8,000	7,389
PWWW - Curling Club, Maint supplies	0	132	-132	0	189	-189	0	-189
PWWW - Curling Club, Electrical	2,917	4,792	-1,875	8,751	12,807	-4,056	35,000	22,193
PWWW - Wellington Street Compl, Salary	583	0	583	1,749	0	1,749	7,000	7,000
PWWW - Wellington Street Compl, Maint supplies	417	0	417	1,251	563	688	5,000	4,437
PWWW - Wellington Street Compl, Electrical	1,125	2,281	-1,156	3,375	6,377	-3,002	13,500	7,123
PWWW - Bldg MBP, Maint supplies	167	732	-565	501	807	-306	2,000	1,193
PWWW - Bldg MBP, Electrical	1,250	1,077	173	3,750	2,744	1,006	15,000	
PWWW - Bldg MBP, Security	0	0	0	0	411	-411	0	-411
PWWW - Museum, Salary	0	5,876	-5,876	0	5,876	-5,876	0	-5,876
PWWW - Museum, Maint supplies	417	365	52	1,251	2,190	-939	5,000	2,810
PWWW - Bldg Bartlett's Pt, Maint supplies	417	0	417	1,251	0	1,251	5,000	5,000
PWWW - Bldg Bartlett's Pt, Electrical	150	118	32	450	393	57	1,800	1,407
PWWW - New Salt Shed, Maint supplies	83	0	83	249	0	249	1,000	1,000
PWWW - New Salt Shed, Electrical	292	419	-127	876	1,278	-402	3,500	2,222
Total Building Maintenance	63,667	86,299	-22,635	191,001	227,503	-36,501	764,000	536,498
PWWW - Street Lights, Electrical	53,333	48,741	4,593	160,000	146,429	13,571	640,000	493,571
PWWW - Heritage lights, Maint supplies	417	46,741	4,593	1,250	5,164	-3,914	5,000	-164
PWWW - Heritage lights, Hired contractor	2,500	0	2,500	7,500	-7,804	15,304	30,000	37,804
PWWW - Heritage lights, Electrical	1,000	1,036	-36	3,000	3,550	-550	12,000	8,450
	1,000	1,030	-50	3,000	3,330	-550	12,000	0,430
Total Street Lighting	57,250	49,777	7,473	171,750	147,339	24,410	687,000	539,660
DMMANN/ Street Maint Solony	•	200	200	^	200	200	0	200
PWWW- Street Maint, Salary	0	289 0	-289	0	289 0	-289	1 000	-289 1.000
PWWW - Gravel St Main, Salary	0	-	0	-	-	0	1,000	1,000
PWWW - Gravel St Main, City Equip	-	0	0	0	78	-78	10,000	-78 10.000
PWWW - Gravel St Main, Maint supplies	0	0	0	0	0	0	10,000	10,000
PWWW - Gravel St Main, Hired equipment	0	-	0	-	0	0	10,000	10,000
PWWW - Streets Maint, Salary	5,000	32,088 0	-27,088	15,000	54,026	-39,026	200,000	145,974
PWWW - Streets Maint, City Equip	5,000	Ü	5,000	15,000	3,757	11,243	60,000	56,243

City of Corner Brook	15 of 24
For the Three Months Ending March 31, 2023	2023-04-27
	2·01 PM

Account	MTD Budget March2023	MTD Actual March2023	MTD Variance	YTD Budget March2023	YTD Actual March2023	YTD Variance	Annual Budget	Remaining Budget
PWWW - Streets Maint, Maint supplies	8,333	12,347	-4,014	24,999	18,331	6,668	100,000	81,669
PWWW - Streets Maint, Inventory	417	372	45	1,251	762	489	5,000	4,238
PWWW - Streets Maint, Hired equipment	833	6,894	-6,061	2,499	6,894	-4,395	10,000	3,106
PWWW - W/S Pave Cuts, Salary	5,000	4,043	957	5,000	6,314	-1,314	50,000	43,686
PWWW - W/S Pave Cuts, City Equip	1,000	0	1,000	1,000	1,590	-590	20,000	18,410
PWWW - W/S Pave Cuts, Maint supplies	500	0	500	500	3,449	-2,949	10,000	6,551
PWWW - W/S Pave Cuts, Hired equipment	500	0	500	500	0	500	4,000	4,000
PWWW - W/S Pave Cuts, Hired contractor	40,000	0	40,000	80,000	0	80,000	400,000	400,000
PWWW - Sod repair, Salary	0	0	0	0	0	0	1,500	1,500
PWWW - Sod repair, Maint supplies	0	0	0	0	0	0	1,500	1,500
PWWW - Sod repair, Hired equipment	0	0	0	0	0	0	500	500
PWWW - Sod repair, Hired contractor	0	0	0	0	0	0	50,000	50,000
PWWW - Curb and sidewalk main, Salary	0	0	0	0	0	0	100,000	100,000
PWWW - Curb and sidewalk main, City Equip	0	0	0	0	0	0	10,000	10,000
PWWW - Curb and sidewalk main, Maint supplies	0	4,035	-4,035	0	4,035	-4,035	45,000	40,965
PWWW - Curb and sidewalk main, Hired equipment	0	0	0	0	0	0	10,000	10,000
Oper - Curb and sidewalk main, Hired contractor	1,000	0	1,000	3,000	0	3,000	35,000	35,000
PWWW - Maint Manhole/catch bas, Salary	3,000	0	3,000	9,000	0	9,000	50,000	50,000
PWWW - Maint Manhole/catch bas, City Equip	400	0	400	1,200	58	1,142	10,000	9,942
PWWW - Maint Manhole/catch bas, Maint supplies	1,500	0	1,500	4,000	0	4,000	25,000	25,000
PWWW - Maint Manhole/catch bas, Inventory	100	0	100	300	0	300	4,000	4,000
PWWW - Maint Manhole/catch bas, Hired equipment	167	0	167	500	0	500	2,000	2,000
PWWW - Maint of Guardrails, Salary	0	0	0	0	0	0	18,000	18,000
PWWW - Maint of Guardrails, City Equip	0	0	0	0	0	0	10,000	10,000
PWWW - Maint of Guardrails, Maint supplies	0	0	0	0	0	0	18,000	18,000
PWWW - Maint of Guardrails, Hired equipment	0	0	0	0	0	0	3,500	3,500
PWWW - Maint of steps/walkways, Salary PWWW - Maint of steps/walkways, City Equip	0	0	0	0	0	0	500 200	500 200
PWWW - Maint of steps/walkways, Maint supplies	0	0	0	0	0	0	300	300
Total Street Maintenance	72,750	60.068	12,682	163,749	99,583	64,166	1,275,000	1,175,417
	,		,	/		,	, -,	,,
PWWW - Streets-Snow, Salary	77,000	73,888	3,112	269,500	247,076	22,424	385,000	137,924
PWWW - Streets-Snow, City Equip	62,000	0	62,000	204,000	100,537	103,463	290,000	189,463
PWWW - Streets-Snow, Maint supplies	10,000	0	10,000	35,000	0	35,000	50,000	50,000
PWWW - Streets-Snow, Inventory	0	0	0	0	7	-7	0	-7
PWWW - Streets-Snow, Hired equipment	4,000	17,497	-13,497	14,000	53,145	-39,145	20,000	-33,145
PWWW - Streets-Snow, Meal Vouchers	700	379	322	2,450	2,001	449	3,500	1,499
PWWW - Streets-Snow, Damage claims	1,500	274	1,226	5,250	274	4,976	7,500	7,226
PWWW - Streets-Snow, Lease	72,000	95,444	-23,444	252,000	286,332	-34,332	360,000	73,668
PWWW - Sanding, Salary	22,000	30,017	-8,017	77,000	86,067	-9,067	110,000	23,933
PWWW - Sanding, City Equip	15,000	0	15,000	52,500	25,594	26,906	75,000	49,406
PWWW - Sanding, Maint supplies	400	176	224	1,400	537	863	2,000	1,463
PWWW - Sanding, Inventory	7,000	0	7,000	24,500	40	24,460	35,000	34,960
PWWW - Salting, Salary	29,000	34,437	-5,437	101,500	81,585	19,915	145,000	63,415

City of Corner Brook For the Three Months Ending March 31, 2023

Account	MTD Budget March2023	MTD Actual March2023	MTD Variance	YTD Budget March2023	YTD Actual March2023	YTD Variance	Annual Budget	Remaining Budget
PWWW - Salting, City Equip	12,000	0	12,000	42,000	32,505	9,495	60,000	27,495
PWWW - Salting, Maint supplies	200	11	189	700	396	304	1,000	604
PWWW - Salting, Inventory	53,000	0	53,000	185,500	0	185,500	265,000	265,000
PWWW - Snow/Business Area, Salary	2,000	0	2,000	7,000	5,692	1,308	10.000	4,308
PWWW - Snow/Business Area, City Equip	3,000	0	3,000	10,500	3,806	6,694	15,000	11,194
PWWW - Ice cutting/remove, Salary	2,400	480	1,920	8,400	480	7,920	12,000	11,520
PWWW - Ice cutting/remove, City Equip	3,000	0	3,000	10,500	193	10,307	15,000	14,807
PWWW - Snow Remove City Parking, Salary	400	0	400	1,400	0	1,400	2,000	2,000
PWWW - Snow Remove City Parking, Hired equipment	200	0	200	700	0	700	1,000	1,000
PWWW - Snow clearing Contracts, Hired equipment	12,000	0	12.000	42,000	0	42,000	60,000	60.000
PWWW - Damage Claims, Maint supplies	1,700	0	1,700	5,950	0	5,950	8,500	8,500
PWWW - Damage Claims, Hired equipment	0	0	0	0,330	418	-418	0,500	-418
PWWW - Steps/walkways, Salary	1,000	3,687	-2,687	3,500	10,592	-7.092	5,000	-5,592
PWWW - Steps/walkways, City Equip	200	0,007	200	700	189	511	1,000	811
PWWW - Anti icing, City Equip	0	0	0	0	63	-63	0	-63
Ice Rinks - Maint/Construction, Salary	0	754	-754	0	7,722	-7,722	0	-7,722
Ice Rinks - Maint/Construction, City Equip	300	754	300	1,050	508	542		992
Ice Rinks - Maint/Construction, Maint supplies	500	0	500	1,750	32	1,718	2,500	2,468
Total Snow Clearing	392.500	257,044	135,457	1,360,750	945,791	414,959	1,942,500	996,709
Total Chon Gloding	002,000	207,011	100,107	1,000,700	010,701	111,000	1,012,000	000,700
PWWW - Traffic lights, Maint supplies	0	1,339	-1,339	0	1,339	-1,339	0	-1,339
PWWW - Traffic lights, Hired contractor	2,500	1,711	789	7,500	8,619	-1,119	30,000	21,381
PWWW - Traffic lights, Electrical	833	1,066	-233	2,499	3,242	-743	10,000	6,758
PWWW -Street Sign Maint, Salary	4,167	5,971	-1,805	12,500	14,187	-1,687	50,000	35,813
PWWW -Street Sign Maint, City Equip	833	0	833	2,500	1,464	1,036	10,000	8,536
PWWW -Street Sign Maint, Maint supplies	83	0	83	250	, 0	250	1,000	1,000
PWWW -Street Sign Maint, Inventory	42	0	42	125	0	125	500	500
PWWW -Street markings, Salary	0	0	0	0	0	0	3,000	3,000
PWWW -Street markings, City Equip	0	0	0	0	0	0	500	500
PWWW -Street markings, Maint supplies	0	0	0	0	0	0	1,500	1,500
PWWW -Street markings, Hired contractor	0	0	0	0	0	0	135,800	135,800
PWWW - Traffic flaggers, Salary	0	7,820	-7,820	0	16,163	-16,163	90,000	73,837
PWWW - Traffic flaggers, City Equip	833	0	833	2,500	858	1,642	,	9,142
				,		,-	-,	
Total Traffic Control	9,291	17,907	-8,616	27,874	45,872	-17,999	342,300	296,427
				•	•		·	
PWWW - Maint open ditches, Salary	833	0	833	2,500	0	2,500	10,000	10,000
PWWW - Maint open ditches, City Equip	83	0	83	250	0	250	1,000	1,000
PWWW - Maint open ditches, Maint supplies	167	0	167	500	0	500	2,000	2,000
PWWW - Maint open ditches, Hired equipment	833	0	833	2,500	320	2,180	10,000	9,680
PWWW - Flood control, Salary	3,888	6,882	-2,994	11,663	13,539	-1,876	46,650	33,111
PWWW - Flood control, City Equip	625	0	625	1,875	981	894	7,500	6,519
PWWW - Flood control, Maint supplies	417	22	395	1,250	86	1,164	5,000	4,914
PWWW - Flood control, Inventory	83	57	26	250	168	82	1,000	832
PWWW - Flood control, Hired equipment	833	0	833	2,500	724	1,776	10,000	9,276

 City of Corner Brook
 17 of 24

 For the Three Months Ending March 31, 2023
 2023-04-27

 2:01 PM
 2:01 PM

Account	MTD Budget March2023	MTD Actual March2023	MTD Variance	YTD Budget March2023	YTD Actual March2023	YTD Variance	Annual Budget	Remaining Budget
Total Drainage	7,762	6,961	802	23,288	15,818	7,469	93,150	77,332
PWWW - Dust control, Salary	0	0	0	0	0	0	700	700
PWWW - Dust control, City Equip	0	0	0	0	0	0	500	500
PWWW - Street cleaning, Salary	0	0	0	0	0	0	60,000	60,000
PWWW - Street cleaning, City Equip	0	0	0	0	0	0	30,000	30,000
PWWW - Street cleaning, Maint supplies	0	0	0	0	0	0	500	500
PWWW - Street cleaning, Fall Leaf	0	0	0	0	0	0	10,000	10,000
PWWW - Spring clean up, Salary	0	0	0	0	0	0	85,000	85,000
PWWW - Spring clean up, City Equip	0	0	0	0	0	0	40,000	-,
PWWW - Storm sewer repair, Salary	2,542	0	2,542	7,625	140	7,485	30,500	
PWWW - Storm sewer repair, City Equip	500	0	500	1,500	0	1,500	6,000	,
PWWW - Storm sewer repair, Maint supplies	2,125	0	2,125	6,375	0	6,375	25,500	,
PWWW - Storm sewer repair, Inventory	42	0	42	126	0	126	500	
PWWW - Storm sewer repair, Hired equipment	1,250	0	1,250	3,750	1,552	,	15,000	,
PWWW - Storm sewer cleaning, Salary	2,917	0	2,917	8,750	0	8,750	35,000	
PWWW - Storm sewer cleaning, City Equip	3,333	0	3,333	10,000	0	10,000	40,000	40,000
Total Storm Sewer Cleaning	12,709	0	12,709	38,126	1,692	36,435	379,200	377,509
Total Public Works	552,262	391,757	160,507	1,785,537	1,256,095	529,440	4,719,150	3,463,054
Garbage collect, Tipping fees	58,333	93,088	-34,755	175,000	150,477	24,523	700,000	549,523
Garbage collect, Hired contractor	56,250	55,847	403	168,750	168,041	709	675,000	,
Carbage conect, rined contractor	30,230	33,647	403	100,730	100,041	709	073,000	300,939
Total Garbage Collect & Disposal	114,583	148,935	-34,351	343,750	318,518	25,233	1,375,000	1,056,483
Water treat plant, Salary	18,492	25,389	-6.898	55,475	56,367	-892	221,900	165,533
Water treat plant, Overtime	1,250	3,104	-1,854	3,750	7,367	-3,617	15,000	,
Water treat plant, Vacation	1,567	0,101	1,567	4,700	161	4,539	18,800	,
Water treat plant, Sick	392	2,873	-2,482	1,175	5,761	-4,586	4,700	,
Water treat plant, Group Insurance	592	1,115	-523	1,775	2,412	,	7,100	,
Water treat plant, Pension	1,175	1,399	-224	3,525	3,255	270	14,100	,
Water treat plant, CPP/EI/WCB/HAPSET	1,958	3,446	-1,487	5,875	7,978	-2,103	23,500	,
Water treat plant, Computer Supplies	3,333	3,183	150	10,000	14,576	-4,576	40,000	25,424
Water treat plant, Other chemicals	92,500	46,762	45,738	277,500	255,854	21,646	1,110,000	
Water treat plant, City Equip	625	0	625	1,875	875	1,000	7,500	6,625
Water treat plant, Maint supplies	18,333	75,004	-56,670	55,000	97,255	-42,255	220,000	122,745
Water treat plant, Inventory	1,667	1,529	137	5,000	3,758	1,242	20,000	
Water treat plant, Telephone	167	0	167	500	1,022	-522	2,000	978
Water treat plant, Electrical	17,083	18,955	-1,871	51,250	56,305	-5,055	205,000	148,695

City of Corner Brook	18 of 24
For the Three Months Ending March 31, 2023	2023-04-27
	2:01 PM

Account	MTD Budget March2023	MTD Actual March2023	MTD Variance	YTD Budget March2023		YTD Variance	Annual Budget	Remaining Budget
Total Water Treatment Plant	159,134	182,759	-23,626	477,400	512,946	-35,544	1,909,600	1,396,656
PWWW - Chlorine/Feeders, Salary	5,000	11,218	-6,218	15,000	27,056	-12,056	60,000	32,944
PWWW - Chlorine/Feeders, Chlorine	500	0	500	1,500	0	1,500	6,000	6,000
PWWW - Chlorine/Feeders, City Equip	833	0	833	2,499	2,221	278	10,000	7,779
PWWW - Chlorine/Feeders, Maint supplies	2,667	5,099	-2,432	8,001	6,276	1,725	32,000	,
PWWW - Chlorine/Feeders, Hired equipment	0	872	-872	0	872	-872	0	-872
PWWW - Chlorine/Feeders, Electrical	1,667	2,268	-601	5,001	5,959	-958	20,000	14,041
Total Purification Treatment	10,667	19,457	-8,790	32,001	42,384	-10,383	128,000	85,616
PWWW - Maint Hydrants/valves, Salary	5,833	1,893	3,941	17,500	10,318	7,182	70,000	59,682
PWWW - Maint Hydrants/valves, City Equip	1,667	0	1,667	5,000	111	4,889	20,000	19,889
PWWW - Maint Hydrants/valves, Maint supplies	4,583	220	4,363	13,750	3,066	10,684	55,000	,
PWWW - Maint Hydrants/valves, Inventory	0	0	0	0	161	-161	0	
PWWW - Main Line Repairs, Salary	7,500	16,033	-8,533	22,500	41,203	-18,703	90,000	
PWWW - Main Line Repairs, City Equip	1,667	0	1,667	5,000	5,203	-203	20,000	14,797
PWWW - Main Line Repairs, Maint supplies	2,917	2,370	547	8,750	4,641	4,109	35,000	30,359
PWWW - Main Line Repairs, Inventory	667	676	-9	2,000	1,501	499	8,000	6,499
PWWW - Main Line Repairs, Hired equipment	5,417	16,291	-10,874	16,250	31,204	-14,954	65,000	33,796
PWWW - Main Line Repairs, Media annouce	167	0	167	500	0	500	2,000	2,000
PWWW - Maint Feeder, Salary	4,583	0	4,583	13,750	3	13,747	55,000	54,997
PWWW - Maint Feeder, City Equip	1,667	0	1,667	5,000	313	4,687	20,000	19,687
PWWW - Maint Feeder, Maint supplies	2,083	3,027	-944	6,250	4,126	2,124	25,000	20,874
PWWW - Maint Feeder, Inventory	833	0	833	2,500	159	2,341	10,000	9,841
PWWW - Maint Feeder, Hired equipment	1,250	392	858	3,750	1,059	2,691	15,000	,
PWWW - Maint Feeder, Media annouce	167	0	167	500	0	500	2,000	,
PWWW - Water Lateral Repairs, Salary	20,833	22,017	-1,184	62,500	43,523	18,977	250,000	,
PWWW - Water Lateral Repairs, City Equip	4,583	0	4,583	13,750	5,024	8,726	55,000	,
PWWW - Water Lateral Repairs, Maint supplies	5,000	948	4,052	15,000	2,224	12,776	60,000	,
PWWW - Water Lateral Repairs, Inventory	2,083	1,333	750	6,250	1,891	4,359	25,000	,
PWWW - Water Lateral Repairs, Hired equipment	6,667	4,233	2,433	20,000	7,117	12,883	80,000	,
PWWW - Water Lateral Repairs, Media annouce	167	0	167	500	0	500	2,000	2,000
PWWW - Water Lateral Repairs, Damage claims	417	0	417	1,250	0	1,250	5,000	,
PWWW - Hydrant Snowclearing, Salary	6,250	6,109	141	18,750	18,375	375	75,000	,
PWWW - Hydrant Snowclearing, City Equip	0	0	0	0	703 263	-703 -263	0	
PWWW - Hydrant Snowclearing, Maint supplies PWWW - Hydrant Snowclearing, Hired equipment	0	-	-	0	20,662	-203 -20,662	0	
PWWW - Thaw Water Lines, Salary	417	16,412 1,094	-16,412 -677	1,250	1,159	-20,662 91	5,000	
PWWW - Thaw Water Lines, Salary PWWW - Thaw Water Lines, City Equip	167	1,094	-6/7 167	500	1,159	500	2,000	
PWWW - Thaw Water Lines, City Equip	292	89	202	875	138	737	3.500	3,362
PWWW - Thaw Water Lines, Maint supplies PWWW - Thaw Water Lines, Hired equipment	375	0	375	1,125	0	1,125	4,500	,
PWWW - Clean Water Lines, Salary	5.417	227	5.189	16,250	633	15.617	65.000	64,367
PWWW - Clean Water Lines, City Equip	1,250	0	1,250	3,750	144	3,606	15,000	14,856

City of Corner Brook	19 of 24
For the Three Months Ending March 31, 2023	2023-04-27
	2·01 PM

Account	MTD Budget March2023	MTD Actual March2023	MTD Variance	YTD Budget March2023		YTD Variance	Annual Budget	Remaining Budget
PWWW - Clean Water Lines, Maint supplies	833	0	833	2,500	0	2,500	10,000	10,000
PWWW - Clean Water Lines, Media annouce	167	0	167	500	0	500	2,000	2,000
PWWW - Flow Testing Program, Salary	2,083	10,975	-8,892	6,250	21,746	-15,496	25,000	3,254
PWWW - Flow Testing Program, City Equip	417	0	417	1,250	842	408	5,000	4,158
PWWW - Flow Testing Program, Maint supplies	333	881	-548	1,000	881	119	4,000	3,119
PWWW - Flow Testing Program, Hired equipment	0	446	-446	0	446	-446	0	-446
PWWW - Water Traffic flaggers, Salary	5,417	9,863	-4,446	16,250	18,278	-2,028	65,000	46,722
PWWW - Water Traffic flaggers, City Equip	833	0	833	2,500	1,080	1,420	10,000	8,920
Total Water Mains & Hydrants	105,002	115,529	-10,530	315,000	248,197	66,804	1,260,000	1,011,804
PWWW - Maint Sewer Mains, Salary	6,250	4,613	1,637	18,750	10,366	8,384	75,000	64,634
PWWW - Maint Sewer Mains, Overtime	0	45	-45	0	172	-172	0	-172
PWWW - Maint Sewer Mains, Vacation	0	10	-10	0	25	-25	0	-25
PWWW - Maint Sewer Mains, Group Insurance	0	241	-241	0	572	-572	0	-572
PWWW - Maint Sewer Mains, Pension	0	283	-283	0	644	-644	0	-644
PWWW - Maint Sewer Mains, CPP/EI/WCB/HAPSET	0	624	-624	0	1,398	-1,398	0	-1,398
PWWW - Maint Sewer Mains, City Equip	4,167	0	4,167	12,501	618	11,883	50,000	49,382
PWWW - Maint Sewer Mains, Maint supplies	2,083	226	1,857	6,249	443	5,806	25,000	24,557
PWWW - Maint Sewer Mains, Hired equipment	833	0	833	2,499	0	2,499	10,000	10,000
PWWW - Maint Sewer Laterals, Salary	2,500	989	1,511	7,500	1,504	5,996	30,000	28,496
PWWW - Maint Sewer Laterals, Overtime	0	560	-560	0	612	-612	0	-612
PWWW - Maint Sewer Laterals, Vacation	0	9	-9	0	10	-10	0	-10
PWWW - Maint Sewer Laterals, Group Insurance	0	73	-73	0	104	-104	0	-104
PWWW - Maint Sewer Laterals, Pension	0	60	-60	0	90	-90	0	-90
PWWW - Maint Sewer Laterals, CPP/EI/WCB/HAPSET	0	197	-197	0	269	-269	0	-269
PWWW - Maint Sewer Laterals, City Equip	1,250	0	1,250	3,750	548	3,202	15,000	14,452
PWWW - Maint Sewer Laterals, Maint supplies	1,083	5,456	-4,373	3,249	5,456	-2,207	13,000	7,544
PWWW - Maint Sewer Laterals, Inventory	250	34	216	750	34	716	3,000	2,966
PWWW - Maint Sewer Laterals, Hired equipment	2,500	0	2,500	7,500	3,296	4,204	30,000	26,704
PWWW - Maint Sewer Laterals, Damage claims	833	0	833	2,499	1,078	1,421	10,000	8,922
PWWW - Sewer Treat Plants, Salary	1,917	2,119	-202	5,751	4,778	973	23,000	18,222
PWWW - Sewer Treat Plants, Overtime	0	559	-559	0	559	-559	0	-559
PWWW - Sewer Treat Plants, Group Insurance	0	136	-136	0	298	-298	0	-298
PWWW - Sewer Treat Plants, Pension	0	129	-129	0	316	-316	0	-316
PWWW - Sewer Treat Plants, CPP/EI/WCB/HAPSET	0	330	-330	0	710	-710	0	-710
PWWW - Sewer Treat Plants, City Equip	500	0	500	1,500	724	776	6,000	5,276
PWWW - Sewer Treat Plants, Maint supplies	2,083	454	1,629	6,249	454	5,795	25,000	24,546
PWWW - Sewer Treat Plants, Hired equipment	167	0	167	501	0	501	2,000	2,000
PWWW - Sewer Pump Stat, Salary	3,917	2,639	1,278	11,751	8,803	2,948	47,000	38,197
PWWW - Sewer Pump Stat, Overtime	0	315	-315	0	1,984	-1,984	0	-1,984
PWWW - Sewer Pump Stat, Vacation	0	0	0	0	17	-17	0	-17
PWWW - Sewer Pump Stat, Group Insurance	0	166	-166	0	563	-563	0	-563
PWWW - Sewer Pump Stat, Pension	0	184	-184	0	572	-572	0	-572
PWWW - Sewer Pump Stat, CPP/EI/WCB/HAPSET	0	417	-417	0	1,473	-1,473	0	-1,473

City of Corner Brook	
For the Three Months Ending March 31, 202	3

Account	MTD Budget March2023	MTD Actual March2023	MTD Variance	YTD Budget March2023	YTD Actual March2023	YTD Variance	Annual Budget	Remaining Budget
PWWW - Sewer Pump Stat, City Equip	1,250	0	1,250	3,750	1,410	2,340	15,000	13,590
PWWW - Sewer Pump Stat, Maint supplies	2,917	0	2,917	8,751	4,171	4,580	,	30,829
PWWW - Sewer Pump Stat, Hired equipment	333	746	-413	999	1,142	-143	,	2,858
PWWW - Sewer Pump Stat, Telephone	167	0	167	501	. 0	501	,	2,000
PWWW - Sewer Pump Stat, Electrical	2,917	3,063	-146	8,751	9,408	-657	,	25,592
PWWW - Sewer Flow Test, Salary	1,250	1,717	-467	3,750	4,215	-465	,	10,785
PWWW - Sewer Flow Test, Overtime	0	127	-127	0,700	138	-138	,	-138
PWWW - Sewer Flow Test, Vacation	0	22		0	26	-26		-26
PWWW - Sewer Flow Test, Group Insurance	0	76	-76	0	222	-222		-222
PWWW - Sewer Flow Test, Pension	0	84	-84	0	251	-251	0	-251
PWWW - Sewer Flow Test, CPP/EI/WCB/HAPSET	0	230	-230	0	571	-571	0	-571
PWWW - Sewer Flow Test, City Equip	333	0	333	999	677	322	-	3,323
PWWW - Sewer Flow Test, Maint supplies	1,667	830	837	5,001	7,022	-2,021	20,000	12,978
Total Saintary Systems	41,167	27,763	13,405	123,501	77,743	45,759	494,000	416,258
PWWW - Maint of Regulators, Salary	3,333	3,634	-300	10,000	7,166	2,834	40,000	32,834
PWWW - Maint of Regulators, Overtime	0	80	-80	0	510	-510		-510
PWWW - Maint of Regulators, Group Insurance	0	226	-226	0	428	-428		-428
PWWW - Maint of Regulators, Pension	0	267	-267	0	493	-493		-493
PWWW - Maint of Regulators, CPP/EI/WCB/HAPSET	0	555	-555	0	1,080	-1,080		-1.080
PWWW - Maint of Regulators, City Equip	833	0	833	2,500	658	1,842		9,342
PWWW - Maint of Regulators, Maint supplies	3,750	0	3,750	11,250	6,490	4,760		38,510
PWWW - Maint of Regulators, Inventory	83	0	83	250	0	250		1,000
PWWW - Maint of Regulators, Hired equipment	0	1,431	-1,431	0	2,336	-2,336	,	-2,336
PWWW - Maint of Regulators, Electrical	2,500	2,575	-75	7,500	7,329	171	30,000	22,671
PWWW - Maint of water meters, Salary	1,667	0	1,667	5,000	0	5,000	,	20,000
PWWW - Maint of water meters, City Equip	417	0	417	1,250	36	1,214		4,964
PWWW - Maint of water meters, Maint supplies	2,083	0	2,083	6,250	2,787	3,463		22,213
PWWW - Massey Drive Water Meters, Telephone	167	0	167	500	209	291	2,000	1,791
PWWW - Massey Drive Water Meters, Electrical	125	126	-1	375	402	-27	,	1,098
Total Regulations & Meters	14,958	8,894	6,064	44,875	29,924	14,952	179,500	149,577
PWWW - Maint of Reservoirs, Payroll	2,500	2,220	280	7,500	5,714	1,786	30,000	24,286
PWWW - Maint of Reservoirs, City Equip	0	0	0	0	299	-299	,	3,701
PWWW - Maint of Reservoirs, Maint supplies	0	0	0	0	1,440	-1,440	15,000	13,560
PWWW - Maint of Reservoirs, Hired equipment	833	1,601	-768	2,500	5,270	-2,770		4,730
PWWW - Maint of Reservoirs, Telephone	83	0	83	250	0	250	,	1,000
PWWW - Maint of Reservoirs, Electrical	517	602	-85	1,550	1,728	-178	,	4,472
PWWW - Maint of Intakes, Payroll	2,083	2,479	-396	6,249	5,350	899		19,650
PWWW - Maint of Intakes, City Equip	0	0	0	0	359	-359		-359
PWWW - Maint of Intakes, Hired equipment	0	0	0	0	1,864	-1,864	0	-1,864

City of Corner Brook	21 of 24
For the Three Months Ending March 31, 2023	2023-04-27
	2:01 PM

	22,024	0.075		
<u>Total Reservoirs & Intakes</u> 6,016 6,902 -886 18,049		-3,975	91,200	69,176
PWWW - Pumphouse, Payroll 2,500 3,332 -832 7,500	8,503	-1,003	30,000	21,497
PWWW - Pumphouse, City Equip 417 0 417 1,250	509	741	5,000	4,491
PWWW - Pumphouse, Maint supplies 2,500 0 2,500 7,500	751	6,749	30,000	29,249
PWWW - Pumphouse, Hired equipment 0 1,340 -1,340 0	2,893	-2,893	0	-2,893
PWWW - Pumphouse, Telephone 83 0 83 250	0	250	1,000	1,000
PWWW - Pumphouse, Electrical 2,500 2,088 412 7,500	6,235	1,265	30,000	23,765
Total Pumphouse 8,000 6,760 1,240 24,000	18,891	5,109	96,000	77,109
Total W&S 344,944 368,064 -23,122 1,034,826	952,109	82,721	4,158,300	3,206,195
Transit, Hired contractor 42,965 39,374 3,591 128,895	85,008	43,887	515,580	430,572
Transit, Electrical 125 124 1 375	356	19	,	
Total Corner Brook Transit 43,090 39,498 3,592 129,270	85,364	43,906	517,080	431,716
PWWW - Jubilee Field, Payroll 0 0 0 0	0	0	5,000	5,000
PWWW - Jubilee Field, City Equip 0 0 0 0	0	0	500	500
PWWW - Jubilee Field, Maint supplies 0 0 0 0 0	120	-120	2,000	1,880
PWWW - Jubilee Field, Hired equipment 0 0 0 0	0	0	500	500
PWWW - Jubilee Field, Hired contractor 0 0 0 0	0	0	20,000	20,000
PWWW - Jubilee Field, Electrical 0 612 -612 0	1,614	-1,614	10,000	8,386
PWWW - MBP, Payroll 0 0 0 0	0	0	-,	10,000
PWWW - MBP, City Equip 0 0 0 0	0	0	,	,
PWWW - MBP, Maint supplies 0 0 0 0	0	0	,	
PWWW - War Memorials, Payroll 0 0 0 0	0	0		
PWWW - War Memorials, Electrical 0 22 -22 0	66	-66		
PWWW - Skateboard Park Payroll 0 0 0 0 PWWW - Skateboard park Maint supplies 0 0 0 0	0	0		
PWWW - Skateboard park, Maint supplies 0 0 0 0 PWWW - Majectic Lawn - Payroll 0 0 0 0	0	0		
PWWW - Majestic Lawn, Electrical 0 53 -53 0	169	-169		
PWWW - Majestic Lawri, Electrical 0 53 -55 0 PWWW - Athletic field maint, Payroll 0 0 0 0	0	-109		
PWWW - Athletic field maint, City Equip 0 0 0 0	0	0	,	,
PWWW - Athletic field maint, Maint supplies 0 0 0 0 0	0	0	,	,
PWWW - Athletic field maint, Inventory 0 4 -4 0	4	-4	,	
PWWW - Athletic field maint, Hired equipment 0 0 0 0	0	0		
PWWW - Bash A&B. Electrical 0 101 -101 0	141	-141	.,	,
PWWW - Ambrose O'Rielly, Electrical 0 237 -237 0	673	-673	,	,
PWWW - Playground maint, Payroll 0 0 0 0	0	0	,	
PWWW - Playground maint, City Equip 0 0 0	0	0	1,500	1,500

City of Corner Brook For the Three Months Ending March 31, 2023

Account	MTD Budget March2023	MTD Actual March2023	MTD Variance	YTD Budget March2023	YTD Actual March2023	YTD Variance	Annual Budget	Remaining Budget
PWWW - Playground maint, Maint supplies	0	2,784	-2,784	0	2,784	-2,784	8,000	5.216
PWWW - Wellington, Payroll	0	2,704	-2,704	0	2,704	-2,704	1,000	1.000
PWWW - Wellington, Maint supplies	0	0	0	0	0	0	1,000	1,000
PWWW - Wellington, Hired contractor	0	0	0	0	0	0	15,000	15,000
PWWW - Wellington, Electrical	0	-	-762	0	2,304	-2,304	8,000	5,696
PWWW - Tennis courts, Payroll	0	0	0	0	0	0	250	250
PWWW - Tennis courts, Maint supplies	0	-	0	0	0	0	500	500
PWWW - Beautification, Payroll	0		0	0	519	-519	45.000	44,481
PWWW - Beautification, City Equip	0	0	0	0	189	-189	6,500	6,311
PWWW - Beautification, Maint supplies	0	0	0	0	417	-417	12.000	11.583
PWWW - Beautification, Inventory	0	0	0	0	0	0	1,000	1,000
PWWW - Beautification, Hired equipment	0	0	0	0	0	0	10,000	10.000
PWWW -Dog Park, Payroll	0	0	0	0	0	0	500	500
PWWW - Mowing, Payroll	0	0	0	0	0	0	39,000	39,000
PWWW - Mowing, City Equip	0	0	0	0	0	0	3,000	3,000
PWWW - Tree Maintenance, Hired contractor	0	0	0	0	0	0	20,000	20,000
PWWW - Turf Maintenance, Salary	0	0	0	0	0	0	3,500	3,500
PWWW - Turf Maintenance, Maint supplies	0	0	0	0	0	0	4,000	4,000
PWWW - Winter carnival, Salary	0	1,722	-1,722	0	13,763	-13,763	2,500	-11,263
PWWW - Winter carnival, Overtime	0	0	0	0	946	-946	0	-946
PWWW - Winter carnival, Payroll	0	326	-326	0	2,790	-2,790	0	-2,790
PWWW - Winter carnival, City Equip	0	0	0	1,500	1,073	427	1,500	427
PWWW - Winter carnival, Maint supplies	0	6	-6	1,500	1,615	-115	1,500	-115
PWWW - Watchman, Salary	2,917	0	2,917	8,750	0	8,750	35,000	35,000
PWWW - Parades and Special Events, Salary	1,042	0	1,042	3,125	1,773	1,352	12,500	10,727
PWWW - Parades & Special Events, Overtime	500	535	-35	1,500	1,576	-76	6,000	4,424
PWWW - Parades and Special Events, Payroll	0	70	-70	0	696	-696	0	-696
PWWW - Parades and Special Events, City Equip	167	0	167	500	694	-194	2,000	1,306
IPW - Parades & Special Events, Hired contractor	83	13	71	250	64	186	1,000	936
PWWW - Garbage collect - Public Space, Salary	4,333	6,067	-1,734	13,000	13,352	-352	52,000	38,648
Garbage collect - Public Space, City Equip	625	0	625	1,875	1,230	645	7,500	6,270
Splashpad, Salary	1,667	0	1,667	5,001	0	5,001	20,000	20,000
Total Parks & Recreation	11,334	13,314	-1,980	37,001	48,572	-11,572	455,550	406,977
Recover - Garage exp. Salary	0	32.888	-32,888	0	89.787	-89.787	0	-89.787
Recover - Garage exp, Overtime	0	- ,	-6,243	0	18,253	-18,253	0	-18,253
Recover - Garage exp, Vacation	0	-,	-1,620	0	3,070	-3,070	0	-3,070
Recover - Garage exp, Sick	0	,	-2,784	0	9,286	-9,286	0	-9,286
Recover - Garage exp, Group Insurance	0	,	-1,466	0	3,900	-3,900	0	-3,900
Recover - Garage exp, Pension	0	,	-2,178	0	5,971	-5,900 -5,971	0	-5,971
Recover - Garage exp, CPP/EI/WCB/HAPSET	0	-,	-5,304	0	14,147	-14,147	0	-14,147
Recover - Garage exp, Gas/Oil	0	-,	-64,147	0	230,095	-230,095	0	
Recover - Garage exp, Maint supplies	0	,	-24,958	0	97,116	-97,116	0	-97,116
Recover - Garage exp, Other supplies	0	2,943	-2,943	0	2.943	-2,943	0	-2.943
Recover - Garage exp, Inventory	0	,	-4,932	0	16,866	-16,866	0	-16,866
J 1, 1		,	,		-,-,-	-,		-,

City of Corner Brook	
For the Three Months Ending March 31, 2023	

Account	MTD Budget March2023	MTD Actual March2023	MTD Variance	YTD Budget March2023	YTD Actual March2023	YTD Variance	Annual Budget	Remaining Budget
Recover - Garage exp, Meal Vouchers	0	0	0	0	71	-71	0	-71
Recover - Garage rev, Misc Revenue	0	0	0	0	-229.720	229,720	0	
Total Garage	0	149,463	-149,462	0	261,785	-261,784	0	
		,		-	,	- , -		
Total Public Works, Water & Waste Water	1,158,678	1,026,876	131,799	3,607,776	2,960,965	646,814	12,334,650	9,373,688
Grants, Corner Brook Stream	0	0	0	27,500	27,500	0	110,000	82,500
Grants, Museum Grant	0	0	0	3,750	3,750	0	15,000	11,250
Grants, Museum -Shared Postion	0	0	0	5,750	5,750	0	23,000	17,250
Grants, Misc Grants	5,895	4,200	1,695	17,684	7,400	10,284	70,735	63,335
Grants, Winter Carnival	0	0	0	15,000	13,050	1,950	15,000	1,950
Grants, Tourism Bureau	0	0	0	0	0	0	22,000	22,000
Grants, CNA Scholarhsip	0	0	0	0	0	0	1,000	1,000
Grants, Hospital Foundation	0	0	0	0	0	0	1,000	1,000
Grants, MUN Scholarship	0	0	0	0	0	0	1,000	1,000
Grants, CBRH Scholarship	0	0	0	0	0	0	1,000	1,000
Grants, Corner Brook Running Club	0	0	0	0	0	0	2,000	2,000
Grants, Craig Hiscock Memorial	0	0	0	0	0	0	500	500
Grants, Railway Society	0	0	0	0	0	0	2,000	2,000
Total Grants	5,895	4,200	1,695	69,684	57,450	12,234	264,235	206,785
COOR, Capital out of revenue	104,350	111,754	-7,404	313,050	178,075	134,975	1,252,200	
COOR, Gas Tax	74,717	0	74,717	224,151	0	224,151	896,600	896,600
Total COOR	179,067	111,754	67,313	537,201	178,075	359,126	2,148,800	1,970,725
Debt charges, Allow for uncollect	10,000	10,000	0	30.000	30,000	0	120,000	90,000
Debt charges, Bank Charges	1,083	0,000	1.083	3,249	1,006	2,243	13.000	,
Debt charges, FCM prin	2,500	0	2,500	7,500	0	7,500	30,000	
Debt charges, FCM Int	325	0	325	975	0	975	3,900	
Debt charges, CMHC prin	135,158	0	135,158	405,474	0	405,474	1,621,900	,
Debt charges, CMHC int	10,975	0	10,975	32,925	0	32,925	131,700	
Debt charges, Principal 2017/18	68,975	68,671	304	206,925	205,113	1,812	827,700	,
Debt charges, Interest 2017/18	1,917	2,216	-299	5,751	7,546	-1,795	23,000	
Debt charges, 2020 Borrowing principal	11,075	0	11,075	33,225	0	33,225	132,900	,
Debt charges, 2020 Borroiwng Interest	3,075	0	3,075	9,225	0	9,225	36,900	
Debt charges, Principal RAC	40,850	0	40,850	122,550	0	122,550	490,200	
Debt charges, Interest RAC	11,675	0	11,675	35,025	0	35,025	140,100	140,100
Total Debt Charges	297,608	80,887	216,722	892,824	243,665	649,159	3,571,300	3,327,635
-	,	•	•	•	•			
Reserves, Reserve Capital	0	0	0	0	0	0	1,500,000	, ,
Reserves, Reserve W/S	0	0	0	0	0	0	1,030,700	1,030,700

 City of Corner Brook
 24 of 24

 For the Three Months Ending March 31, 2023
 2023-04-27

 2:01 PM
 2:01 PM

Account	MTD Budget March2023	MTD Actual March2023	MTD Variance	YTD Budget March2023	YTD Actual March2023	YTD Variance	Annual Budget	Remaining Budget
Total Reserves	0	0	0	0	0	0	2,530,700	2,530,700
Total Expenses	2,980,654	2,682,265	298,386	9,174,970	7,080,600	2,094,375	37,414,835	30,334,240
Recover - Garage exp, Other supplies Recover - Garage revenues	0	149,567 0	-149,567 0	0	492,750 -229 ,720	-492,750 229,720		,

Income Statement Detail - Revenues 2023 City of Corner Brook

1 of 3 2023-04-27 9:51 AM

sky or comer stock								9.51 AN
	March 2023	March 2023	MTD	March 2023	March 2023	YTD	ANNUAL	REMAINING
	BUDGET	ACTUAL	VARIANCE	YTD BUDGET	YTD ACTUAL	VARIANCE	BUDGET	BUDGET
Tax revenues, Municipal tax residential	\$0	\$120	\$120	\$13,842,385	\$14,252,205	\$409,820	\$14,270,500	(\$18,295)
Tax revenues, Unit charge residential	0	-638	-638	4,545,954	4,686,346	140,392	4,686,550	-204
Tax revenues, Water levy residential	0	0	0	0	0	0	0	0
Tax revenues, Sewer levy residential	0	0	0	904,234	932,000	27,766	932,200	-200
Gross Residential Tax	0	-518	-518	19,292,573	19,870,551	577,978	19,889,250	-18,699
Tax revenues, Municipal tax commercial	0	4,521	4,521	3,710,250	3,800,625	90,375	3,825,000	-24,375
Tax revenues, Unit charge commercial	0	0		582,276	602,690	20,414	600,285	2,405
Tax revenues, Water levey commercial	0	0		0	0	0	0	0
Tax revenues, Sewer levy commercial	0	0	0	95,545	98,000	2,455	98,500	-500
Gross Commerical Tax	0	4,521	4,521	4,388,071	4,501,315	113,244	4,523,785	-22,470
Gross Property Tax	0	4,003	4,003	23,680,644	24,371,866	691,222	24,413,035	-41,169
Tax revenues, Seniors discount	-8,000	-14,539	-6,539	-128,000	-147,217	-19,217	-160,000	12,783
Tax revenues, Municipal tax discount	-8,000	-3,666		-190,000	-190,779	-19,217	-190,000	-779
Tax revenues, New Home Incentives Discount	0	-5,000		-190,000	-190,779	-//9	-190,000	0
Total Property Tax Discounts	-8,000	-18,205	-10,204	-318,000	-337,996	-19.996	-350,000	12,004
Net Property Tax	-8,000	-14,202	-6,201	23,362,644	24,033,870	671,226	24,063,035	-29,165
Towns Decision to Long	0	26.060	20,000	F 200 102	5 206 042	00.000	F 4F0 000	62.050
Tax revenues, Business tax levy	·	-26,068	-26,068	5,296,103	5,396,042	99,939	5,459,900	-63,858
Tax revenues, Business tax discount	-12,800 0	-19,935	-7,135 0	-32,000 0	-33,444	-1,444 0	-32,000 0	-1,444 0
Fax revenues, Business credit - COVID Fax revenues, Business Restoration credit	0	0		0	0	0	-30,000	30,000
	0	0		0	0	0	-30,000	30,000
Tax revenues, Business tax surcharge Business Tax	-12,800	-46,003	-33,202	5,264,103	5,362,598	98,495	5,397,900	-35,302
DUSINESS TAX	-12,000	-46,003	-33,202	5,204,103	5,502,590	90,490	5,397,900	-35,302
Tax revenues, Poll tax	0	0		0	0	0	0	0
Tax revenues, School water levy	0	0		0	0	0	0	0
Tax revenues, Meter supply levy	7,474	19,195		186,850	95,257	-91,593	747,400	-652,143
Other Taxes	7,474	19,195	11,721	186,850	95,257	-91,593	747,400	-652,143
Jtility tax, NF Power	0	0	0	887,400	886,421	-979	887,400	-979
Utility tax, Matrix	0	0	0	0	0	0	0	0
Jtility tax, Aliant	0	210,007	210,007	239,700	352,994	113,294	239,700	113,294
Utility tax, Rogers	0	0	0	86,700	86,649	-51	86,700	-51
Utility tax, Telus	0	0	0	21,500	20,260	-1,240	21,500	-1,240
Utility tax, Other	0	392	392	4,100	392	-3,708	4,100	-3,708
Utility Taxes	0	210,399	210,400	1,239,400	1,346,716	107,317	1,239,400	107,317
				154,100	106,878	-47.222	154,100	-47.222
Contributions, Federal Govt	0	0	0	134,100	100,070	-41,222	134,100	
•	0 83,050	0		83,050	438,746	355,696	166,100	272,646
Contributions, Prov of NL			-83,050	,		,	,	,
Contributions, Prov of NL Contributions, Prov of NL- Debt	83,050	0	-83,050 0	83,050	438,746	355,696	166,100	272,646
Contributions, Federal Govt Contributions, Prov of NL Contributions, Prov of NL- Debt Contributions, CBC Contributions, CBP&P Water	83,050 0	0	-83,050 0 -5,000	83,050 0	438,746 0	355,696 0	166,100 0	272,646 0

Income Statement Detail - Revenues 2023 City of Corner Brook

2 of 3 2023-04-27 9:51 AM

City of Corner Brook								9:51 AN
	March 2023	March 2023	MTD	March 2023	March 2023	YTD	ANNUAL	REMAINING
	BUDGET	ACTUAL	VARIANCE	YTD BUDGET	YTD ACTUAL	VARIANCE	BUDGET	BUDGET
Contributions, Contributions - Memorial Uni	0	0	0	239,900	239,861	-39	239,900	-39
Contributions, Secondary Fire	0	0	0	0	0	0	0	0
Contributions, Western Health	0	0	0	0	0	0	0	0
Contributions, Federal Gas Tax Program	0	0	0	0	0	0	896,600	-896,600
Contributions	393,450	0	-393,450	787,450	1,098,997	311,547	2,628,700	-1,529,703
Permits and licenses, Mobile vending	220	25	-195	220	50	-170	2,200	-2,150
Permits and licenses, Dog Licenses	150	190	40	450	511	61	1,800	-1,289
Permits and licenses, Bldg Permits	6,000	2,861	-3,139	18,000	6,949	-11,051	117,500	-110,551
Permits and licenses, Parking Meter Collections	1,980	0	-1,980	5,940	0	-5,940	39,600	-39,600
Permits and licenses, Impounding charges	350	100	-250	350	100	-250	1,400	-1,300
Permits and licenses, Taxi Licenses	6,500	575	-5,925	6,500	950	-5,550	6,500	-5,550
Permits and licenses, Develop application	235	700	465	705	1,350	645	4,700	-3,350
Permits and licenses, Compliance Letters	2,058	1,300	-758	6,174	4,600	-1,574	34,300	-29,700
Permits and licenses, Occupancy Permits	0	0	0	0	0	0	0	0
Permits & Licenses	17,493	5,751	-11,742	38,339	14,510	-23,829	208,000	-193,490
Fines/Tickets, Parking tickets	1,250	525	-725	3,750	1,075	-2,675	15,000	-13,925
Fines/Tickets, Parking tickets - Courts	2,917	4,601	1,684	8,751	10,061	1,310	35,000	-24,939
Fines/Tickets, Municipal ticketing	250	0	-250	250	0	-250	1,000	-1,000
Fines & Tickets	4,417	5,126	709	12,751	11,136	-1,615	51,000	-39,864
Interest, Tax Interest	40,700	73,095	32,395	88,800	173,978	85,178	370,000	-196,022
Interest, Bank Interest	13,200	34,153	20,953	28,800	103,638	74,838	120,000	-16,362
Interest	53,900	107,248	53,348	117,600	277,616	160,016	490,000	-212,384
Facility Rentals, Curling Club Rental	0	12,720	12,720	12,800	12,720	-80	12,800	-80
Facility Rentals, Curling Club Rental Facility Rentals, Curling Club Electricity	3,133	4,792	1,659	9,399	12,720	3,408	18,800	-5,993
Facility Rentals, City Hall Rental	16,667	4,792	-16,667	50,001	49,417	-584	200,000	-150,583
Facility Rental, Rotary Arts	0,007	0	-10,007	0	49,417	-384	200,000	-130,383
Facility Rentals	19,800	17,512	-2,288	72,200	74,944	2,744	231,600	-156,656
	·					•		
Facility Agreement - 911 PSAP	224,350	0	-224,350	224,350	0	-224,350	897,400	-897,400
Civic Centre, Ice Rental	77,420	80,187	2,767	232,260	218,078	-14,182	553,000	-334,922
Civic Centre, Room Rental Civic Centre	2,500	3,109	609	7,500	4,472	-3,028	40,000	-35,528
Civic Centre, Annex Rental	1,083	4,400	3,317	3,249	4,400	1,151	13,000	-8,600
Civic Centre, Skybox	0	300	300	0	6,400	6,400	5,300	1,100
Civic Centre, Studio Rec. Usage	5,417	13,036	7,619	16,251	41,264	25,013	65,000	-23,736
Civic Centre, Catering	0	4,797	4,797	0	4,797	4,797	153,000	-148,203
Civic Centre, Concessions	833	4,000	3,167	2,499	4,000	1,501	10,000	-6,000
Civic Centre, Holding Seats	0	40	40	0	1,135	1,135	7,000	-5,865
Civic Centre, Indoor Advertising	0	-585	-585	0	5,955	5,955	60,000	-54,045
Civic Centre, Outdoor Advertising	3,500	1,244	-2,256	3,500	2,462	-1,038	14,000	-11,538
	40.050	10100	444	20.750	20.010	-931	122 000	-93,181
Civic Centre, Leases Civic Centre	10,250	10,106	-144	30,750	29,819	-931	123,000	-93,101

Income Statement Detail - Revenues 2023 City of Corner Brook

3 of 3 2023-04-27 9:51 AM

City of Corner Brook								9:51 A
	March 2023 BUDGET	March 2023 ACTUAL	MTD VARIANCE	March 2023 YTD BUDGET	March 2023 YTD ACTUAL	YTD VARIANCE	ANNUAL BUDGET	REMAINING BUDGET
	BODGET	ACTUAL	VARIANCE	TID BODGET	TID ACTUAL	VARIANCE	BUDGET	BUDGET
Civic Centre, Electricity	333	194	-139	999	595	-404	4,000	-3,405
Civic Centre, Building Maintenance	0	0	0	0	0	0	0	0
Civic Centre, Special Events	0	0	0	0	1,030	1,030	150,000	-148,970
Civic Centre, Home Show	0	0	0	0	0	0	0	0
Civic Centre, Royals Hockey Games	4,500	45,782	41,282	13,500	132,910	119,410	27,000	105,910
Civic Centre, Royals Settlement	0	0	0	0	0	0	0	0
Civic Centre, General Skating	2,500	2,010	-490	7,500	10,757	3,257	15,000	-4,243
Civic Centre, Silver Blades	0	5,325	5,325	0	11,662	11,662	8,500	3,162
Civic Centre, Sponsorship - Hospitality NL	0	0	0	0	0	0	0	(
Civic Centre, Misc Revenue	1,083	1,706	623	3,249	1,710	-1,539	13,000	-11,290
Civic Centre	109,711	175,775	66,064	322,133	481,712	159,578	1,264,300	-782,589
Land Revenues, Sales - Land	8,750	0	-8,750	8,750	0	-8,750	35,000	-35,000
Land Revenues, Land Leases	2,325	0		6,975	7,469	494	27,900	-20,43
Land Reserves	11,075	0	-11,075	15,725	7,469	-8,256	62,900	-55,43
Revenue from Reserves, Cap Rev fr reserves	0	0	0	0	0	0	0	(
Revenue from Reserves, Oper Rev fr reserves	0	0			0	0	0	
Revenue from Reserves	0	0			0	0	0	(
Fees. Tax Certificates	2,292	1,300	-992	6,876	3,700	-3,176	27,500	-23,80
Fees, Tender documents	0	0		-,	0	0	0	(
Fees, Appeal fees	183	0			-200	-749	2,200	-2,40
Fees, Insurance User Groups	0	0			0	0	0	_,
Fees	2,475	1,300		7,425	3,500	-3,925	29,700	-26,20
Park revenue, Summer Program	0	0	0	0	0	0	0	(
Park revenue, Corner Brook Day Revenue	0	0	0	0	0	0	0	(
Park revenue, Field Rentals	0	0	0	0	0	0	16,200	-16,20
Park revenue, Ball Field Lighting	0	1,505	1,505	0	4,047	4,047	16,000	-11,95
Park revenue, Canada Day Revenue	0	0	0	0	0	0	12,000	-12,00
Park & Recreation Revenue	0	1,505	1,505	0	4,047	4,047	44,200	-40,15
Misc revenue, Garbage tags	250	30	-220	250	129	-121	1,000	-87
Misc revenue, Tipping fees	0	0	0	0	0	0	0	
Misc revenue, Bus Passes	0	2,010	2,010	0	7,156	7,156	0	7,15
Misc revenue, Bus Shelter Advertising	1,250	0	-1,250	3,750	1,230	-2,520	15,000	-13,77
Misc revenue, Recycling metal	0	0		0	0	0	0	,
Misc revenue, Train revenue	0	0	0	0	0	0	42,000	-42,00
Misc revenue, Rounding	0	0	0	0	0	0	0	,
Misc revenue, Misc Revenue	0	30			578	578	1,300	-72
Misc revenue, Vendor Discounts	0	0		0	0	0	0	
Misc revenue, Vendor Tables- City Hall	0	0	0	0	0	0	0	
Misc Revenue	1,500	2,070			9,093	5,092	59,300	-50,208
				04.0=1.0==	00.001.15=	4 400 401	07.444.00	. === ==
Total Revenues	824,845	485,676	-339,168	31,654,970	32,821,465	1,166,494	37,414,835	-4,593,37 ⁻

CITY OF CORNER BROOK Summary of All Units For the Three Months Ending March 31, 2023

1 of 3 2023-04-27 9:52 AM

	March 2023	March 2023	MTD	March 2023	March 2023	YTD	ANNUAL	REMAINING
	BUDGET	ACTUAL	VARIANCE	YTD BUDGET	YTD ACTUAL	VARIANCE	BUDGET	BUDGET
		7.0.07.2	***************************************		11271010712	V/ II II/ II IO E	20202.	202021
Civic Centre, Ice Rental	(\$77,420.00)	(\$80,186.89)	(\$2,766.89)	(\$232,260.00)	(\$218,078.31)	\$14,181.69	(\$553,000.00)	\$334,921.69
Civic Centre, Room Rental Civic Centre	-2,500.00	-3,109.00	-609.00	-7,500.00	-4,471.67	3,028.33	-40,000.00	35,528.33
Civic Centre, Annex Rental	-1,083.00	-4,400.00	-3,317.00	-3,249.00	-4,400.00	-1,151.00	-13,000.00	8,600.00
Civic Centre, Skybox rental	0.00	-300.00	-300.00	0.00	-6,400.00	-6,400.00	-5,300.00	-1,100.00
Civic Centre, Studio recreation	-5,417.00	-13,035.82	-7,618.82	-16,251.00	-41,264.22	-25,013.22	-65,000.00	23,735.78
Civic Centre, Catering	0.00	-4,796.54	-4,796.54	0.00	-4,796.54	-4,796.54	-153,000.00	148,203.46
Civic Centre, Concessions	-833.00	-4,000.00	-3,167.00	-2,499.00	-4,000.00	-1,501.00	-10,000.00	6,000.00
Civic Centre, Holding Seats	0.00	-40.00	-40.00	0.00	-1,134.78	-1,134.78	-7,000.00	5,865.22
Civic Centre, Indoor Advertising	0.00	585.00	585.00	0.00	-5,955.00	-5,955.00	-60,000.00	54,045.00
Civic Centre, Outdoor Advertising	-3,500.00	-1,244.35	2,255.65	-3,500.00	-2,461.75	1,038.25	-14,000.00	11,538.25
Civic Centre, Leases Civic Centre	-10,250.00	-10,106.41	143.59	-30,750.00	-29,819.24	930.76	-123,000.00	93,180.76
Civic Centre, Security	-292.00	-124.25	167.75	-876.00	-266.25	609.75	-3,500.00	3,233.75
Civic Centre, Electricity	-333.00	-193.96	139.04	-999.00	-594.83	404.17	-4,000.00	3,405.17
Civic Centre, Building Maintenance	0.00	0.00	0.00	0.00	0.00	0.00	0.00	0.00
Civic Centre, Special Events	0.00	0.00	0.00	0.00	-1,029.65	-1,029.65	-150,000.00	148,970.35
Civic Centre, Home Show	0.00	0.00	0.00	0.00	0.00	0.00	0.00	0.00
Civic Centre, Royals Hockey Games	-4,500.00	-45,782.00	-41,282.00	-13,500.00	-132,910.00	-119,410.00	-27,000.00	-105,910.00
Civic Centre, Royals Settlement	0.00	0.00	0.00	0.00	0.00	0.00	0.00	0.00
Civic Centre, General Skating	-2,500.00	-2,009.55	490.45	-7,500.00	-10,756.52	-3,256.52	-15,000.00	4,243.48
Civic Centre, Silver Blades	0.00	-5,324.80	-5,324.80	0.00	-11,661.65	-11,661.65	-8,500.00	-3,161.65
Civic Centre, Misc Revenue	-1,083.00	-1,706.21	-623.21	-3,249.00	-1,710.43	1,538.57	-13,000.00	11,289.57
-								
Total Civic Centre Revenue	-109,711.00	-175,774.78	-66,063.78	-322,133.00	-481,710.84	-159,577.84	-1,264,300.00	782,589.16
Civic Centre Admin, Salary	26,425.00	30,141.28	3,716.28	79,275.00	81,592.53	2,317.53	317,100.00	-235,507.47
Civic Centre Admin, Overtime	833.00	1,630.80	797.80	2,499.00	5,038.89	2,539.89	10,000.00	-4,961.11
Civic Centre Admin, Vacation	2,350.00	673.38	-1,676.62	7,050.00	3,679.44	-3,370.56	28,200.00	-24,520.56
Civic Centre Admin, Sick	583.00	345.90	-237.10	1,749.00	4,389.95	2,640.95	7,000.00	-2,610.05
Civic Centre Admin, Other leave	0.00	0.00	0.00	0.00	830.16	830.16	0.00	830.16
Civic Centre Admin, Group Insurance	1,100.00	1,047.48	-52.52	3,300.00	3,142.44	-157.56	13,200.00	-10,057.56
Civic Centre Admin, Pension	1,692.00	1,761.23	69.23	5,076.00	5,288.85	212.85	20,300.00	-15,011.15
Civic Centre Admin, Severance	0.00	0.00	0.00	0.00	0.00	0.00	0.00	0.00
Civic Centre Admin, CPP/EI/WCB/HAPSET	3,267.00	3,726.20	459.20	9,801.00	10,886.09	1,085.09	39,200.00	-28,313.91
Civic Centre Admin, Office supplies	542.00	188.23	-353.77	1,626.00	490.31	-1,135.69	6,500.00	-6,009.69
Civic Centre Admin, Photocopier expenses	225.00	417.17	192.17	675.00	1,079.83	404.83	2,700.00	-1,620.17
Civic Centre Admin, Promo materials	2,083.00	4,383.93	2,300.93	6,249.00	5,523.93	-725.07	25,000.00	-19,476.07
Civic Centre Admin, Subscriptions	175.00	155.88	-19.12	525.00	1,436.31	911.31	2,100.00	-663.69
Civic Centre Admin, Comp network costs	2,192.00	0.00	-2,192.00	6,576.00	960.00	-5,616.00	26,300.00	-25,340.00
Civic Centre Admin, Subsidy	0.00	0.00	0.00	0.00	0.00	0.00	0.00	0.00
Civic Centre Admin, Telephone	350.00	0.00	-350.00	1,050.00	1,142.01	92.01	4,200.00	-3,057.99
Civic Centre Admin, Cell phone	283.00	0.00	-283.00	849.00	250.00	-599.00	3,400.00	-3,150.00
Civic Centre Admin, Postage/Courier	0.00	0.00	0.00	0.00	96.68	96.68	0.00	96.68
Civic Centre Admin, Membership fees	0.00	0.00	0.00	0.00	336.00	336.00	0.00	336.00
Civic Centre Admin, Training	833.00	0.00	-833.00	2,499.00	3,382.35	883.35	10,000.00	-6,617.65

CITY OF CORNER BROOK Summary of All Units For the Three Months Ending March 31, 2023

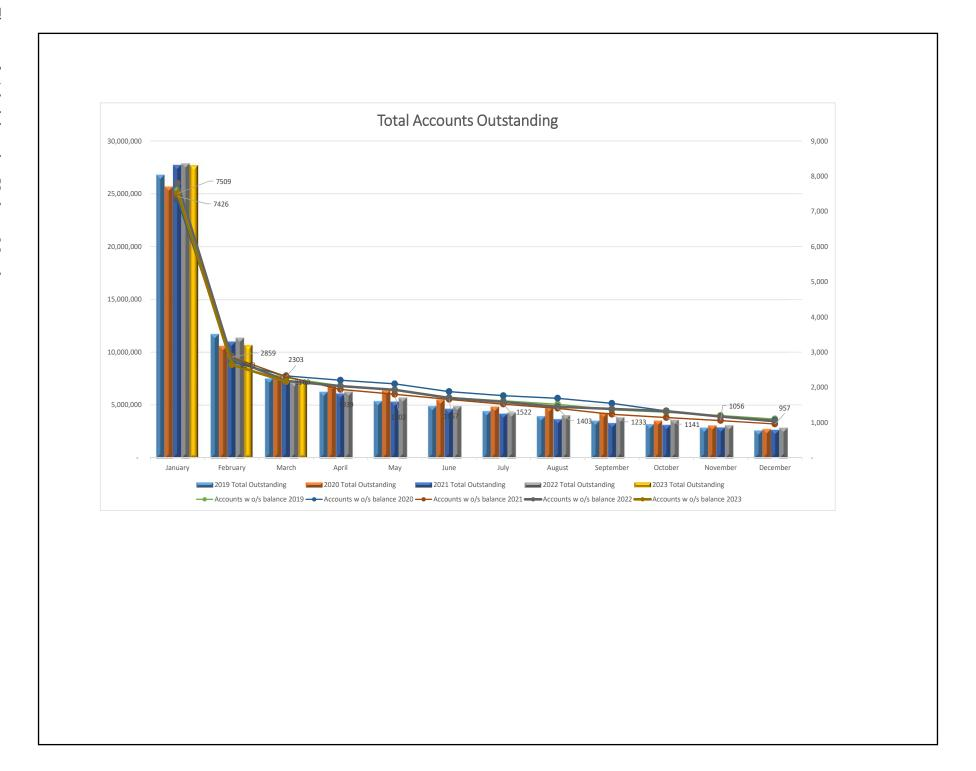
2 of 3 2023-04-27 9:52 AM

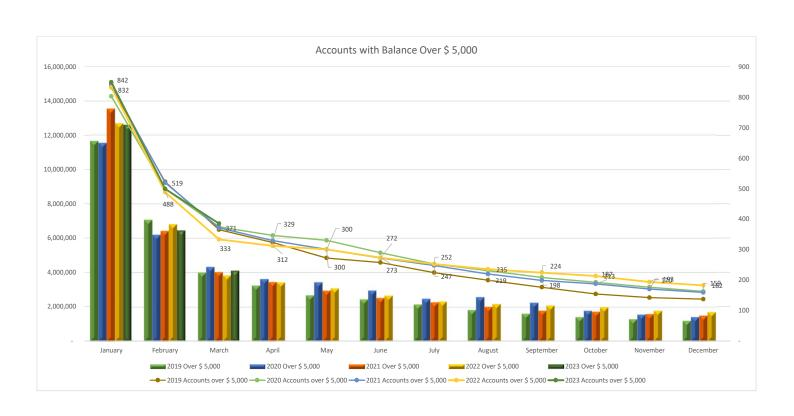
	March 2023	March 2023	MTD	March 2023	March 2023	YTD	ANNUAL	REMAINING
	BUDGET	ACTUAL	VARIANCE	YTD BUDGET	YTD ACTUAL	VARIANCE	BUDGET	BUDGET
Civic Centre Admin, Bank Charges	1,083.00	0.00	-1,083.00	3,249.00	0.00	-3,249.00	13,000.00	-13,000.00
Civic Centre Operations, Salary	54,625.00	64,743.78	10,118.78	163,875.00	154,283.88	-9,591.12	655,500.00	-501,216.12
Civic Centre Operations, Overtime	4,167.00	3,801.84	-365.16	12,501.00	8,363.04	-4,137.96	50,000.00	-41,636.96
Civic Centre Operations, Vacation	417.00	0.00	-417.00	1,251.00	0.00	-1,251.00	5,000.00	-5,000.00
Civic Centre Operations, Sick	125.00	0.00	-125.00	375.00	0.00	-375.00	1,500.00	-1,500.00
Civic Centre Operations, Other leave	0.00	0.00	0.00	0.00	0.00	0.00	0.00	0.00
Civic Centre Operations, Group Insurance	2,200.00	2,381.60	181.60	6,600.00	5,715.84	-884.16	26,400.00	-20,684.16
Civic Centre Operations, Pension	2,833.00	3,270.87	437.87	8,499.00	7,795.12	-703.88	34,000.00	-26,204.88
Civic Centre Operations, Severance	0.00	0.00	0.00	0.00	0.00	0.00	0.00	0.00
Civic Centre Operations, CPP/EI/WCB/HAPSET	6,150.00	8,204.38	2,054.38	18,450.00	19,369.10	919.10	73,800.00	-54,430.90
Civic Centre Operations, Cleaning Supplies	2,083.00	4,824.92	2,741.92	6,249.00	9,710.21	3,461.21	25,000.00	-15,289.79
Civic Centre Operations, Clothing/uniforms	583.00	858.86	275.86	1,749.00	2,561.68	812.68	7,000.00	-4,438.32
Civic Centre Operations, City Equip	1,450.00	0.00	-1,450.00	4,350.00	2,332.80	-2,017.20	17,400.00	-15,067.20
Civic Centre Operations, Catering	10,583.33	3,166.91	-7,416.42	31,749.99	3,166.91	-28,583.08	127,000.00	-123,833.09
Civic Centre Operations, Fire Alarm	417.00	635.00	218.00	1,251.00	2,487.85	1,236.85	5,000.00	-2,512.15
Civic Centre Operations, Propane/Nitrogen	1,458.00	3,028.37	1,570.37	4,374.00	6,748.52	2,374.52	17,500.00	-10,751.48
Civic Centre Operations, Heating Oil	4,167.00	0.00	-4,167.00	12,501.00	0.00	-12,501.00	50,000.00	-50,000.00
Civic Centre Operations, Maint supplies	6,250.00	7,188.61	938.61	18,750.00	13,516.02	-5,233.98	75,000.00	-61,483.98
Civic Centre Operations, Elevator Maintenance	1,083.00	261.03	-821.97	3,249.00	2,802.21	-446.79	13,000.00	-10,197.79
Civic Centre Operations, Repairs Recreation Equip	833.00	0.00	-833.00	2,499.00	0.00	-2,499.00	10,000.00	-10,000.00
Civic Centre Operations, Inventory	0.00	0.00	0.00	0.00	0.00	0.00	0.00	0.00
Civic Centre Operations, Waste Disposal	0.00	0.00	0.00	0.00	0.00	0.00	0.00	0.00
Civic Centre Operations, Snowclearing	5,833.00	14,107.00	8,274.00	17,499.00	25,932.40	8,433.40	70,000.00	-44,067.60
Civic Centre Operations, Snowblower	0.00	0.00	0.00	0.00	0.00	0.00	0.00	0.00
Civic Centre Operations, Hired equipment	667.00	580.54	-86.46	2,001.00	1,029.44	-971.56	8,000.00	-6,970.56
Civic Centre Operations, Hired contractor	6,667.00	4,461.34	-2,205.66	20,001.00	7,940.63	-12,060.37	80,000.00	-72,059.37
Civic Centre Operations, Hired Electrician	2,083.00	0.00	-2,083.00	6,249.00	0.00	-6,249.00	25,000.00	-25,000.00
Civic Centre Operations, Senior Hockey expenses	2,083.00	61,488.15	59,405.15	6,249.00	69,194.15	62,945.15	25,000.00	44,194.15
Civic Centre Operations, Electrical	29,092.00	32,680.28	3,588.28	87,276.00	100,117.81	12,841.81	349,100.00	-248,982.19
Civic Centre Operations, Security	3,750.00	9,698.25	5,948.25	11,250.00	15,178.75	3,928.75	45,000.00	-29,821.25
Civic Centre Operations, Special Events	0.00	250.00	250.00	0.00	1,350.16	1,350.16	0.00	1,350.16
Civic Centre Operations, Salary	0.00	0.00	0.00	0.00	0.00	0.00	0.00	0.00
Civic Centre Operations, Vacation	0.00	0.00	0.00	0.00	0.00	0.00	0.00	0.00
Civic Centre Operations, Pension	0.00	0.00	0.00	0.00	0.00	0.00	0.00	0.00
Civic Centre Building Maint, CPP/EI/WCB/HAPSET	0.00	0.00	0.00	0.00	0.00	0.00	0.00	0.00
Civic Centre Building Maint, City Equip	0.00	0.00	0.00	0.00	0.00	0.00	0.00	0.00
Civic Centre Building Maint, Cleaning Supplies	0.00	0.00	0.00	0.00	0.00	0.00	0.00	0.00
Civic Centre Building Maint, Maint supplies	8,333.00	0.00	-8,333.00	24,999.00	0.00	-24,999.00	100,000.00	-100,000.00
Civic Centre Building Maint, Hired contractor	0.00	0.00	0.00	0.00	0.00	0.00	0.00	0.00
Civic Centre Building Maint, Paint and Plaster	0.00	0.00	0.00	0.00	0.00	0.00	0.00	0.00
Civic Centre Building Maint, Hired Electrician	0.00	0.00	0.00	0.00	0.00	0.00	0.00	0.00
Civic Centre Building Maint, Engineering fees	0.00	0.00	0.00	0.00	0.00	0.00	0.00	0.00
Civic Centre Special Events, Royals Hockey Games	0.00	0.00	0.00	0.00	0.00	0.00	0.00	0.00
Civic Centre Special Events, Salary	0.00	0.00	0.00	0.00	0.00	0.00	0.00	0.00
Civic Centre Special Events, Overtime	0.00	0.00	0.00	0.00	0.00	0.00	0.00	0.00

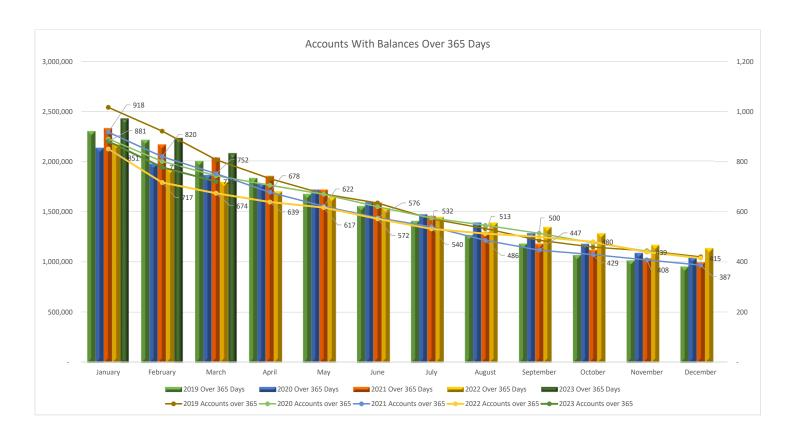
CITY OF CORNER BROOK Summary of All Units For the Three Months Ending March 31, 2023

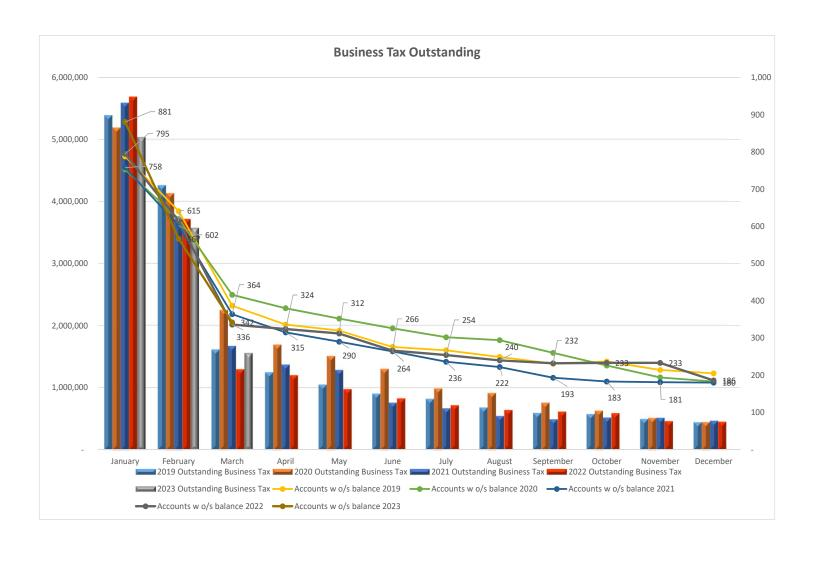
3 of 3 2023-04-27 9:52 AM

	March 2023	March 2023	MTD	March 2023	March 2023	YTD	ANNUAL	REMAINING
	BUDGET	ACTUAL	VARIANCE	YTD BUDGET	YTD ACTUAL	VARIANCE	BUDGET	BUDGET
Civic Centre Special Events, Vacation	0.00	0.00	0.00	0.00	0.00	0.00	0.00	0.00
Civic Centre Special Events, Sick	0.00	0.00	0.00	0.00	0.00	0.00	0.00	0.00
Civic Centre Special Events, Other leave	0.00	0.00	0.00	0.00	0.00	0.00	0.00	0.00
Civic Centre Special Events, Group Insurance	0.00	0.00	0.00	0.00	0.00	0.00	0.00	0.00
Civic Centre Special Events, Pension	0.00	0.00	0.00	0.00	0.00	0.00	0.00	0.00
Civic Centre Special Events, Severance	0.00	0.00	0.00	0.00	0.00	0.00	0.00	0.00
Civic Centre Special Events, CPP/EI/WCB/HAPSET	0.00	0.00	0.00	0.00	0.00	0.00	0.00	0.00
Civic Centre Special Events, Cleaning Supplies	0.00	0.00	0.00	0.00	0.00	0.00	0.00	0.00
Civic Centre Special Events, Maint supplies	0.00	0.00	0.00	0.00	0.00	0.00	0.00	0.00
Civic Centre Special Events, Cleaning services	0.00	0.00	0.00	0.00	0.00	0.00	0.00	0.00
Civic Centre Special Events, Hired contractor	0.00	0.00	0.00	0.00	0.00	0.00	0.00	0.00
Civic Centre Special Events, Home Show CC	3,333.00	0.00	-3,333.00	9,999.00	0.00	-9,999.00	40,000.00	-40,000.00
Civic Centre Admin, Legal fees	0.00	0.00	0.00	0.00	0.00	0.00	0.00	0.00
Civic Centre Operations, Snowblower	0.00	0.00	0.00	0.00	0.00	0.00	0.00	0.00
Civic Centre Buidling Maintena, Salary	0.00	0.00	0.00	0.00	0.00	0.00	0.00	0.00
Civic Centre Buidling Maintena, Group Insurance	0.00	0.00	0.00	0.00	0.00	0.00	0.00	0.00
Civic Centre Buidling Maintena, Pension	0.00	0.00	0.00	0.00	0.00	0.00	0.00	0.00
Civic Centre Buidling Maintena, CPP/EI/WCB/HAPSET	0.00	0.00	0.00	0.00	0.00	0.00	0.00	0.00
Total Civic Centre Expenses	205,281.33	270,103.21	64,821.88	615,843.99	589,142.29	-26,701.70	2,463,400.00	-1,874,257.71
Net (Income)/Loss	95,570.33	94,328.43	-1,241.90	293.710.99	107,431.45	-186,279.54	1.199.100.00	-1.091.668.55









Information Report (IR)



Subject: Recreation and Tourism Update

To: Rodney Cumby

Meeting: Committee of the Whole - 01 May 2023

Department: Recreation

Staff Contact: Kim Patten, Director of Recreation
Topic Overview: Recreation and Tourism Update
Attachments: TOR Final Draft Tourism Committe!

BACKGROUND INFORMATION:

Recreation

April was an exceptional busy month at the Civic Centre; it started on the first weekend with two Provincial competitions in both figure skating and gymnastics. It is the first time since Covid that the City has hosted the provincials in each sport. The competitions were very well received and our local clubs, Silver Blades and Saltos gymnastics, along with their many volunteers, continued in the tradition of exceptional service and quality when hosting events in the City. That one weekend would have seen over 350 participants from around the province including coaches, judges and technical staff. It was estimated there were over 1,500 visitors and guests in the Corner Brook area for these competitions when you include those travelling with the Athletes.

April also brings the conclusion of much of our 2022-2023 season for regular ice programming including Public Skating, the 5 organized Adult recreational hockey leagues, broom ball, Humber Valley Speed skating and Corner Brook Minor Hockey.

Minor Hockey season ended with the Hockey NL provincial tournament week. Tournaments started on Easter Monday, April 10th and finished Saturday April 15th.

The City of Corner Brook had the privilege of hosting the U13B (Monday – Wednesday) and the U11A mini-mega tournament (Thursday to Saturday). The tournament organizing committees rolled out the red carpet and were exemplarily hosts/ambassadors for the City.

There was a total of 17 teams that participated over the week, with more than 370 participants. Similar to the Silver Blades and Saltos provincials, it is estimated there were another 1,500 visitors to the City for minor hockey provincial championship week.

To round off their regular season, Silver Blades also hosted their annual Ice Show last week, with featured guest, 2 x Olympian and 2x Canadian Champion, Keegan Messing along with 125 Silver Blades skaters. The Show did not disappoint as the 1000 plus audience members were treated to an

entertaining evening of figure skating. Congratulations to all of the participates and volunteers for another successful event.

April also means the snow is melting fast, the Recreation Department along with Public works has started their assessment of the City's playgrounds and fields. Improvements and repairs of playground equipment along with maintenance on our fields will be starting in the coming weeks. This may sometimes include the removal of equipment that may be beyond its lifespan and no longer Safe according to CSA Standards.

As an example, most recently, we have identified pieces of equipment on Bronsan Avenue that will be removed in the next week. We can assure residents that this area will continue to be a green space and staff will be repairing items where possible to do so. We are all excited to get out and enjoy the warmer weather after a long winter but we ask the general public to be mindful of the conditions of our outdoor recreational facilities, this includes giving our fields time to dry out before playing on them and have patience as our crews work to prepare our facilities for late spring and summer. We will continue to consult our user groups to ensure their seasons start in a timely manner.

Updates will be provided as we move forward.

From the Tourism division

The STAR (Strategic Tourism for Areas and Regions) Subcommittee of Leadership and Organization presented the Draft Terms of Reference to the Implementation Committee and it has been approved. This includes the adoption of the name "Lower Humber Bay of Islands Tourism Committee". A copy of the Terms of Reference has been attached.

The Draft Request for Proposal (RFP) for Branding/ Marketing/Wayfinding has been reviewed by the Implementation committee. Based on the feedback, changes will be made by the Marketing subcommittee and a revised Draft will be presented back to the committee on Wednesday May 10th. The meeting was originally set for April 12th but moved because of scheduling conflicts for majority of members.

It is the aim of the Committee to release the RFP to the public in late May. This is the last piece to be done to accompany the ACOA application that has already been submitted for funding for the branding/marketing and wayfinding for the Tourism committee.

The Jiggs and Wheels festival planning is going well with the finalizing of events, sponsorships and not for profit group involvement. Also, to stay in alignment with the mandate of the Lower Humber Bay of Islands Tourism committee, we will have Jiggs and Wheels branded events that include collaboration with other municipalities in the region.

The 10 days from July 28th – August 6th is taking shape and will include ATV rides, bike Rides, Music, car shows, Races, Parties in the park, fireworks and healthy lifestyle events. We will have a complete list of events to present to Council within the next week or so.

As you know, this year's Cruise Schedule has been released and 2023 has a record number of Cruise Ships calling.

34 ships with upward to 60,000 passengers and Crew will visit Corner Brook. The Navigator Ship from the Regent of the Seas cruise line will be the first to dock on May 16th.

The City of Corner Brook will welcome visitors again this year with our Ambassadors volunteers along with music, information booths, vendors and the Mill Whistler Road train.

During the 2022 season, the total "spend' from cruise lines and the 40,879 cruise guests and crew, combined with indirect expenditures, resulted in an estimated total economic impact for the region of \$8.6 million. We expect to surpass that amount in 2023.

We will also see visitors in May as a result of the Newfoundland and Labrador Indigenous Tourism Association hosting the 2023 ATLANTIC INDIGENOUS TOURISM SUMMIT taking place from May 10-11th. The meetings of this two-day event will be held between Marble Mountain and the Corner Brook Civic Centre and will bring together individuals, business owners, artists and crafters, community leaders, industry and government departments that are all interested to supporting the growth of Indigenous tourism opportunities across the Atlantic Region.

We would like to welcome all of our visitors and encourage them to get out and enjoy everything the west coast has to offer.

Legislative Assistant Administrative Assistant to the City Manager	Approved - 27 Apr 2023 y Approved - 27 Apr 2023
City Manager	

Humber-Bay of Islands Tourism Committee Terms of Reference

1. Purpose

The purpose of the Humber-Bay of Island Tourism Committee is to assist in implementing the Regional Tourism Strategy as recommended in the Strategic Tourism for Areas and Regions (STAR) Final Report. The Humber-Bay of Islands Tourism Committee will provide advice and feedback to the City of Corner Brook, regional municipalities and tourism stakeholders relating to the goals and objectives undertaken to achieve the priorities identified in the strategy, and to provide an industry perspective related to future tourism development in the Humber-Bay of Islands region.

2. Guiding Principles

The following guiding principles represent the shared values and beliefs of the Humber-Bay of Islands Tourism Committee.

Respect: committee discussions are open, honest, and in a respectful manner.

Transparent: the committee terms of reference, minutes of meetings and information gathered are shared publicly.

Productive: committee discussions regarding its strategic tourism projects must enhance and support the region, build capacity within the area and sector, consider the region's sustainability, and improve the tourism sector.

Accountable: the Committee will ensure all decisions are made in the best interests of the region.

3. Role and responsibility

The role of the Humber-Bay of Islands Tourism Committee is to facilitate and support the development of the regional tourism industry.

The Committee shall:

- Lead and support regional tourism priorities as outlined in the Regional Tourism Strategy as recommended in the Strategic Tourism and Areas (STAR) report.
- Direct and assist regional tourism activities such as market research, networking events, and special projects.
- Advise and inform tourism industry stakeholders, including regional municipalities, on regional tourism strategy.
- Advise and communicate updates on regional tourism asset inventory.
- Monitor and report on successes, goals, and changes in the tourism landscape.

Individual Committee members shall:

- Committee members are appointed by the City of Corner Brook and an executive team, including the Chair and at least two committee members.
- Review all relevant material before all committee meetings.
- Attend committee meetings and voice objective opinions on agenda topics.
- Support the efforts of the Committee and carry out individual assignments.
- Communicate regularly with members/stakeholders of their representative organizations.
- committee members are responsible for individual costs associated with their participation. To minimize costs of participation, meetings will meet in-person, virtually or via teleconference.
- Members shall attend a minimum of six (6) meetings annually, either in-person, virtual or by teleconference.
- Commitment to attendance is required on an ongoing basis; failing to attend meetings or missing three consecutive meetings may result in the members' resignation from the Committee.

The Chair shall:

- The Chair is elected by the Committee through a nomination and voting process and shall serve a two-year term.
- Guide the Committee in building consensus, keeping discussions on track and moving discussions toward a decision.
- Provide direction and support in finalizing the meeting minutes and approving meeting material and other documents of the Committee.
- Where necessary, seek out additional information from reputable sources in situations of perceived information gaps.
- Convey results of committee discussions to relevant stakeholders.
- Act as the spokesperson for the Committee.
- Act as the facilitator in all matters related to committee discussions.

4. Membership

The Humber-Bay of Island Tourism Committee shall consist of 17 voting members within the tourism sectors. Due to the geographic size of the region, it is fundamental to the Committees' success to engage key stakeholders that represent the four distinct geographic areas and the following entities.

- City of Corner Brook Staff (2)
- Regional Representatives
 - i. North Shore (1)
 - ii. South Shore (1)
 - iii. Lower Humber (1)
 - iv. Corner Brook (1)
- Not-for-profit sector (4)
- Private sector (4)

- Public Sector (1)
- Indigenous Representative (1)
- Representative Post-secondary Education (1)

In addition, the Committee has several non-voting members who are valuable tourism industry stakeholders. These members are in an ex-officio capacity and include the following entities:

- Department of Tourism, Culture, Arts and Recreation, Provincial Government
- Department of Industry, Energy & Technology, Provincial Government
- Atlantic Canada Opportunities Agency
- Go Western NL, Destination Management Organization

The Humber-Bay of Islands Tourism Committee makes a commitment to being a committee that embraces diversity, equity, and inclusion. Members that represent diversity in age, gender identity, sexual orientation, race, physical or mental ability, and perspective are vital to our success in the meaningful development of the region.

5. Rules of Procedure

Role of the City

- Assist in selecting the entities that will make up the membership of the Committee.
- Hold responsibility for arranging meetings of the Committee.
- Shall issue official statements and press releases referencing the work of the Committee.
- Complete reports or activity work plans as required.
- Manage the information and records of the Committee in cooperation with the Chair as required.

Meetings

- A quorum for the Committee shall be fifty percent plus one.
- The Committee will adopt the Terms of Reference at the first committee meeting.
- Changes to official documents brought forth to the Committee will be discussed, motioned, and approved by the Committee.
- External guests may be invited to attend committee meetings periodically. These
 individuals shall have the right to participate in the discussion as a resource but
 shall not have the right to vote.
- Meetings are held according to a pre-determined schedule or at the Chair's discretion unless otherwise specified.
- Decisions shall be determined by motion and passed through a majority vote using the Roberts Rules of Order.
- A member given the floor to speak shall be allowed to do so without interruption.

Information Report (IR)



Subject: Accessibility and Inclusiveness Committee Meeting

To: Rodney Cumby

Meeting: Committee of the Whole - 01 May 2023

Department: Council

Staff Contact: Jessica Smith, Legislative Assistant

Topic Overview: The following is an update from the Accessibility and Inclusiveness Committee

BACKGROUND INFORMATION:

The Accessibility and Inclusiveness Committee held a meeting on April 27, 2023 and discussed the following topics:

- Summer Events the Committee discusses the need for parks and events in the City to be
 more accessible, which includes having wheelchair accessible picnic tables in every park and
 ensuring the location of the picnic tables is accessible as well. The Committee also discussed
 the emphasis of ensuring events in the City have considered accessibility for the set up of their
 events.
- Margaret Bowater Accessible Swing there is an accessible swing at Margaret Bowater Park, however the access to the swing from the path is not passable in a wheelchair and it creates a boundary for those who wish to use it. Staff are in the process of reviewing options and obtaining quotes for a rubber pour that would enhance the accessibility of that area of the park;
- FACE the committee discussed the FACE program, which is a program intended for eligible businesses to improve the front facade of their business. The Committee was inquiring as to whether any of the approved applications this year have any plans for accessibility improvements.
- Community Gardens the committee discussed making the community gardens more accessible which includes accessible paths around the community gardens and the beds and also the implementation of wheelchair accessible garden beds.
- Disc Golf an inquiry was made to Disc Golf NL regarding making the course more accessible and it was identified that an accessible path could be constructed to connect some of the holes, the Committee and staff is looking to review options.
- Sidewalk Patios there was discussion about the accessibility of sidewalk patios and the
 accessibility of the corresponding sidewalks and how they are regulated provincially and in the
 City. Sidewalk patios are included in the IMSP that is being drafted and staff are doing further
 review of this item to bring back to the Committee.
- Audible System on Traffic Lights there was an inquiry as to whether the lights that are being
 installed at the Lewin Parkway/Mill Road intersection and the lewin Parkway/Griffin Drive
 intersection as to whether they would have an auditory feature. In addition, there was inquiry
 from the Committee regarding the lights at the West Street/Main Street intersection by Bank of

- Montreal, as to whether they have an auditory system as well and if so, can the volume be increased;
- Accessible Transportation there was discussion regarding the accessible transportation in the
 City and the barriers that residents with accessibility needs face. A letter was presented to the
 Committee from a resident who highlighted their experiences and issues with the lack of
 accessible transportation options in the City.

Legislative Assistant	Approved - 28 Apr 2023
O'L Manager	<u></u>
City Manager	

Request for Decision (RFD)



Subject: FCM-Table Officers Nomination

To: Jessica Smith

Meeting: Committee of the Whole - 01 May 2023

Department: Council

Staff Contact: Gloria Manning, Administrative Assistant to the City Manager

Topic Overview: Councillor Pamela Gill has expressed interest in running for the First Vice-

President- Atlantic Position of the FCM Table Officers (2023-2024).

Attachments: Table Officers Nomination Form 2023-2024 - Deadline May 7, 2023 Survey

BACKGROUND INFORMATION:

As per section 4.01 of the Federation of Canadian Municipalities Bylaw:

The Officers. The officers of the Federation shall be the President, the First Vice-President, the Second Vice-President, the Third Vice-President, the Immediate Past President or, if there is no Immediate Past President who is able and willing to hold that office, a Vice-President at Large in lieu of the Immediate Past President, and a Chief Executive Officer. The Chief Executive Officer shall also hold the offices of Secretary and Treasurer. With the exception of the Chief Executive Officer (including his or her offices of Secretary and Treasurer), only Elected Municipal Officials, are eligible to be the officers of the Federation. If an officer ceases to hold such an office, his or her position as an officer of the Federation shall thereupon automatically be vacated.

And as per section 4.02 Duties of Officers:

(2) The First Vice-President. During the absence or incapacity of the President, the First Vice President shall be vested with all the powers and shall perform all the duties of the President. The First Vice-President shall perform such other duties as are contained in this bylaw and as may from time to time be directed by the President or by the Executive Committee.

The deadline for nominations is May 7, 2023

PROPOSED RESOLUTION:

Be it **RESOLVED** to approve the nomination of Councillor Pamela Gill for the position of First Vice President of FCM Table Officers.

Administrative Assistant to the Ci Manager	ty Approved - 25 Apr 2023
City Manager	

3/30/23, 9:47 AM

Table Officers Nomination Form 2023-2024 - Deadline May 7, 2023 Survey



Table Officers Nomination Form 2023-2024 - Deadline May 7, 2023

TABLE OFFICERS (2022-2023)

PRESIDENT - PRAIRIES AND TERRITORIES Councillor Taneen Rudyk, Town of Vegreville

FIRST VICE-PRESIDENT - QUEBEC Mayor Scott Pearce, Township of Gore

SECOND VICE-PRESIDENT - ATLANTIC Deputy Mayor Geoff Stewart, Municipality of the County of Colchester

THIRD VICE-PRESIDENT - BRITISH COLUMBIA Councillor Rebecca Bligh, City of Vancouver

FCM VICE-PRESIDENT AT LARGE Councillor Rori Nisan, The Regional Municipality of Halton

NOMINATION(S) FOR TABLE OFFICERS 2023-2024

Interested individuals may nominate themselves.

https://www.surveymonkey.com/r/WZ9YC5T

1/3

3/30/23, 9:47 AM	Table Officers Nomination Form 2023-2024 - Deadline May 7, 2023 Survey	
	Please provide a nomination for at least one of the Table Officers positions below (confidential once submitted).	
	In accordance with section 4.05 of the FCM <u>bylaws</u> , Table Officers maybe nominated from the regions as follows:	
	PRESIDENT - QUEBEC	
	FIRST VICE-PRESIDENT - ATLANTIC	
	SECOND VICE-PRESIDENT - BRITISH COLUMBIA	
	THIRD VICE-PRESIDENT - ONTARIO	
	PAST PRESIDENT - PRAIRIES AND TERRITORIES Councillor Taneen Rudyk, Town of Vegreville	
	* NOMINATOR INFORMATION - INDIVIDUAL/MEMBER	
https://www.surveymonke	nv.com/r/M/ZOVCET	2/3

3/30/23, 9:47 AM		Table Officers Nomination Form 2023-2024 - Deadline May 7, 2023 Survey	
N	lame		
F	:CM		
	Municipal Member		
	L		
	Email Address [
	Phone Jumber		
. `			
		ng this box you provide consent for your to be brought forward.	
		Submit	
		Powered by	
		SurveyMonkey* See how easy it is to <u>create a survey</u> .	
		See now easy it is to <u>create a survey</u> .	
		Privacy & Cookie Notice	
https://www.surveymonkey.com/r	r/WZ9YC5T		3/3

Request for Decision (RFD)



Subject: Asphalt Patching 2023-09

To: Erik Neilson

Meeting: Committee of the Whole - 01 May 2023

Department: Engineering

Staff Contact: Melody Roberts,

Topic Overview:

Attachments: Marine Contracting Tender Form Redacted

BACKGROUND INFORMATION:

The City of Corner Brook requested bids for the asphalt patching program. The work generally consists of the patching of approximately 2850 m2 of asphalt paving and all associated work in various locations with the City of Corner Brook.

Tenders closed on April 26, 2023 with one bid received from Marine Contractors Inc. in the amount of \$402,212.50, HST Included. The quantity of patching will be adjusted to meet the budget.

PROPOSED RESOLUTION:

Be it resolved that the City of Corner Brook Council award the Contract to Marine Contractors Inc. for the Asphalt Patching 2023-09 in the amount of \$402,212.50, HST Included.

FINANCIAL IMPACT:

Pre-Tender Estimate \$374,900.00 Included

Budget Code: Gas Tax
Finance Type: Capital

Administrative Assistant to the City Manager	Approved - 28 Apr 2023
City Manager	



GOVERNMENT OF NEWFOUNDLAND AND LABRADOR TENDER FORM UNIT PRICE CONTRACT

Tender for: Asphalt Patching

Contract # 2023-09

To: City Clerk

City of Corner Brook 2nd Floor, City Hall P O Box 1080 5 Park Street

Corner Brook, NL A2H 2W8

Gentlemen,

1. Having carefully examined the site of the proposed work and all conditions affecting such, as well as the Contract Documents including the Specifications, all Drawings listed in the Specifications, all Addenda, and the Instructions to Bidders for this project,

WE, THE UNDERSIGNED, hereby offer to furnish all necessary Labour, materials, superintendence, plant, tools and equipment, and everything else required to perform expeditiously and complete in a satisfactory manner the work for the sum of

Four Hundred and Two Thousand, Two Hundred Twelve Dollars and

Fifty Cents

(\$ 402,212.50) in lawful money of Canada which includes all prime costs, allowances and Government sales or excise taxes , including HST, in force at this date, except as otherwise provided in the tendering documents.

- The Work will be substantially performed within 90 (Ninety) working days from the date of notification of award of contract.
- 3. WE ENCLOSE HEREWITH if required by the Instructions to Bidders
 - (a) A Bid Bond in an acceptable form and correct amount issued by a company licensed to carry on such a business in the Province of Newfoundland and Labrador or

Revision Date: March 2016 -1 Tender Form -

(b) a certified cheque in the correct amount.

In the event of this tender being accepted within the time stated in Section 4 below and our failure to enter into a contract in the form hereinafter mentioned for the amount of our tender the said security may at the option of the Owner be forfeited. The forfeiting of the security does not limit the right of action of the Owner against us for our failure or refusal to enter into a contract.

- 4. IF NOTIFIED IN WRITING BY THE OWNER OF THE ACCEPTANCE OF THIS TENDER WITHIN 60 DAYS OF THE TENDER CLOSING DATE SUBJECT TO SUCH OTHER PERIOD AS MAY BE SPECIFIED IN THE TENDERING DOCUMENTS, WE WILL:--
 - (a) execute the Standard Form of Construction Contract;
 - (b) if specified, furnish the security for the proper completion of the work, the said security, if in the form of bonds, to be issued on an acceptable form;
 - (c) complete substantially all the work included in the contract within the time and under conditions specified.
- 5. WE understand that Performance Bond, Labour and Materials Bond and Insurance as required by the Contract Documents must be provided and in force prior to the commencement of any work and satisfactory proof of such be provided to the Owner.
- 6. WE declare that the rates and prices variously set forth in the Schedule of Quantities and Prices (Appendix A) have been correctly computed for the purposed of this Tender and that they include and cover all contingencies and provisional sums and all duties, taxes, and handling charges and all transportation and all other charges.
- 7. WE confirm that the sums herein tendered include all sales taxes, royalties, custom duties, foreign exchange charges, transportation, travelling costs, all overhead and profit, all co-ordination fees, insurance premiums, and all other charges.
- 8. WE understand and agree to list the names of sub-contractors and suppliers whose bids have been used in the preparation of this tender price in the General Conditions. The list will be subject to the approval of the Owner. "By own forces" will be considered valid and satisfactory only if the tenderer is recognized by the Newfoundland and Labrador Construction Association or by the Heavy Civil Association as being a "bona fide" contractor or supplier of that particular trade or item.

WE agree to authorize the Owner to release the names of subcontractors used in our tender where such information is requested from the Owner.

WE reserve to us the right to substitute other sub-contractors for any trades in the event of any sub-contractor becoming bankrupt after the date hereof. Any such substitution shall be subject to the approval of the Owner and contingent upon satisfactory evidence of bankruptcy.

Revision Date: March 2016 - 2 Tender Form -

9. WE understand and agree that the Owner may order changes to the work in the form of additions or deletions in accordance with the General Conditions, Supplementary General Conditions and the intent of the

Contract Documents.

10. WE hereby acknowledge receipt of the following addenda:

Addendum No. NIL

Addendum No.

11. In order for a Tender to be valid, it must be signed by duly authorized officials as indicated in the Instructions to Bidders.

SIGNATURE OF TENDERER


Firm Name: Marine Contractors Inc

Address: 4 White Lakes Road, Corner Brook, NL

Postal Code: A2H 6G1 E-Mail_info@marinecontractors.ca

Ph # 709 639 2330 Fax # 709 639 2334





Revision Date: March 2016 - 3 Tender Form -

APPENDIX "A" TENDER PRICE TABLE

Schedule of Quantities and Prices

No.	Tender Item Description	Unit	Quantity	Unit Price	Amount	
					<u> </u>	
	SEE APPENDIX "A" SCHEDULE OF QUANTITIES AND PRICES					
SHE	TOTAL TENDED AM	OUNT				
	UB TOTAL TENDER AMOUNT IARMONIZED SALES TAX (HST)					
TOT	TOTAL TENDER AMOUNT (Transfer Total Tender Amount to Section 1 on page 1 of the Tender Form)					

Notes:

- 1. For the purposes of the Public Tender Act and the evaluation of tenders received, the bid shall be the
 - Total Tender Amount.
- Costs associated with the Unit Price work will vary depending upon the quantities authorized by the Engineer/Architect during the course of construction and the final contract amount will be adjusted accordingly, upwards or downwards, based upon the quoted unit rate.

Revision Date: March 2016 - 4 Tender Form -

Appendix "B"

List of Sub-Contractors

The list of sub-contractors and/or manufacturers and/or suppliers that shall be employed on this project for each part of the work identified in the table below must be completed by the bidder. The use of these sub-contractors and/or manufacturers and/or suppliers is subject to the approval of the Owner. If the work identified below is to be done by own forces indicate by filling in "own forces" in the 'Company Name' column. "By own forces" will be acceptable only if approved by the owner in writing prior to tender close. Requests for approval of "By own forces" must be submitted 14 days before tender close.

This appendix was co	ompleted and submitted by:
Name	
Address	
Dated,	, and is an integral part of the Tender Form for Project

And shall be submitted as part of the Form of Tender.

information in this	column to be supplied	information in this column to be supplied				
Work	Category: Sub- contractor or	Company Name	Address			
4	·					

For each category identified in the table above work experience references may be required by the owner.

Revision Date: March 2016 -5 Tender Form -

The Quantities set out in this schedule are estimated quantities only and are not to be taken as final quantities by the contractor. The unit prices bid shall include all labour, plant, materials, overhead, duties, and profit and all other obligation and liabilities under the contract. Do not include taxes in unit or lump sum prices, taxes due to be added on the last page of this schedule as indicated on the bottom. Totals shall be determined by multiplying the quantity by the tendered unit price.

SECTION	DESCRIPTION		Unit	Quantity	ι	Jnit Price		Total
DIVISON 1								
1010	Mobilization & Demobilization (not greater than 5% if on the Island, or 10% if in Labrador, or 15% north of Cartwright, of item a. "sub-total" on last page)		L.S.	Unit	\$	10,000.00	\$	10,000.00
DIVISON 2								
2574	 Reshaping & Patching Asphalt Pavement Patching of Asphalt Pavement Cutting of Asphalt Pavement Manholes - Adjust Only Valve Box - Adjust Only 		m² m Each Each	2850 400 10 10	\$ \$ \$	105.00 20.00 1,750.00 1,500.00	\$ \$ \$	299,250.00 8,000.00 17,500.00 15,000.00
		A.	Sub total				\$	349,750.00
		В.	H.S.T	15% of A			\$	52,462.50
		C.			age 1		\$	402,212.50
F	Revision Date: March 2016	- 6	6			Tender	Form -	

Request for Decision (RFD)



Subject: Land Acknowledgement

To: Rodney Cumby

Meeting: Committee of the Whole - 01 May 2023

Department: Council

Staff Contact: Jessica Smith, Legislative Assistant

Topic Overview: The following is a proposed land acknowledgement for Council's consideration.

BACKGROUND INFORMATION:

At a Regular Meeting of March 13, 2023 a motion was made for Deputy Mayor Chaisson to Chair a Committee with the intentions of examining the development of a land acknowledgement to bring back for council consideration. In consultation with representatives from the Qalipu First Nation Band, a land acknowledgement has been drafted and is now being brought forward for Council's consideration as follows:

"We respectfully acknowledge the City of Corner Brook as the ancestral homeland of different populations of Indigenous people. We also acknowledge with respect, the rich histories and cultures of the Beothuk, Mi'kmaq, Innu and Inuit of the Province of Newfoundland and Labrador"

The land acknowledgement will be read out at each public Council meeting, immediately after calling the meeting to order and by alternating Councillors.

PROPOSED RESOLUTION:

BE IT RESOLVED to approve the land acknowledgement as presented and proceed with the presentation of a land acknowledgement at all public council meetings.

Legal Review: Yes

LEGAL REVIEW:

The City Solicitor did review and provide comments for the Committee to consider.

ALTERNATIVE IMPLICATIONS:

Options:

- 1. Council can approve the land acknowledgement as proposed.
- 2. Council can suggest further review or amendments to the land acknowledgement as proposed.

Administrative Assistant to the City Manager	Approved - 28 Apr 2023
City Manager	

3. Council can provide further direction on how to proceed.